Market Operations Report

Rana Mukerji

SENIOR VICE PRESIDENT - MARKET STRUCTURES, NYISO

Business Issues Committee Meeting

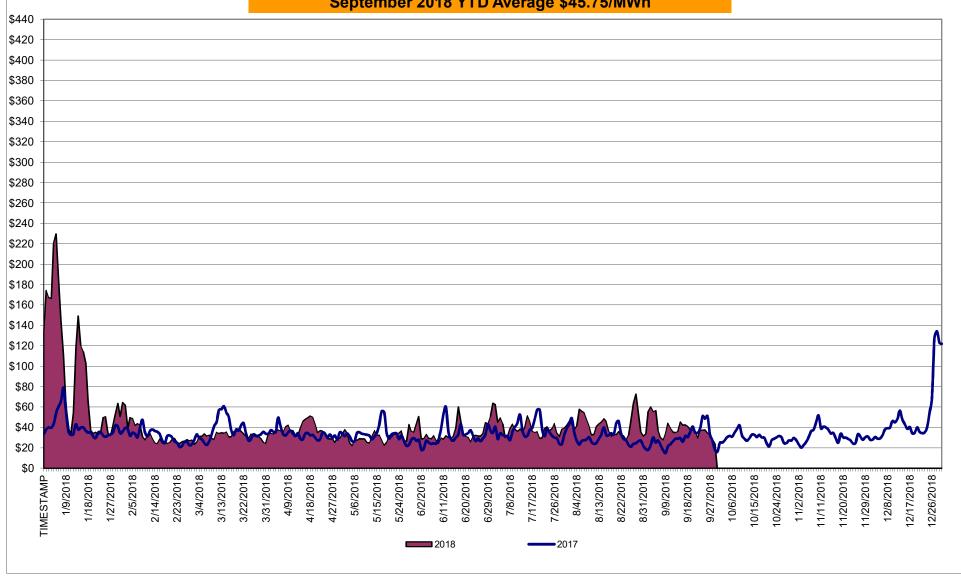
October 10, 2018, Rensselear, NY



Market Performance Highlights September 2018

- LBMP for September is \$38.70/MWh; lower than \$42.56/MWh in August 2018 and higher than \$29.57/MWh in September 2017.
 - Day Ahead Load Weighted LBMPs are lower and Real Time Load Weighted LBMPs are higher compared to August.
 - LBMPs were driven by 4 days in early September 2018 in which the peak load topped 28,000 MWs as opposed to 0 such days in September 2017.
- September 2018 average year-to-date monthly cost of \$45.75/MWh is a 29% increase from \$35.34/MWh in September 2017.
- Average daily sendout is 458 GWh/day in September; lower than 537 GWh/day in August 2018 and higher than 437 GWh/day in September 2017.
- Natural gas prices were lower and distillate prices were higher compared to the previous month.
 - Natural Gas (Transco Z6 NY) was \$2.75/MMBtu, down from \$3.00/MMBtu in August.
 - Natural gas prices are up 21.5% year-over-year.
 - Jet Kerosene Gulf Coast was \$16.21/MMBtu, up from \$15.67/MMBtu in August.
 - Ultra Low Sulfur No.2 Diesel NY Harbor was \$16.08/MMBtu, up from \$15.36/MMBtu in August.
 - Distillate prices are up 23.3% year-over-year.
- Uplift per MWh is lower compared to the previous month.
 - Uplift (not including NYISO cost of operations) is (\$0.11)/MWh; lower than (\$0.02)/MWh in August.
 - Local Reliability Share is \$0.37/MWh, lower than \$0.59/MWh in August.
 - Statewide Share is (\$0.48)/MWh, higher than (\$0.61)/MWh in August.
 - TSA \$ per NYC MWh is \$0.33/MWh.
 - Total uplift costs (Schedule 1 components including NYISO Cost of Operations) are lower than August.

Daily NYISO Average Cost/MWh (Energy & Ancillary Services)* 2017 Annual Average \$36.56/MWh September 2017 YTD Average \$35.39/MWh September 2018 YTD Average \$45.75/MWh

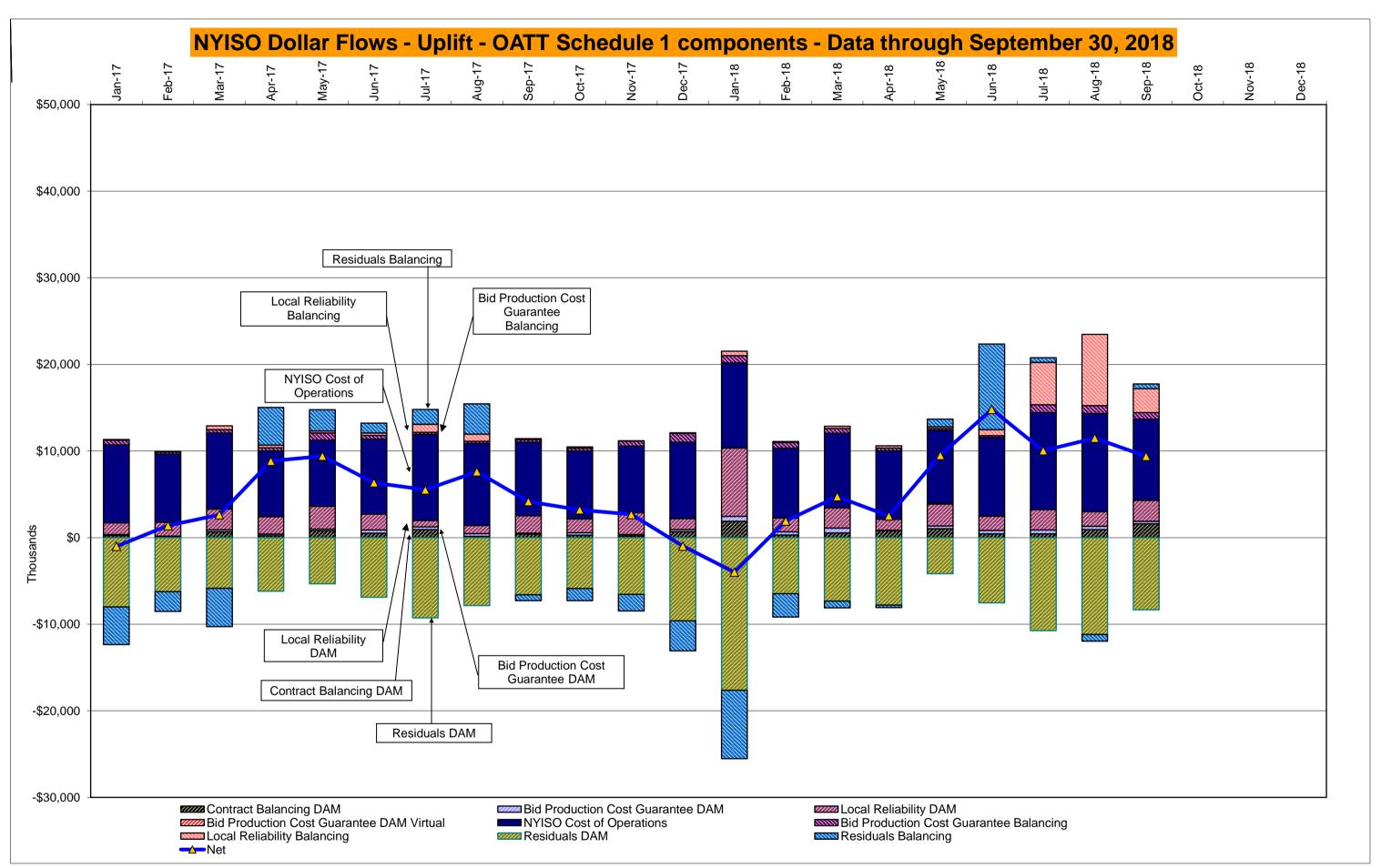


^{*} Excludes ICAP payments.

NYISO Average Cost/MWh (Energy and Ancillary Services) * from the LBMP Customer point of view

2018	<u>January</u>	<u>February</u>	<u>March</u>	<u>April</u>	<u>May</u>	<u>June</u>	<u>July</u>	<u>August</u>	September	<u>October</u>	November	<u>December</u>
LBMP	99.55	33.83	29.91	35.00	28.78	32.53	39.58	42.56	38.70			
NTAC	0.71	0.58	0.88	1.09	0.88	1.00	0.93	0.72	0.40			
Reserve	0.92	0.65	0.64	0.81	0.68	0.57	0.49	0.51	0.52			
Regulation	0.15	0.15	0.16	0.12	0.14	0.16	0.09	0.09	0.09			
NYISO Cost of Operations	0.65	0.65	0.66	0.65	0.66	0.67	0.67	0.66	0.66			
FERC Fee Recovery	80.0	0.10	0.09	0.10	0.09	0.09	0.06	0.06	0.08			
Uplift	(0.92)	(0.50)	(0.31)	(0.45)	0.05	0.30	(0.13)	(0.02)	(0.11)			
Uplift: Local Reliability Share	0.59	0.14	0.19	0.12	0.22	0.18	0.44	0.59	0.37			
Uplift: Statewide Share	(1.52)	(0.64)	(0.51)	(0.57)	(0.17)	0.12	(0.57)	(0.61)	(0.48)			
Voltage Support and Black Start	0.40	0.41	0.42	0.41	0.42	0.42	0.42	0.42	0.42			
Avg Monthly Cost	101.54	35.87	32.45	37.74	31.70	35.73	42.12	45.01	40.76			
Avg YTD Cost	101.54	72.85	60.06	54.82	50.20	47.70	46.64	46.37	45.75			
TSA \$ per NYC MWh	0.00	0.00	0.04	0.00	0.08	0.39	0.21	0.14	0.33			
2017	January	February	March	April	May	June	July	August	September	October	November	December
	January 40.07	February 30.95	<u>March</u> 34.97	<u>April</u> 31.06	<u>May</u> 31.74	<u>June</u> 31.76	<u>July</u> 35.84	August 30.57	September 29.57	October 28.35	November 30.60	December 52.63
2017 LBMP NTAC	40.07		34.97	31.06	31.74		35.84	30.57	29.57	28.35	30.60	<u>December</u> 52.63 0.81
LBMP		30.95		· · · · · · · · · · · · · · · · · · ·		31.76						52.63
LBMP NTAC Reserve	40.07 0.66	30.95 1.11	34.97 0.86	31.06 1.05	31.74 0.79	31.76 0.62	35.84 0.87	30.57 0.59	29.57 0.62	28.35 0.50	30.60 0.75	52.63 0.81
LBMP NTAC	40.07 0.66 0.70	30.95 1.11 0.67	34.97 0.86 0.74	31.06 1.05 0.70	31.74 0.79 0.61	31.76 0.62 0.55	35.84 0.87 0.48	30.57 0.59 0.44	29.57 0.62 0.47	28.35 0.50 0.59	30.60 0.75 0.55	52.63 0.81 0.71
LBMP NTAC Reserve Regulation	40.07 0.66 0.70 0.14	30.95 1.11 0.67 0.12	34.97 0.86 0.74 0.13	31.06 1.05 0.70 0.17	31.74 0.79 0.61 0.16	31.76 0.62 0.55 0.13	35.84 0.87 0.48 0.10	30.57 0.59 0.44 0.10	29.57 0.62 0.47 0.11	28.35 0.50 0.59 0.13	30.60 0.75 0.55 0.20	52.63 0.81 0.71 0.15
LBMP NTAC Reserve Regulation NYISO Cost of Operations	40.07 0.66 0.70 0.14 0.65 0.09	30.95 1.11 0.67 0.12 0.65 0.10	34.97 0.86 0.74 0.13 0.65	31.06 1.05 0.70 0.17 0.65	31.74 0.79 0.61 0.16 0.62	31.76 0.62 0.55 0.13 0.63 0.09	35.84 0.87 0.48 0.10 0.63	30.57 0.59 0.44 0.10 0.63 0.08	29.57 0.62 0.47 0.11 0.63 0.09	28.35 0.50 0.59 0.13 0.62 0.10	30.60 0.75 0.55 0.20 0.61	52.63 0.81 0.71 0.15 0.60 0.08
LBMP NTAC Reserve Regulation NYISO Cost of Operations FERC Fee Recovery	40.07 0.66 0.70 0.14 0.65	30.95 1.11 0.67 0.12 0.65	34.97 0.86 0.74 0.13 0.65 0.10	31.06 1.05 0.70 0.17 0.65 0.12	31.74 0.79 0.61 0.16 0.62 0.10	31.76 0.62 0.55 0.13 0.63	35.84 0.87 0.48 0.10 0.63 0.07	30.57 0.59 0.44 0.10 0.63	29.57 0.62 0.47 0.11 0.63	28.35 0.50 0.59 0.13 0.62	30.60 0.75 0.55 0.20 0.61 0.10	52.63 0.81 0.71 0.15 0.60
LBMP NTAC Reserve Regulation NYISO Cost of Operations FERC Fee Recovery Uplift	40.07 0.66 0.70 0.14 0.65 0.09 (0.73)	30.95 1.11 0.67 0.12 0.65 0.10 (0.54)	34.97 0.86 0.74 0.13 0.65 0.10 (0.46)	31.06 1.05 0.70 0.17 0.65 0.12 0.12	31.74 0.79 0.61 0.16 0.62 0.10 0.10	31.76 0.62 0.55 0.13 0.63 0.09 (0.37)	35.84 0.87 0.48 0.10 0.63 0.07 (0.43)	30.57 0.59 0.44 0.10 0.63 0.08 (0.19)	29.57 0.62 0.47 0.11 0.63 0.09 (0.34)	28.35 0.50 0.59 0.13 0.62 0.10 (0.36)	30.60 0.75 0.55 0.20 0.61 0.10 (0.40)	52.63 0.81 0.71 0.15 0.60 0.08 (0.68)
LBMP NTAC Reserve Regulation NYISO Cost of Operations FERC Fee Recovery Uplift Uplift: Local Reliability Share	40.07 0.66 0.70 0.14 0.65 0.09 (0.73) 0.10	30.95 1.11 0.67 0.12 0.65 0.10 (0.54) 0.13	34.97 0.86 0.74 0.13 0.65 0.10 (0.46) 0.21	31.06 1.05 0.70 0.17 0.65 0.12 0.12 0.20	31.74 0.79 0.61 0.16 0.62 0.10 0.10 0.24	31.76 0.62 0.55 0.13 0.63 0.09 (0.37) 0.15	35.84 0.87 0.48 0.10 0.63 0.07 (0.43) 0.11	30.57 0.59 0.44 0.10 0.63 0.08 (0.19) 0.12	29.57 0.62 0.47 0.11 0.63 0.09 (0.34) 0.16	28.35 0.50 0.59 0.13 0.62 0.10 (0.36) 0.14	30.60 0.75 0.55 0.20 0.61 0.10 (0.40) 0.20	52.63 0.81 0.71 0.15 0.60 0.08 (0.68) 0.09
LBMP NTAC Reserve Regulation NYISO Cost of Operations FERC Fee Recovery Uplift Uplift: Local Reliability Share Uplift: Statewide Share	40.07 0.66 0.70 0.14 0.65 0.09 (0.73) 0.10 (0.83)	30.95 1.11 0.67 0.12 0.65 0.10 (0.54) 0.13 (0.67)	34.97 0.86 0.74 0.13 0.65 0.10 (0.46) 0.21 (0.67)	31.06 1.05 0.70 0.17 0.65 0.12 0.12 0.20 (0.08)	31.74 0.79 0.61 0.16 0.62 0.10 0.10 0.24 (0.13)	31.76 0.62 0.55 0.13 0.63 0.09 (0.37) 0.15 (0.52)	35.84 0.87 0.48 0.10 0.63 0.07 (0.43) 0.11 (0.54)	30.57 0.59 0.44 0.10 0.63 0.08 (0.19) 0.12 (0.31)	29.57 0.62 0.47 0.11 0.63 0.09 (0.34) 0.16 (0.50)	28.35 0.50 0.59 0.13 0.62 0.10 (0.36) 0.14 (0.50)	30.60 0.75 0.55 0.20 0.61 0.10 (0.40) 0.20 (0.60)	52.63 0.81 0.71 0.15 0.60 0.08 (0.68) 0.09 (0.78)
LBMP NTAC Reserve Regulation NYISO Cost of Operations FERC Fee Recovery Uplift Uplift: Local Reliability Share Uplift: Statewide Share Voltage Support and Black Start	40.07 0.66 0.70 0.14 0.65 0.09 (0.73) 0.10 (0.83) 0.37	30.95 1.11 0.67 0.12 0.65 0.10 (0.54) 0.13 (0.67) 0.37	34.97 0.86 0.74 0.13 0.65 0.10 (0.46) 0.21 (0.67) 0.38	31.06 1.05 0.70 0.17 0.65 0.12 0.12 0.20 (0.08) 0.38	31.74 0.79 0.61 0.16 0.62 0.10 0.10 0.24 (0.13) 0.38	31.76 0.62 0.55 0.13 0.63 0.09 (0.37) 0.15 (0.52) 0.38	35.84 0.87 0.48 0.10 0.63 0.07 (0.43) 0.11 (0.54) 0.38	30.57 0.59 0.44 0.10 0.63 0.08 (0.19) 0.12 (0.31) 0.38	29.57 0.62 0.47 0.11 0.63 0.09 (0.34) 0.16 (0.50) 0.38	28.35 0.50 0.59 0.13 0.62 0.10 (0.36) 0.14 (0.50) 0.38	30.60 0.75 0.55 0.20 0.61 0.10 (0.40) 0.20 (0.60) 0.37	52.63 0.81 0.71 0.15 0.60 0.08 (0.68) 0.09 (0.78) 0.37

^{*} Excludes ICAP payments. Market Mitigation and Analysis Prepared: 10/9/2018 10:07 AM



DAM Contract Balancing amounts are for payments made to generating units to make them whole for being dispatched below their Day-Ahead schedule, as a result of out-of-merit dispatches.

DAM Bid Production Cost Guarantees for Virtual Transactions are included in the chart and are shown from the inception of Virtual Transactions. These values are small and cannot be identified on the chart.

DAM residuals consist of both energy and loss revenue collections and payments. By design, there is a net over collection of revenues due to the difference between the marginal losses paid to generation and the average losses charged to loads.

NYISO Markets Transactions

<u>March</u>

<u>February</u>

<u>January</u>

<u>April</u>

<u>May</u>

<u>June</u>

<u>July</u>

August September

October November December

Day Ahead Market MWh	15,153,751	12,643,854	13,521,386	12,158,686	12,721,073	13,983,384	16,839,994	17,195,447	14,432,632			
DAM LSE Internal LBMP Energy Sales	59%	57%	58%	60%	61%	61%	65%	65%	61%			
DAM External TC LBMP Energy Sales	4%	3%	2%	2%	2%	1%	1%	2%	3%			
DAM Bilateral - Internal Bilaterals	29%	31%	32%	30%	29%	30%	26%	25%	28%			
DAM Bilateral - Importl/Non-LBMP Market Bilaterals	5%	5%	5%	5%	5%	5%	4%	4%	5%			
DAM Bilateral - Export/Non-LBMP Market Bilaterals	2%	2%	2%	2%	2%	1%	1%	1%	1%			
DAM Bilateral - Wheel Through Bilaterals	1%	2%	2%	2%	2%	2%	2%	2%	2%			
Balancing Energy Market MWh	-149,619	-299,377	-386,811	-72,862	-29,539	-354,112	-80,438	-44,732	-210,436			
Balancing Energy LSE Internal LBMP Energy Sales	-147%	-101%	-128%	-208%	-458%	-113%	-123%	-75%	-82%			
Balancing Energy External TC LBMP Energy Sales	74%	24%	37%	189%	564%	29%	129%	209%	14%			
Balancing Energy Bilateral - Internal Bilaterals	9%	5%	0%	-11%	29%	5%	18%	23%	7%			
Balancing Energy Bilateral - Importl/Non-LBMP Market Bilaterals	0%	0%	0%	0%	0%	0%	0%	0%	0%			
Balancing Energy Bilateral - Export/Non-LBMP Market Bilaterals	22%	9%	6%	34%	51%	3%	14%	25%	3%			
Balancing Energy Bilateral - Wheel Through Bilaterals	-58%	-36%	-15%	-103%	-287%	-23%	-138%	-281%	-42%			
Transactions Summary												
LBMP	63%	59%	59%	62%	63%	61%	66%	68%	64%			
Internal Bilaterals	30%	32%	33%	30%	29%	31%	27%	25%	28%			
Import Bilaterals	5%	5%	6%	5%	5%	5%	4%	4%	5%			
Export Bilaterals	2%	2%	2%	2%	2%	1%	1%	1%	1%			
Wheels Through	1%	1%	1%	1%	1%	2%	1%	1%	2%			
Market Share of Total Load												
Day Ahead Market	101.0%	102.4%	102.9%	100.6%	100.2%	102.6%	100.5%	100.3%	101.5%			
Balancing Energy +	-1.0%	-2.4%	-2.9%	-0.6%	-0.2%	-2.6%	-0.5%	-0.3%	-1.5%			
Total MWH	15,004,132	12,344,477	13,134,575	12,085,824	12,691,534	13,629,272	16,759,556	17,150,715				
Average Daily Energy Sendout/Month GWh	463	426	413	390	397	445	529	537	458			
<u>2017</u>	<u>January</u>	<u>February</u>	<u>March</u>	<u>April</u>	<u>May</u>	<u>June</u>	<u>July</u>	<u>August</u>	<u>September</u>	October	<u>November</u>	<u>December</u>
2017 Day Ahead Market MWh	<u>January</u> 14,135,019	<u>February</u> 12,565,206	<u>March</u> 13,983,865	<u>April</u> 12,061,475	<u>May</u> 12,966,981	<u>June</u> 14,406,180	<u>July</u> 16,505,801	<u>August</u> 15,948,927	<u>September</u> 14,100,695	October 13,252,368	<u>November</u> 13,042,826	<u>December</u> 14,829,403
	 _					<u> </u>		_	-	·	·	
Day Ahead Market MWh	14,135,019	12,565,206	13,983,865	12,061,475	12,966,981	14,406,180	16,505,801	15,948,927	14,100,695	13,252,368	13,042,826	14,829,403
DAM LSE Internal LBMP Energy Sales	14,135,019 57%	12,565,206 57%	13,983,865 55%	12,061,475 54%	12,966,981 58%	14,406,180 60%	16,505,801 62%	15,948,927 61%	14,100,695 57%	13,252,368 55%	13,042,826 53%	14,829,403 55%
Day Ahead Market MWh DAM LSE Internal LBMP Energy Sales DAM External TC LBMP Energy Sales	14,135,019 57% 2%	12,565,206 57% 2%	13,983,865 55% 1%	12,061,475 54% 1%	12,966,981 58% 1%	14,406,180 60% 1%	16,505,801 62% 1%	15,948,927 61% 1%	14,100,695 57% 1%	13,252,368 55% 2%	13,042,826 53% 3%	14,829,403 55% 5%
Day Ahead Market MWh DAM LSE Internal LBMP Energy Sales DAM External TC LBMP Energy Sales DAM Bilateral - Internal Bilaterals	14,135,019 57% 2% 32%	12,565,206 57% 2% 32%	13,983,865 55% 1% 34%	12,061,475 54% 1% 35%	12,966,981 58% 1% 33%	14,406,180 60% 1% 31%	16,505,801 62% 1% 29%	15,948,927 61% 1% 29%	14,100,695 57% 1% 32%	13,252,368 55% 2% 34%	13,042,826 53% 3% 34%	14,829,403 55% 5% 32%
Day Ahead Market MWh DAM LSE Internal LBMP Energy Sales DAM External TC LBMP Energy Sales DAM Bilateral - Internal Bilaterals DAM Bilateral - Importl/Non-LBMP Market Bilaterals	14,135,019 57% 2% 32% 5%	12,565,206 57% 2% 32% 5%	13,983,865 55% 1% 34% 5%	12,061,475 54% 1% 35% 6%	12,966,981 58% 1% 33% 4%	14,406,180 60% 1% 31% 5%	16,505,801 62% 1% 29% 4%	15,948,927 61% 1% 29% 5%	14,100,695 57% 1% 32% 5%	13,252,368 55% 2% 34% 5%	13,042,826 53% 3% 34% 5%	14,829,403 55% 5% 32% 5%
Day Ahead Market MWh DAM LSE Internal LBMP Energy Sales DAM External TC LBMP Energy Sales DAM Bilateral - Internal Bilaterals DAM Bilateral - Importl/Non-LBMP Market Bilaterals DAM Bilateral - Export/Non-LBMP Market Bilaterals DAM Bilateral - Wheel Through Bilaterals	14,135,019 57% 2% 32% 5% 2% 2%	12,565,206 57% 2% 32% 5% 2% 2%	13,983,865 55% 1% 34% 5% 2% 2%	12,061,475 54% 1% 35% 6% 2% 2%	12,966,981 58% 1% 33% 4% 2% 2%	14,406,180 60% 1% 31% 5% 2% 2%	16,505,801 62% 1% 29% 4% 1% 3%	15,948,927 61% 1% 29% 5% 2% 3%	14,100,695 57% 1% 32% 5% 2% 4%	13,252,368 55% 2% 34% 5% 2% 2%	13,042,826 53% 3% 34% 5% 2% 3%	14,829,403 55% 5% 32% 5% 2% 2%
Day Ahead Market MWh DAM LSE Internal LBMP Energy Sales DAM External TC LBMP Energy Sales DAM Bilateral - Internal Bilaterals DAM Bilateral - Importl/Non-LBMP Market Bilaterals DAM Bilateral - Export/Non-LBMP Market Bilaterals DAM Bilateral - Wheel Through Bilaterals Balancing Energy Market MWh	14,135,019 57% 2% 32% 5% 2% 2% -256,448	12,565,206 57% 2% 32% 5% 2% 2% -407,284	13,983,865 55% 1% 34% 5% 2% 2% -509,053	12,061,475 54% 1% 35% 6% 2% 2% -466,426	12,966,981 58% 1% 33% 4% 2% 2% -666,048	14,406,180 60% 1% 31% 5% 2% 2% -564,312	16,505,801 62% 1% 29% 4% 1% 3%	15,948,927 61% 1% 29% 5% 2% 3% -853,898	14,100,695 57% 1% 32% 5% 2% 4% -633,990	13,252,368 55% 2% 34% 5% 2% 2% -510,721	13,042,826 53% 3% 34% 5% 2% 3% -410,072	14,829,403 55% 5% 32% 5% 2% 2% -254,003
Day Ahead Market MWh DAM LSE Internal LBMP Energy Sales DAM External TC LBMP Energy Sales DAM Bilateral - Internal Bilaterals DAM Bilateral - Importl/Non-LBMP Market Bilaterals DAM Bilateral - Export/Non-LBMP Market Bilaterals DAM Bilateral - Wheel Through Bilaterals Balancing Energy Market MWh Balancing Energy LSE Internal LBMP Energy Sales	14,135,019 57% 2% 32% 5% 2% 2% -256,448 -157%	12,565,206 57% 2% 32% 5% 2% 2% -407,284 -132%	13,983,865 55% 1% 34% 5% 2% 2% -509,053 -148%	12,061,475 54% 1% 35% 6% 2% 2% -466,426 -115%	12,966,981 58% 1% 33% 4% 2% 2% -666,048 -120%	14,406,180 60% 1% 31% 5% 2% 2% -564,312 -114%	16,505,801 62% 1% 29% 4% 1% 3% -747,473 -100%	15,948,927 61% 1% 29% 5% 2% 3% -853,898 -87%	14,100,695 57% 1% 32% 5% 2% 4% -633,990 -76%	13,252,368 55% 2% 34% 5% 2% 2% -510,721 -102%	13,042,826 53% 3% 34% 5% 2% 3% -410,072 -108%	14,829,403 55% 5% 32% 5% 2% 2% -254,003 -99%
Day Ahead Market MWh DAM LSE Internal LBMP Energy Sales DAM External TC LBMP Energy Sales DAM Bilateral - Internal Bilaterals DAM Bilateral - Importl/Non-LBMP Market Bilaterals DAM Bilateral - Export/Non-LBMP Market Bilaterals DAM Bilateral - Wheel Through Bilaterals Balancing Energy Market MWh Balancing Energy LSE Internal LBMP Energy Sales Balancing Energy External TC LBMP Energy Sales	14,135,019 57% 2% 32% 5% 2% 2% -256,448 -157% 64%	12,565,206 57% 2% 32% 5% 2% 2% -407,284 -132% 39%	13,983,865 55% 1% 34% 5% 2% 2% -509,053 -148% 44%	12,061,475 54% 1% 35% 6% 2% 2% -466,426 -115% 22%	12,966,981 58% 1% 33% 4% 2% 2% -666,048 -120% 28%	14,406,180 60% 1% 31% 5% 2% 2% -564,312 -114% 23%	16,505,801 62% 1% 29% 4% 1% 3% -747,473 -100% 18%	15,948,927 61% 1% 29% 5% 2% 3% -853,898 -87% 13%	14,100,695 57% 1% 32% 5% 2% 4% -633,990 -76% 12%	13,252,368 55% 2% 34% 5% 2% 2% -510,721 -102% 26%	13,042,826 53% 3% 34% 5% 2% 3% -410,072 -108% 45%	14,829,403 55% 5% 32% 5% 2% 2% -254,003 -99% 25%
Day Ahead Market MWh DAM LSE Internal LBMP Energy Sales DAM External TC LBMP Energy Sales DAM Bilateral - Internal Bilaterals DAM Bilateral - Importl/Non-LBMP Market Bilaterals DAM Bilateral - Export/Non-LBMP Market Bilaterals DAM Bilateral - Wheel Through Bilaterals Balancing Energy Market MWh Balancing Energy LSE Internal LBMP Energy Sales Balancing Energy External TC LBMP Energy Sales Balancing Energy Bilateral - Internal Bilaterals	14,135,019 57% 2% 32% 5% 2% 2% -256,448 -157% 64% 15%	12,565,206 57% 2% 32% 5% 2% 2% -407,284 -132% 39% 8%	13,983,865 55% 1% 34% 5% 2% 2% -509,053 -148% 44% 12%	12,061,475 54% 1% 35% 6% 2% 2% -466,426 -115% 22% 5%	12,966,981 58% 1% 33% 4% 2% 2% -666,048 -120% 28% 1%	14,406,180 60% 1% 31% 5% 2% 2% -564,312 -114% 23% 4%	16,505,801 62% 1% 29% 4% 1% 3% -747,473 -100% 18% 3%	15,948,927 61% 1% 29% 5% 2% 3% -853,898 -87% 13% 2%	14,100,695 57% 1% 32% 5% 2% 4% -633,990 -76% 12% 3%	13,252,368 55% 2% 34% 5% 2% 2% -510,721 -102% 26% 5%	13,042,826 53% 3% 34% 5% 2% 3% -410,072 -108% 45% 5%	14,829,403 55% 5% 32% 5% 2% 2% -254,003 -99% 25% -1%
Day Ahead Market MWh DAM LSE Internal LBMP Energy Sales DAM External TC LBMP Energy Sales DAM Bilateral - Internal Bilaterals DAM Bilateral - Importl/Non-LBMP Market Bilaterals DAM Bilateral - Export/Non-LBMP Market Bilaterals DAM Bilateral - Wheel Through Bilaterals Balancing Energy Market MWh Balancing Energy LSE Internal LBMP Energy Sales Balancing Energy External TC LBMP Energy Sales Balancing Energy Bilateral - Internal Bilaterals Balancing Energy Bilateral - Importl/Non-LBMP Market Bilaterals	14,135,019 57% 2% 32% 5% 2% 2% -256,448 -157% 64% 15% 0%	12,565,206 57% 2% 32% 5% 2% 2% -407,284 -132% 39% 8% 4%	13,983,865 55% 1% 34% 5% 2% 2% -509,053 -148% 44% 12% 0%	12,061,475 54% 1% 35% 6% 2% 2% -466,426 -115% 22% 5% 0%	12,966,981 58% 1% 33% 4% 2% 2% -666,048 -120% 28% 1% 0%	14,406,180 60% 1% 31% 5% 2% 2% -564,312 -114% 23% 4% 0%	16,505,801 62% 1% 29% 4% 1% 3% -747,473 -100% 18% 3% 0%	15,948,927 61% 1% 29% 5% 2% 3% -853,898 -87% 13% 2% 0%	14,100,695 57% 1% 32% 5% 2% 4% -633,990 -76% 12% 3% 0%	13,252,368 55% 2% 34% 5% 2% 2% -510,721 -102% 26% 5% 0%	13,042,826 53% 3% 34% 5% 2% 3% -410,072 -108% 45% 5% 0%	14,829,403 55% 5% 32% 5% 2% 2% -254,003 -99% 25% -1% 0%
Day Ahead Market MWh DAM LSE Internal LBMP Energy Sales DAM External TC LBMP Energy Sales DAM Bilateral - Internal Bilaterals DAM Bilateral - Importl/Non-LBMP Market Bilaterals DAM Bilateral - Export/Non-LBMP Market Bilaterals DAM Bilateral - Wheel Through Bilaterals DAM Bilateral - Wheel Through Bilaterals Balancing Energy Market MWh Balancing Energy LSE Internal LBMP Energy Sales Balancing Energy External TC LBMP Energy Sales Balancing Energy Bilateral - Internal Bilaterals Balancing Energy Bilateral - Importl/Non-LBMP Market Bilaterals Balancing Energy Bilateral - Export/Non-LBMP Market Bilaterals	14,135,019 57% 2% 32% 5% 2% 2% -256,448 -157% 64% 15% 0% 10%	12,565,206 57% 2% 32% 5% 2% 2% -407,284 -132% 39% 8% 4% 7%	13,983,865 55% 1% 34% 5% 2% 2% -509,053 -148% 44% 12% 0% 5%	12,061,475 54% 1% 35% 6% 2% 2% -466,426 -115% 22% 5% 0% 4%	12,966,981 58% 1% 33% 4% 2% 2% -666,048 -120% 28% 1% 0% 3%	14,406,180 60% 1% 31% 5% 2% 2% -564,312 -114% 23% 4% 0% 3%	16,505,801 62% 1% 29% 4% 1% 3% -747,473 -100% 18% 3% 0% 1%	15,948,927 61% 1% 29% 5% 2% 3% -853,898 -87% 13% 2% 0% 1%	14,100,695 57% 1% 32% 5% 2% 4% -633,990 -76% 12% 3% 0% 1%	13,252,368 55% 2% 34% 5% 2% 2% -510,721 -102% 26% 5% 0% 4%	13,042,826 53% 3% 34% 5% 2% 3% -410,072 -108% 45% 5% 0% 7%	14,829,403 55% 5% 32% 5% 2% 2% -254,003 -99% 25% -1% 0% 9%
Day Ahead Market MWh DAM LSE Internal LBMP Energy Sales DAM External TC LBMP Energy Sales DAM Bilateral - Internal Bilaterals DAM Bilateral - Importl/Non-LBMP Market Bilaterals DAM Bilateral - Export/Non-LBMP Market Bilaterals DAM Bilateral - Wheel Through Bilaterals Balancing Energy Market MWh Balancing Energy LSE Internal LBMP Energy Sales Balancing Energy External TC LBMP Energy Sales Balancing Energy Bilateral - Internal Bilaterals Balancing Energy Bilateral - Export/Non-LBMP Market Bilaterals Balancing Energy Bilateral - Export/Non-LBMP Market Bilaterals Balancing Energy Bilateral - Wheel Through Bilaterals	14,135,019 57% 2% 32% 5% 2% 2% -256,448 -157% 64% 15% 0%	12,565,206 57% 2% 32% 5% 2% 2% -407,284 -132% 39% 8% 4%	13,983,865 55% 1% 34% 5% 2% 2% -509,053 -148% 44% 12% 0%	12,061,475 54% 1% 35% 6% 2% 2% -466,426 -115% 22% 5% 0%	12,966,981 58% 1% 33% 4% 2% 2% -666,048 -120% 28% 1% 0%	14,406,180 60% 1% 31% 5% 2% 2% -564,312 -114% 23% 4% 0%	16,505,801 62% 1% 29% 4% 1% 3% -747,473 -100% 18% 3% 0%	15,948,927 61% 1% 29% 5% 2% 3% -853,898 -87% 13% 2% 0%	14,100,695 57% 1% 32% 5% 2% 4% -633,990 -76% 12% 3% 0%	13,252,368 55% 2% 34% 5% 2% 2% -510,721 -102% 26% 5% 0%	13,042,826 53% 3% 34% 5% 2% 3% -410,072 -108% 45% 5% 0%	14,829,403 55% 5% 32% 5% 2% 2% -254,003 -99% 25% -1% 0%
Day Ahead Market MWh DAM LSE Internal LBMP Energy Sales DAM External TC LBMP Energy Sales DAM Bilateral - Internal Bilaterals DAM Bilateral - Importl/Non-LBMP Market Bilaterals DAM Bilateral - Export/Non-LBMP Market Bilaterals DAM Bilateral - Wheel Through Bilaterals Balancing Energy Market MWh Balancing Energy LSE Internal LBMP Energy Sales Balancing Energy External TC LBMP Energy Sales Balancing Energy Bilateral - Internal Bilaterals Balancing Energy Bilateral - Importl/Non-LBMP Market Bilaterals Balancing Energy Bilateral - Export/Non-LBMP Market Bilaterals Balancing Energy Bilateral - Wheel Through Bilaterals Transactions Summary	14,135,019 57% 2% 32% 5% 2% 2% -256,448 -157% 64% 15% 0% 10% -32%	12,565,206 57% 2% 32% 5% 2% 2% -407,284 -132% 39% 8% 4% 7% -26%	13,983,865 55% 1% 34% 5% 2% 2% -509,053 -148% 44% 12% 0% 5% -13%	12,061,475 54% 1% 35% 6% 2% 2% -466,426 -115% 22% 5% 0% 4% -15%	12,966,981 58% 1% 33% 4% 2% 2% -666,048 -120% 28% 1% 0% 3% -12%	14,406,180 60% 1% 31% 5% 2% 2% -564,312 -114% 23% 4% 0% 3% -16%	16,505,801 62% 1% 29% 4% 1% 3% -747,473 -100% 18% 3% 0% 1% -22%	15,948,927 61% 1% 29% 5% 2% 3% -853,898 -87% 13% 2% 0% 1% -29%	14,100,695 57% 1% 32% 5% 2% 4% -633,990 -76% 12% 3% 0% 1% -40%	13,252,368 55% 2% 34% 5% 2% 2% -510,721 -102% 26% 5% 0% 4% -33%	13,042,826 53% 3% 34% 5% 2% 3% -410,072 -108% 45% 5% 0% 7% -49%	14,829,403 55% 5% 32% 5% 2% 2% -254,003 -99% 25% -1% 0% 9% -34%
Day Ahead Market MWh DAM LSE Internal LBMP Energy Sales DAM External TC LBMP Energy Sales DAM Bilateral - Internal Bilaterals DAM Bilateral - Importl/Non-LBMP Market Bilaterals DAM Bilateral - Export/Non-LBMP Market Bilaterals DAM Bilateral - Wheel Through Bilaterals Balancing Energy Market MWh Balancing Energy LSE Internal LBMP Energy Sales Balancing Energy External TC LBMP Energy Sales Balancing Energy Bilateral - Internal Bilaterals Balancing Energy Bilateral - Export/Non-LBMP Market Bilaterals Balancing Energy Bilateral - Export/Non-LBMP Market Bilaterals Balancing Energy Bilateral - Wheel Through Bilaterals Transactions Summary LBMP	14,135,019 57% 2% 32% 5% 2% 2% -256,448 -157% 64% 15% 0% 10% -32%	12,565,206 57% 2% 32% 5% 2% 2% -407,284 -132% 39% 8% 4% 7% -26%	13,983,865 55% 1% 34% 5% 2% 2% -509,053 -148% 44% 12% 0% 5% -13%	12,061,475 54% 1% 35% 6% 2% 2% -466,426 -115% 22% 5% 0% 4% -15%	12,966,981 58% 1% 33% 4% 2% 2% -666,048 -120% 28% 1% 0% 3% -12% 58%	14,406,180 60% 1% 31% 5% 2% 2% -564,312 -114% 23% 4% 0% 3% -16%	16,505,801 62% 1% 29% 4% 1% 3% -747,473 -100% 18% 3% 0% 1% -22%	15,948,927 61% 1% 29% 5% 2% 3% -853,898 -87% 13% 2% 0% 1% -29%	14,100,695 57% 1% 32% 5% 2% 4% -633,990 -76% 12% 3% 0% 1% -40%	13,252,368 55% 2% 34% 5% 2% 2% -510,721 -102% 26% 5% 0% 4% -33%	13,042,826 53% 3% 34% 5% 2% 3% -410,072 -108% 45% 5% 0% 7% -49%	14,829,403 55% 5% 32% 5% 2% 2% -254,003 -99% 25% -1% 0% 9% -34%
Day Ahead Market MWh DAM LSE Internal LBMP Energy Sales DAM External TC LBMP Energy Sales DAM Bilateral - Internal Bilaterals DAM Bilateral - Importl/Non-LBMP Market Bilaterals DAM Bilateral - Export/Non-LBMP Market Bilaterals DAM Bilateral - Wheel Through Bilaterals Balancing Energy Market MWh Balancing Energy LSE Internal LBMP Energy Sales Balancing Energy External TC LBMP Energy Sales Balancing Energy Bilateral - Internal Bilaterals Balancing Energy Bilateral - Importl/Non-LBMP Market Bilaterals Balancing Energy Bilateral - Export/Non-LBMP Market Bilaterals Balancing Energy Bilateral - Wheel Through Bilaterals Transactions Summary LBMP Internal Bilaterals	14,135,019 57% 2% 32% 5% 2% 2% -256,448 -157% 64% 15% 0% 10% -32% 58% 33%	12,565,206 57% 2% 32% 5% 2% 2% -407,284 -132% 39% 8% 4% 7% -26% 57% 34%	13,983,865 55% 1% 34% 5% 2% 2% -509,053 -148% 44% 12% 0% 5% -13% 55% 36%	12,061,475 54% 1% 35% 6% 2% 2% -466,426 -115% 22% 5% 0% 4% -15%	12,966,981 58% 1% 33% 4% 2% 2% -666,048 -120% 28% 1% 0% 3% -12% 58% 34%	14,406,180 60% 1% 31% 5% 2% 2% -564,312 -114% 23% 4% 0% 3% -16%	16,505,801 62% 1% 29% 4% 1% 3% -747,473 -100% 18% 3% 0% 1% -22%	15,948,927 61% 1% 29% 5% 2% 3% -853,898 -87% 13% 2% 0% 1% -29%	14,100,695 57% 1% 32% 5% 2% 4% -633,990 -76% 12% 3% 0% 1% -40% 58% 33%	13,252,368 55% 2% 34% 5% 2% 2% -510,721 -102% 26% 5% 0% 4% -33% 56% 36%	13,042,826 53% 3% 34% 5% 2% 3% -410,072 -108% 45% 5% 0% 7% -49%	14,829,403 55% 5% 32% 5% 2% 2% -254,003 -99% 25% -1% 0% 9% -34% 60% 32%
Day Ahead Market MWh DAM LSE Internal LBMP Energy Sales DAM External TC LBMP Energy Sales DAM Bilateral - Internal Bilaterals DAM Bilateral - Importl/Non-LBMP Market Bilaterals DAM Bilateral - Export/Non-LBMP Market Bilaterals DAM Bilateral - Wheel Through Bilaterals Balancing Energy Market MWh Balancing Energy LSE Internal LBMP Energy Sales Balancing Energy External TC LBMP Energy Sales Balancing Energy Bilateral - Internal Bilaterals Balancing Energy Bilateral - Export/Non-LBMP Market Bilaterals Balancing Energy Bilateral - Export/Non-LBMP Market Bilaterals Balancing Energy Bilateral - Wheel Through Bilaterals Transactions Summary LBMP Internal Bilaterals Import Bilaterals	14,135,019 57% 2% 32% 5% 2% 2% -256,448 -157% 64% 15% 0% 10% -32% 58% 33% 5%	12,565,206 57% 2% 32% 5% 2% 2% -407,284 -132% 39% 8% 4% 7% -26% 57% 34% 5%	13,983,865 55% 1% 34% 5% 2% 2% -509,053 -148% 44% 12% 0% 5% -13% 55% 36% 5%	12,061,475 54% 1% 35% 6% 2% 2% -466,426 -115% 22% 5% 0% 4% -15% 54% 37% 6%	12,966,981 58% 1% 33% 4% 2% 2% -666,048 -120% 28% 1% 0% 3% -12% 58% 34% 4%	14,406,180 60% 1% 31% 5% 2% 2% -564,312 -114% 23% 4% 0% 3% -16% 60% 32% 5%	16,505,801 62% 1% 29% 4% 1% 3% -747,473 -100% 18% 3% 0% 1% -22% 62% 30% 5%	15,948,927 61% 1% 29% 5% 2% 3% -853,898 -87% 13% 2% 0% 1% -29%	14,100,695 57% 1% 32% 5% 2% 4% -633,990 -76% 12% 3% 0% 1% -40% 58% 33% 5%	13,252,368 55% 2% 34% 5% 2% 2% -510,721 -102% 26% 5% 0% 4% -33% 56% 36% 5%	13,042,826 53% 3% 34% 5% 2% 3% -410,072 -108% 45% 5% 0% 7% -49% 56% 36% 5%	14,829,403 55% 5% 32% 5% 2% -254,003 -99% 25% -1% 0% 9% -34% 60% 32% 5%
Day Ahead Market MWh DAM LSE Internal LBMP Energy Sales DAM External TC LBMP Energy Sales DAM Bilateral - Internal Bilaterals DAM Bilateral - Importl/Non-LBMP Market Bilaterals DAM Bilateral - Export/Non-LBMP Market Bilaterals DAM Bilateral - Wheel Through Bilaterals DAM Bilateral - Wheel Through Bilaterals Balancing Energy Market MWh Balancing Energy LSE Internal LBMP Energy Sales Balancing Energy External TC LBMP Energy Sales Balancing Energy Bilateral - Internal Bilaterals Balancing Energy Bilateral - Importl/Non-LBMP Market Bilaterals Balancing Energy Bilateral - Export/Non-LBMP Market Bilaterals Balancing Energy Bilateral - Wheel Through Bilaterals Transactions Summary LBMP Internal Bilaterals Import Bilaterals Export Bilaterals	14,135,019 57% 2% 32% 5% 2% 2% -256,448 -157% 64% 15% 0% 10% -32% 58% 33% 5% 2%	12,565,206 57% 2% 32% 5% 2% 2% -407,284 -132% 39% 8% 4% 7% -26% 57% 34% 5% 2%	13,983,865 55% 1% 34% 5% 2% 2% -509,053 -148% 44% 12% 0% 5% -13% 55% 36% 5% 2%	12,061,475 54% 1% 35% 6% 2% 2% -466,426 -115% 22% 5% 0% 4% -15% 54% 37% 6% 2%	12,966,981 58% 1% 33% 4% 2% 2% -666,048 -120% 28% 1% 0% 3% -12% 58% 34% 4% 2%	14,406,180 60% 1% 31% 5% 2% 2% -564,312 -114% 23% 4% 0% 3% -16% 60% 32% 5% 2%	16,505,801 62% 1% 29% 4% 1% 3% -747,473 -100% 18% 3% 0% 1% -22% 62% 30% 5% 2%	15,948,927 61% 1% 29% 5% 2% 3% -853,898 -87% 13% 2% 0% 1% -29% 61% 31% 5% 2%	14,100,695 57% 1% 32% 5% 2% 4% -633,990 -76% 12% 3% 0% 1% -40% 58% 33% 5% 2%	13,252,368 55% 2% 34% 5% 2% 2% 2% -510,721 -102% 26% 5% 0% 4% -33% 56% 36% 5% 2%	13,042,826 53% 3% 34% 5% 2% 3% -410,072 -108% 45% 5% 0% 7% -49% 56% 36% 5% 2%	14,829,403 55% 5% 32% 5% 2% -254,003 -99% 25% -1% 0% 9% -34% 60% 32% 5% 2%
Day Ahead Market MWh DAM LSE Internal LBMP Energy Sales DAM External TC LBMP Energy Sales DAM Bilateral - Internal Bilaterals DAM Bilateral - Importl/Non-LBMP Market Bilaterals DAM Bilateral - Export/Non-LBMP Market Bilaterals DAM Bilateral - Wheel Through Bilaterals Balancing Energy Market MWh Balancing Energy LSE Internal LBMP Energy Sales Balancing Energy External TC LBMP Energy Sales Balancing Energy Bilateral - Internal Bilaterals Balancing Energy Bilateral - Importl/Non-LBMP Market Bilaterals Balancing Energy Bilateral - Export/Non-LBMP Market Bilaterals Balancing Energy Bilateral - Wheel Through Bilaterals Transactions Summary LBMP Internal Bilaterals Import Bilaterals Export Bilaterals Wheels Through	14,135,019 57% 2% 32% 5% 2% 2% -256,448 -157% 64% 15% 0% 10% -32% 58% 33% 5%	12,565,206 57% 2% 32% 5% 2% 2% -407,284 -132% 39% 8% 4% 7% -26% 57% 34% 5%	13,983,865 55% 1% 34% 5% 2% 2% -509,053 -148% 44% 12% 0% 5% -13% 55% 36% 5%	12,061,475 54% 1% 35% 6% 2% 2% -466,426 -115% 22% 5% 0% 4% -15% 54% 37% 6%	12,966,981 58% 1% 33% 4% 2% 2% -666,048 -120% 28% 1% 0% 3% -12% 58% 34% 4%	14,406,180 60% 1% 31% 5% 2% 2% -564,312 -114% 23% 4% 0% 3% -16% 60% 32% 5%	16,505,801 62% 1% 29% 4% 1% 3% -747,473 -100% 18% 3% 0% 1% -22% 62% 30% 5%	15,948,927 61% 1% 29% 5% 2% 3% -853,898 -87% 13% 2% 0% 1% -29%	14,100,695 57% 1% 32% 5% 2% 4% -633,990 -76% 12% 3% 0% 1% -40% 58% 33% 5%	13,252,368 55% 2% 34% 5% 2% 2% -510,721 -102% 26% 5% 0% 4% -33% 56% 36% 5%	13,042,826 53% 3% 34% 5% 2% 3% -410,072 -108% 45% 5% 0% 7% -49% 56% 36% 5%	14,829,403 55% 5% 32% 5% 2% 2% -254,003 -99% 25% -1% 0% 9% -34% 60% 32% 5%
Day Ahead Market MWh DAM LSE Internal LBMP Energy Sales DAM External TC LBMP Energy Sales DAM Bilateral - Internal Bilaterals DAM Bilateral - Importl/Non-LBMP Market Bilaterals DAM Bilateral - Export/Non-LBMP Market Bilaterals DAM Bilateral - Wheel Through Bilaterals DAM Bilateral - Wheel Through Bilaterals Balancing Energy Market MWh Balancing Energy LSE Internal LBMP Energy Sales Balancing Energy External TC LBMP Energy Sales Balancing Energy Bilateral - Internal Bilaterals Balancing Energy Bilateral - Export/Non-LBMP Market Bilaterals Balancing Energy Bilateral - Export/Non-LBMP Market Bilaterals Balancing Energy Bilateral - Wheel Through Bilaterals Transactions Summary LBMP Internal Bilaterals Import Bilaterals Export Bilaterals Wheels Through Market Share of Total Load	14,135,019 57% 2% 32% 5% 2% 2% -256,448 -157% 64% 15% 0% 10% -32% 58% 33% 5% 2% 2%	12,565,206 57% 2% 32% 5% 2% 2% -407,284 -132% 39% 8% 4% 7% -26% 57% 34% 5% 2% 2%	13,983,865 55% 1% 34% 5% 2% 2% -509,053 -148% 44% 12% 0% 5% -13% 55% 36% 5% 2% 2% 2%	12,061,475 54% 1% 35% 6% 2% 2% -466,426 -115% 22% 5% 0% 4% -15% 54% 37% 6% 2% 2% 2%	12,966,981 58% 1% 33% 4% 2% 2% -666,048 -120% 28% 1% 0% 3% -12% 58% 34% 4% 2% 2% 2%	14,406,180 60% 1% 31% 5% 2% 2% -564,312 -114% 23% 4% 0% 3% -16% 60% 32% 5% 2% 1%	16,505,801 62% 1% 29% 4% 1% 3% -747,473 -100% 18% 3% 0% 1% -22% 62% 30% 5% 2% 2%	15,948,927 61% 1% 29% 5% 2% 3% -853,898 -87% 13% 2% 0% 1% -29% 61% 31% 5% 2% 2% 2%	14,100,695 57% 1% 32% 5% 2% 4% -633,990 -76% 12% 3% 0% 1% -40% 58% 33% 5% 2% 2% 2%	13,252,368 55% 2% 34% 5% 2% 2% -510,721 -102% 26% 5% 0% 4% -33% 56% 36% 5% 2% 1%	13,042,826 53% 3% 34% 5% 2% 3% -410,072 -108% 45% 5% 0% 7% -49% 56% 36% 5% 2% 1%	14,829,403 55% 5% 32% 5% 2% -254,003 -99% 25% -1% 0% 9% -34% 60% 32% 5% 2% 1%
Day Ahead Market MWh DAM LSE Internal LBMP Energy Sales DAM External TC LBMP Energy Sales DAM Bilateral - Internal Bilaterals DAM Bilateral - Export/Non-LBMP Market Bilaterals DAM Bilateral - Export/Non-LBMP Market Bilaterals DAM Bilateral - Wheel Through Bilaterals Balancing Energy Market MWh Balancing Energy LSE Internal LBMP Energy Sales Balancing Energy External TC LBMP Energy Sales Balancing Energy Bilateral - Internal Bilaterals Balancing Energy Bilateral - Importl/Non-LBMP Market Bilaterals Balancing Energy Bilateral - Export/Non-LBMP Market Bilaterals Balancing Energy Bilateral - Wheel Through Bilaterals Transactions Summary LBMP Internal Bilaterals Import Bilaterals Export Bilaterals Export Bilaterals Mheels Through Market Share of Total Load Day Ahead Market	14,135,019 57% 2% 32% 5% 2% 2% -256,448 -157% 64% 15% 0% 10% -32% 58% 33% 5% 2% 2% 2%	12,565,206 57% 2% 32% 5% 2% 2% -407,284 -132% 39% 8% 4% 7% -26% 57% 34% 5% 2% 2% 2%	13,983,865 55% 1% 34% 5% 2% 2% -509,053 -148% 44% 12% 0% 5% -13% 55% 36% 5% 2% 2% 2%	12,061,475 54% 1% 35% 6% 2% 2% -466,426 -115% 22% 5% 0% 4% -15% 54% 37% 6% 2% 2% 104.0%	12,966,981 58% 1% 33% 4% 2% 2% -666,048 -120% 28% 1% 0% 3% -12% 58% 34% 4% 2% 2% 2%	14,406,180 60% 1% 31% 5% 2% 2% -564,312 -114% 23% 4% 0% 33% -16% 60% 32% 5% 2% 1%	16,505,801 62% 1% 29% 4% 1% 3% -747,473 -100% 18% 3% 0% 1% -22% 62% 30% 5% 2% 2%	15,948,927 61% 1% 29% 5% 2% 3% -853,898 -87% 13% 2% 0% 1% -29% 61% 31% 5% 2% 2% 2%	14,100,695 57% 1% 32% 5% 2% 4% -633,990 -76% 12% 3% 0% 1% -40% 58% 33% 5% 2% 2% 2%	13,252,368 55% 2% 34% 5% 2% 2% -510,721 -102% 26% 5% 0% 4% -33% 56% 36% 5% 2% 1%	13,042,826 53% 3% 34% 5% 2% 3% -410,072 -108% 45% 5% 0% 7% -49% 56% 36% 5% 2% 1%	14,829,403 55% 5% 32% 5% 2% 2% -254,003 -99% 25% -1% 0% 9% -34% 60% 32% 5% 2% 1%
Day Ahead Market MWh DAM LSE Internal LBMP Energy Sales DAM External TC LBMP Energy Sales DAM Bilateral - Internal Bilaterals DAM Bilateral - Export/Non-LBMP Market Bilaterals DAM Bilateral - Export/Non-LBMP Market Bilaterals DAM Bilateral - Wheel Through Bilaterals Balancing Energy Market MWh Balancing Energy LSE Internal LBMP Energy Sales Balancing Energy External TC LBMP Energy Sales Balancing Energy Bilateral - Internal Bilaterals Balancing Energy Bilateral - Importl/Non-LBMP Market Bilaterals Balancing Energy Bilateral - Export/Non-LBMP Market Bilaterals Balancing Energy Bilateral - Wheel Through Bilaterals Transactions Summary LBMP Internal Bilaterals Import Bilaterals Export Bilaterals Export Bilaterals Wheels Through Market Share of Total Load Day Ahead Market Balancing Energy +	14,135,019 57% 2% 32% 5% 2% 2% -256,448 -157% 64% 15% 0% 10% -32% 58% 33% 5% 2% 2% 2%	12,565,206 57% 2% 32% 5% 2% 2% -407,284 -132% 39% 8% 4% 7% -26% 57% 34% 5% 2% 2% 2% 2%	13,983,865 55% 1% 34% 5% 2% 2% -509,053 -148% 44% 12% 0% 5% -13% 55% 36% 5% 2% 2% 2% 2%	12,061,475 54% 1% 35% 6% 2% 2% -466,426 -115% 22% 5% 0% 4% -15% 54% 37% 6% 2% 2% 104.0% -4.0%	12,966,981 58% 1% 33% 4% 2% 2% -666,048 -120% 28% 1% 0% 3% -12% 58% 34% 4% 2% 2% 2% 2%	14,406,180 60% 1% 31% 5% 2% 2% -564,312 -114% 23% 4% 0% 3% -16% 60% 32% 5% 2% 1% 104.1% -4.1%	16,505,801 62% 1% 29% 4% 1% 3% -747,473 -100% 18% 3% 0% 1% -22% 62% 30% 5% 2% 2% 2%	15,948,927 61% 1% 29% 5% 2% 3% -853,898 -87% 13% 2% 0% 1% -29% 61% 31% 5% 2% 2% 2% 105.7%	14,100,695 57% 1% 32% 5% 2% 4% -633,990 -76% 12% 3% 0% 1% -40% 58% 33% 5% 2% 2% 2% 104.7% -4.7%	13,252,368 55% 2% 34% 5% 2% 2% -510,721 -102% 26% 5% 0% 4% -33% 56% 36% 5% 2% 1% 104.0% -4.0%	13,042,826 53% 3% 34% 5% 2% 3% -410,072 -108% 45% 5% 0% 7% -49% 56% 36% 5% 2% 1%	14,829,403 55% 5% 32% 5% 2% -254,003 -99% 25% -1% 0% 9% -34% 60% 32% 5% 2% 1% 101.7% -1.7%
Day Ahead Market MWh DAM LSE Internal LBMP Energy Sales DAM External TC LBMP Energy Sales DAM Bilateral - Internal Bilaterals DAM Bilateral - Export/Non-LBMP Market Bilaterals DAM Bilateral - Export/Non-LBMP Market Bilaterals DAM Bilateral - Wheel Through Bilaterals Balancing Energy Market MWh Balancing Energy LSE Internal LBMP Energy Sales Balancing Energy External TC LBMP Energy Sales Balancing Energy Bilateral - Internal Bilaterals Balancing Energy Bilateral - Importl/Non-LBMP Market Bilaterals Balancing Energy Bilateral - Export/Non-LBMP Market Bilaterals Balancing Energy Bilateral - Wheel Through Bilaterals Transactions Summary LBMP Internal Bilaterals Import Bilaterals Export Bilaterals Export Bilaterals Mheels Through Market Share of Total Load Day Ahead Market	14,135,019 57% 2% 32% 5% 2% 2% -256,448 -157% 64% 15% 0% 10% -32% 58% 33% 5% 2% 2% 2%	12,565,206 57% 2% 32% 5% 2% 2% -407,284 -132% 39% 8% 4% 7% -26% 57% 34% 5% 2% 2% 2%	13,983,865 55% 1% 34% 5% 2% 2% -509,053 -148% 44% 12% 0% 5% -13% 55% 36% 5% 2% 2% 2%	12,061,475 54% 1% 35% 6% 2% 2% -466,426 -115% 22% 5% 0% 4% -15% 54% 37% 6% 2% 2% 104.0%	12,966,981 58% 1% 33% 4% 2% 2% -666,048 -120% 28% 1% 0% 3% -12% 58% 34% 4% 2% 2% 2%	14,406,180 60% 1% 31% 5% 2% 2% -564,312 -114% 23% 4% 0% 33% -16% 60% 32% 5% 2% 1%	16,505,801 62% 1% 29% 4% 1% 3% -747,473 -100% 18% 3% 0% 1% -22% 62% 30% 5% 2% 2%	15,948,927 61% 1% 29% 5% 2% 3% -853,898 -87% 13% 2% 0% 1% -29% 61% 31% 5% 2% 2% 2%	14,100,695 57% 1% 32% 5% 2% 4% -633,990 -76% 12% 3% 0% 1% -40% 58% 33% 5% 2% 2% 2%	13,252,368 55% 2% 34% 5% 2% 2% -510,721 -102% 26% 5% 0% 4% -33% 56% 36% 5% 2% 1%	13,042,826 53% 3% 34% 5% 2% 3% -410,072 -108% 45% 5% 0% 7% -49% 56% 36% 5% 2% 1%	14,829,403 55% 5% 32% 5% 2% 2% -254,003 -99% 25% -1% 0% 9% -34% 60% 32% 5% 2% 1%

⁺ Balancing Energy: Load(MW) purchased at Real Time LBMP.

Notes: Percent totals may not equal 100% due to rounding.
Virtual Transactions are not reflected in this chart.

<u>2018</u>

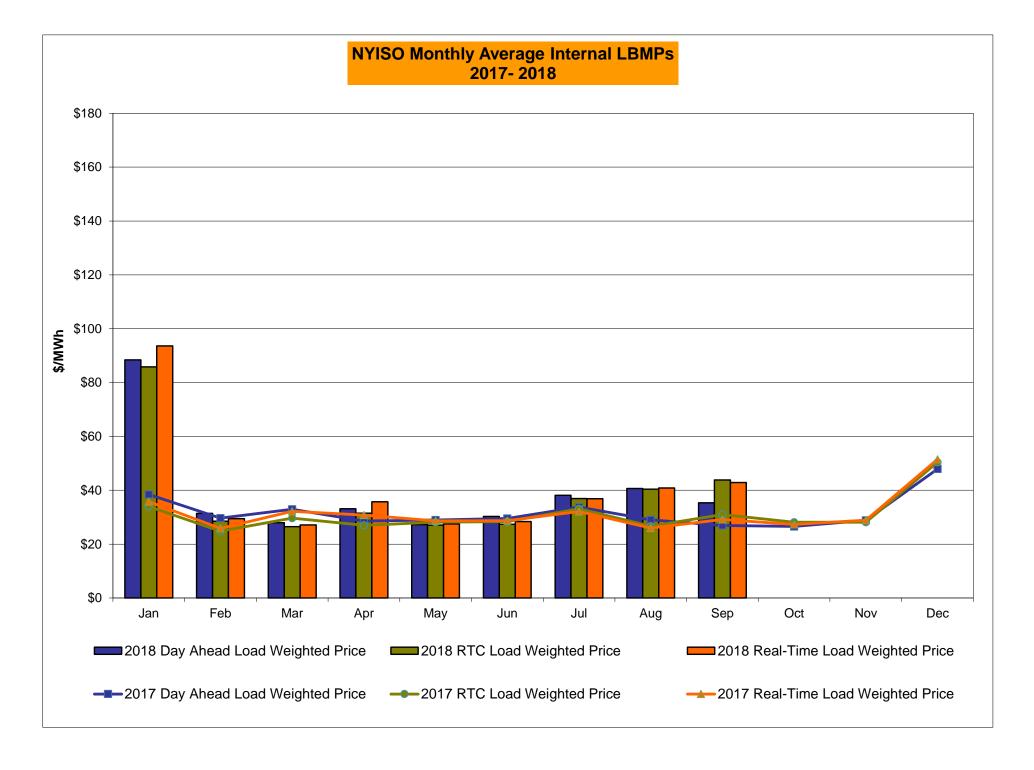
^{*} The signs for the detail section intuitively reflect the direction of power flow eliminating the use of double negatives when Balancing Energy is negative.

NYISO Markets 2018 Energy Statistics

				111100	mai noto	2010 2110	igy Clati	<u> </u>				
	<u>January</u>	<u>February</u>	<u>March</u>	<u>April</u>	<u>May</u>	<u>June</u>	<u>July</u>	<u>August</u>	<u>September</u>	<u>October</u>	November [<u>December</u>
DAY AHEAD LBMP												
Price *	\$83.53	\$30.37	\$27.37	\$32.40	\$25.97	\$28.41	\$35.73	\$38.00	\$33.28			
Standard Deviation	\$58.94	\$12.38	\$6.34	\$9.06	\$9.22	\$11.42	\$15.25	\$16.51	\$12.01			
Load Weighted Price **	\$88.42	\$31.44	\$27.95	\$33.14	\$27.26	\$30.27	\$38.14	\$40.64	\$35.33			
RTC LBMP												
Price *	\$81.65	\$27.73	\$25.99	\$30.80	\$25.40	\$26.06	\$34.65	\$38.13	\$39.52			
Standard Deviation	\$60.83	\$11.96	\$8.99	\$14.30	\$20.37	\$12.78	\$17.44	\$20.05	\$61.50			
Load Weighted Price **	\$85.85	\$28.54	\$26.46	\$31.47	\$27.08	\$27.35	\$36.93	\$40.40	\$43.83			
REAL TIME LBMP												
Price *	\$87.94	\$28.50	\$26.49	\$34.53	\$25.57	\$26.31	\$34.34	\$38.07	\$38.15			
Standard Deviation	\$87.41	\$20.30 \$17.36	\$20.49 \$12.25	\$34.55 \$26.57	\$23.49	\$20.31	\$18.44	\$27.21	\$46.81			
Load Weighted Price **	\$93.59	\$29.49	\$12.23	\$35.72	\$23.49 \$27.47	\$28.38	\$36.84	\$40.87	\$42.87			
Load Weighted Frice	φ93.59	φ 2 9.49	φ21.09	φ33.72	φ21.41	φ20.30	φ30.04	φ 4 0.67	φ42.07			
Average Daily Energy Sendout/Month GWh	463	426	413	390	397	445	529	537	458			
				NYISO	Markets	2017 Ene	ergy Stati	stics				
DAY AUEAD I DIID	<u>January</u>	<u>February</u>	<u>March</u>	<u>April</u>	<u>May</u>	<u>June</u>	<u>July</u>	<u>August</u>	<u>September</u>	October	November [<u>December</u>
DAY AHEAD LBMP	.	•		.	•	•	•	.	.	.	•	.
Price *	\$37.22	\$28.84	\$32.04	\$27.70	\$27.66	\$27.37	\$31.64	\$27.28	\$25.05	\$25.49	\$27.88	\$45.46
Standard Deviation	\$13.20	\$7.97	\$11.95	\$7.66	\$9.47	\$12.37	\$13.51	\$10.60	\$12.09	\$8.53	\$9.87	\$31.56
Load Weighted Price **	\$38.42	\$29.66	\$32.96	\$28.56	\$28.95	\$29.52	\$33.78	\$29.00	\$26.95	\$26.57	\$28.83	\$47.90
RTC LBMP												
Price *	\$32.87	\$24.09	\$28.86	\$26.19	\$26.19	\$26.40	\$30.84	\$25.26	\$27.97	\$26.91	\$27.35	\$47.75
Otom doud Douglation	(1157	ሰር ደን	Ф42 7 0	ተፈር ጋር	ተባላ ባር	04476	(10.44	(12.00	ΦΩ 7 4.4	042.40	040 E4	Фо т оо

Load Weighted Price **	\$38.42	\$29.66	\$32.96	\$28.56	\$28.95	\$29.52	\$33.78	\$29.00	\$26.95	\$26.57	\$28.83	\$47.90
RTC LBMP												
Price *	\$32.87	\$24.09	\$28.86	\$26.19	\$26.19	\$26.40	\$30.84	\$25.26	\$27.97	\$26.91	\$27.35	\$47.75
Standard Deviation	\$14.57	\$9.52	\$13.70	\$10.36	\$21.29	\$14.76	\$18.14	\$13.08	\$27.14	\$13.40	\$10.54	\$37.33
Load Weighted Price **	\$33.96	\$24.81	\$29.67	\$26.98	\$28.10	\$28.39	\$33.13	\$26.65	\$30.98	\$28.13	\$28.15	\$50.39
REAL TIME LBMP												
Price *	\$34.61	\$25.14	\$31.21	\$29.61	\$26.56	\$26.16	\$29.47	\$24.36	\$26.08	\$25.95	\$27.91	\$48.42
Standard Deviation	\$18.20	\$14.21	\$25.02	\$39.82	\$26.11	\$19.00	\$20.25	\$14.03	\$25.72	\$14.49	\$15.86	\$42.66
Load Weighted Price **	\$35.80	\$25.84	\$32.21	\$30.81	\$28.64	\$28.67	\$32.11	\$25.95	\$29.13	\$27.33	\$28.90	\$51.49
Average Daily Energy Sendout/Month GWh	431	418	419	377	383	454	498	477	437	398	403	444

^{*} Average zonal load weighted prices.
** Average zonal load weighted prices, load weighted in each hour.

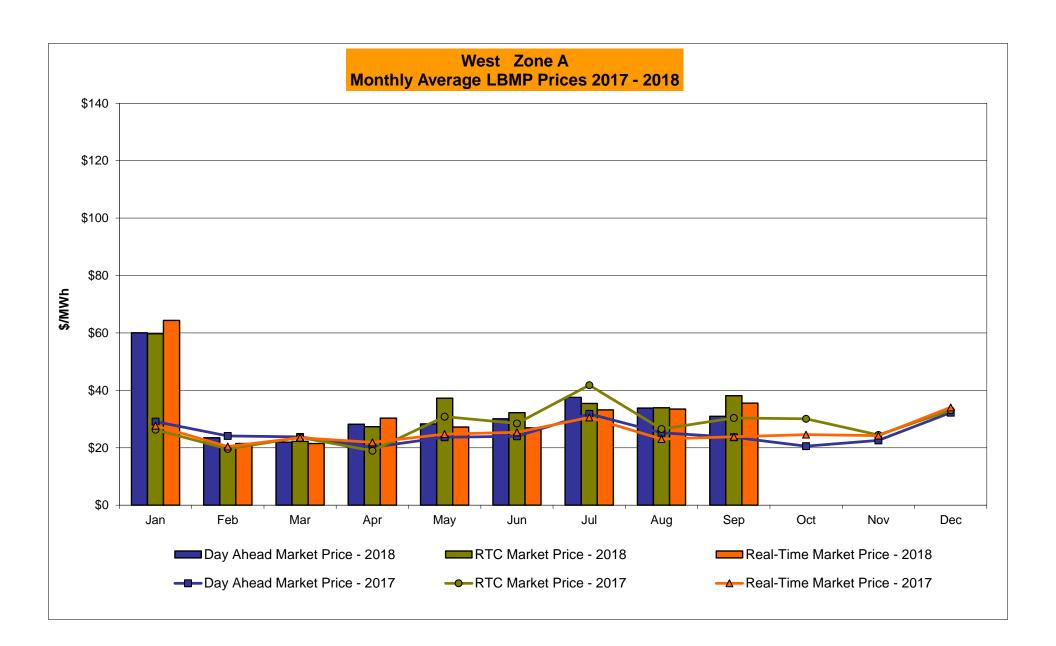


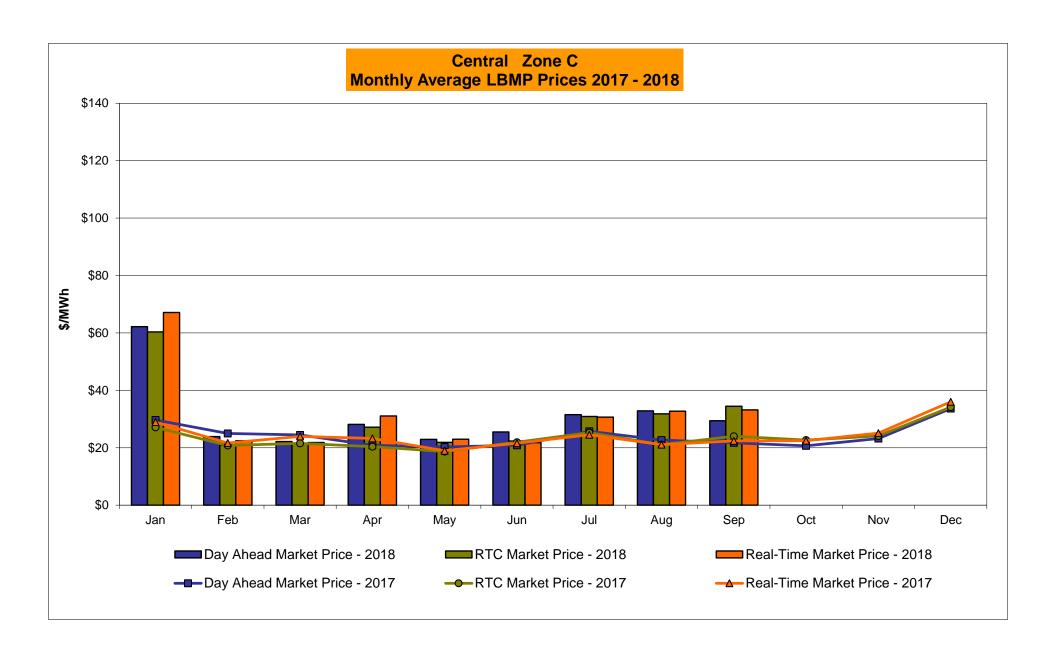
September 2018 Zonal LBMP Statistics for NYISO (\$/MWh)

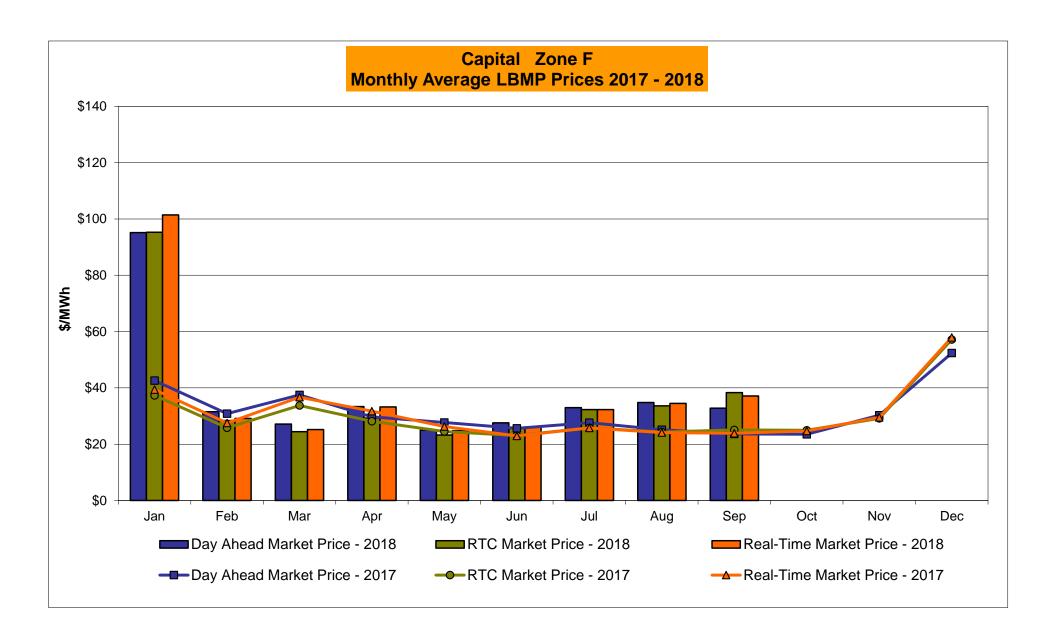
	WEST	GENESEE	NORTH	CENTRAL	MOHAWK VALLEY	CAPITAL	HUDSON VALLEY	MILLWOOD	DUNWOODIE	NEW YORK CITY	LONG ISLAND
	Zone A	Zone B	Zone D	Zone C	Zone E	Zone F	Zone G	Zone H	Zone I	Zone J	Zone K
DAY AHEAD LBMP											
Unweighted Price *	30.96	28.51	20.96	29.40	29.07	32.80	32.85	33.16	33.27	35.52	37.64
Standard Deviation	15.22	9.76	9.65	10.40	10.12	9.54	10.17	10.28	10.30	12.84	16.20
RTC LBMP											
Unweighted Price *	38.11	33.29	28.72	34.47	34.77	38.32	37.93	38.23	38.42	41.73	45.59
Standard Deviation	63.11	52.78	48.89	54.62	55.23	60.62	60.35	60.53	60.51	62.46	84.10
REAL TIME LBMP											
Unweighted Price *	35.56	32.22	24.70	33.20	33.23	37.14	36.70	37.08	37.44	41.22	43.02
Standard Deviation	46.05	39.74	45.09	40.99	40.82	45.74	45.42	45.62	46.07	49.16	69.01
		HYDRO	HYDRO			CROSS					
	ONTARIO	QUEBEC	QUEBEC		NEW	SOUND	NORTHPORT-				
	ONTARIO IESO	QUEBEC		PJM	NEW ENGLAND	SOUND CABLE	NORWALK	NEPTUNE	LINDEN VFT	HUDSON	Dennison
	IESO	QUEBEC (Wheel)	QUEBEC (Import/Export)		ENGLAND	SOUND CABLE Controllable	NORWALK Controllable	Controllable	<u>Controllable</u>	<u>Controllable</u>	Controllable
		QUEBEC	QUEBEC	PJM <u>Zone P</u>		SOUND CABLE	NORWALK				
DAY AHEAD LBMP	IESO Zone O	QUEBEC (Wheel) Zone M	QUEBEC (Import/Export) Zone M	Zone P	ENGLAND Zone N	SOUND CABLE Controllable Line	NORWALK Controllable Line	Controllable Line	Controllable Line	Controllable Line	Controllable Line
Unweighted Price *	Zone O 26.99	QUEBEC (Wheel) Zone M 20.51	QUEBEC (Import/Export) Zone M 20.51	<u>Zone P</u> 30.57	ENGLAND Zone N 33.89	SOUND CABLE Controllable Line	NORWALK Controllable Line 34.71	Controllable Line 35.11	Controllable Line 34.22	Controllable Line 34.02	Controllable Line 20.48
	IESO Zone O	QUEBEC (Wheel) Zone M	QUEBEC (Import/Export) Zone M	Zone P	ENGLAND Zone N	SOUND CABLE Controllable Line	NORWALK Controllable Line	Controllable Line	Controllable Line	Controllable Line	Controllable Line
Unweighted Price *	Zone O 26.99	QUEBEC (Wheel) Zone M 20.51	QUEBEC (Import/Export) Zone M 20.51	<u>Zone P</u> 30.57	ENGLAND Zone N 33.89	SOUND CABLE Controllable Line	NORWALK Controllable Line 34.71	Controllable Line 35.11	Controllable Line 34.22	Controllable Line 34.02	Controllable Line 20.48
Unweighted Price * Standard Deviation	Zone O 26.99	QUEBEC (Wheel) Zone M 20.51	QUEBEC (Import/Export) Zone M 20.51	<u>Zone P</u> 30.57	ENGLAND Zone N 33.89	SOUND CABLE Controllable Line	NORWALK Controllable Line 34.71	Controllable Line 35.11	Controllable Line 34.22	Controllable Line 34.02	Controllable Line 20.48
Unweighted Price * Standard Deviation RTC LBMP	Zone O 26.99 8.45	QUEBEC (Wheel) Zone M 20.51 9.84	QUEBEC (Import/Export) Zone M 20.51 9.84	Zone P 30.57 9.95	Zone N 33.89 11.43	SOUND CABLE Controllable Line 36.12 14.18	NORWALK Controllable Line 34.71 11.34	Controllable Line 35.11 13.17	Controllable Line 34.22 10.77	Controllable Line 34.02 11.08	Controllable Line 20.48 9.14
Unweighted Price * Standard Deviation RTC LBMP Unweighted Price *	26.99 8.45	QUEBEC (Wheel) Zone M 20.51 9.84	QUEBEC (Import/Export) Zone M 20.51 9.84	Zone P 30.57 9.95	Zone N 33.89 11.43	SOUND CABLE Controllable Line 36.12 14.18	NORWALK Controllable Line 34.71 11.34	25.11 35.11 13.17	24.22 10.77	Controllable Line 34.02 11.08	20.48 9.14
Unweighted Price * Standard Deviation RTC LBMP Unweighted Price * Standard Deviation	26.99 8.45	QUEBEC (Wheel) Zone M 20.51 9.84	QUEBEC (Import/Export) Zone M 20.51 9.84	Zone P 30.57 9.95	Zone N 33.89 11.43	SOUND CABLE Controllable Line 36.12 14.18	NORWALK Controllable Line 34.71 11.34	25.11 35.11 13.17	24.22 10.77	Controllable Line 34.02 11.08	20.48 9.14

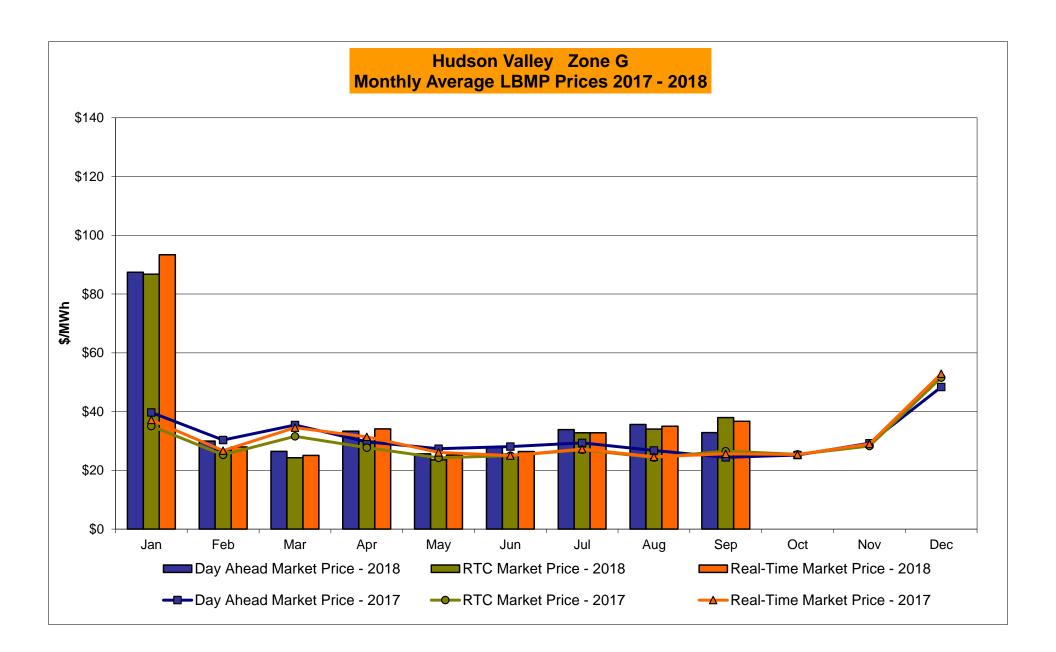
Market Mitigation and Analysis Prepared: 10/5/2018 2:53 PM

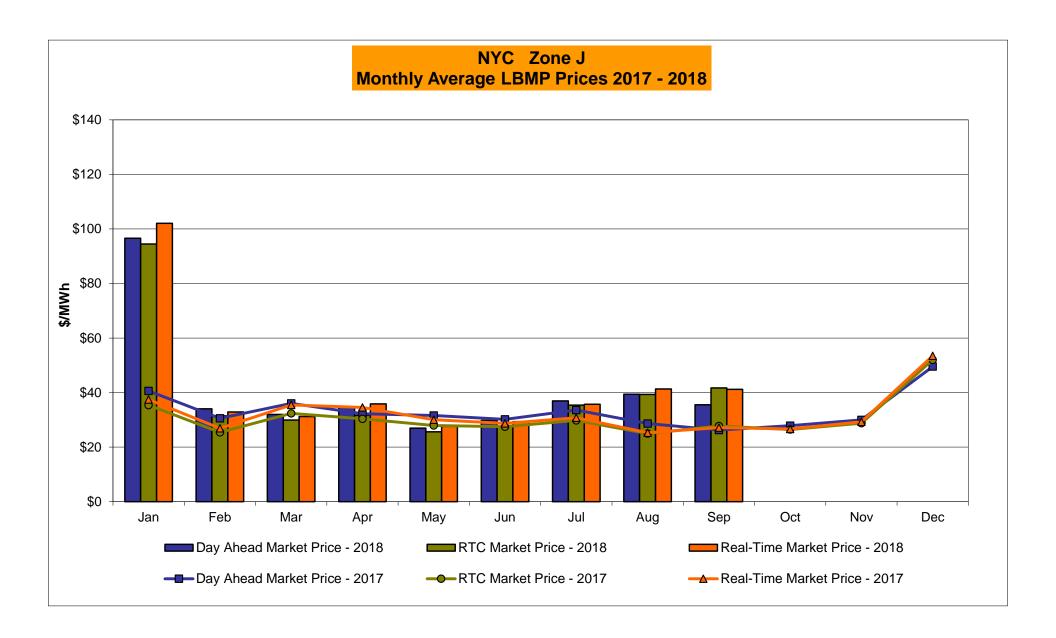
^{*} Straight LBMP averages

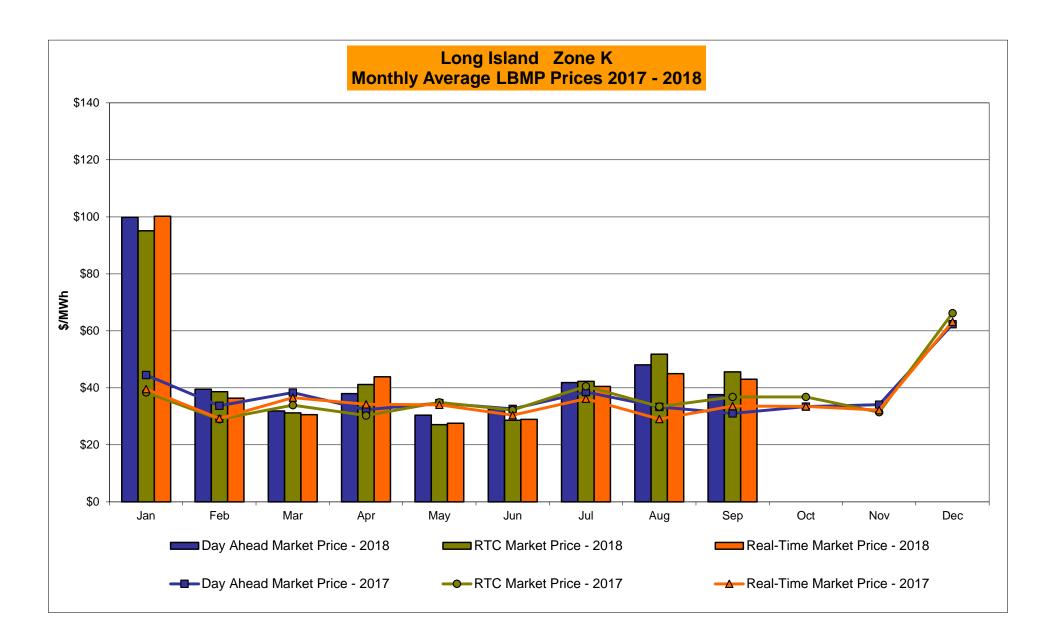


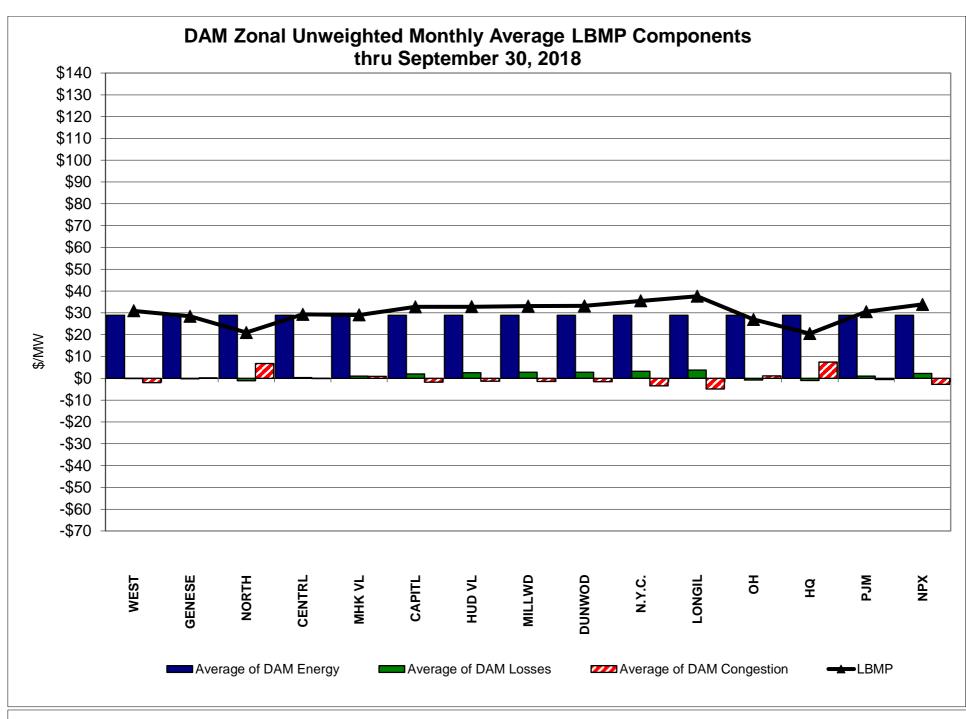


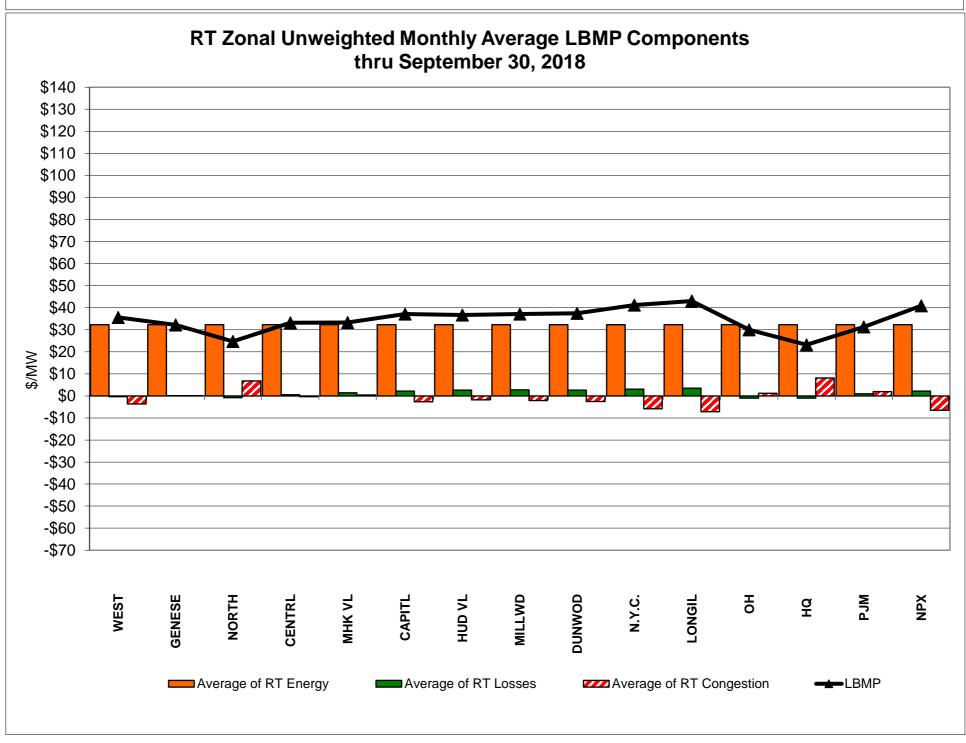




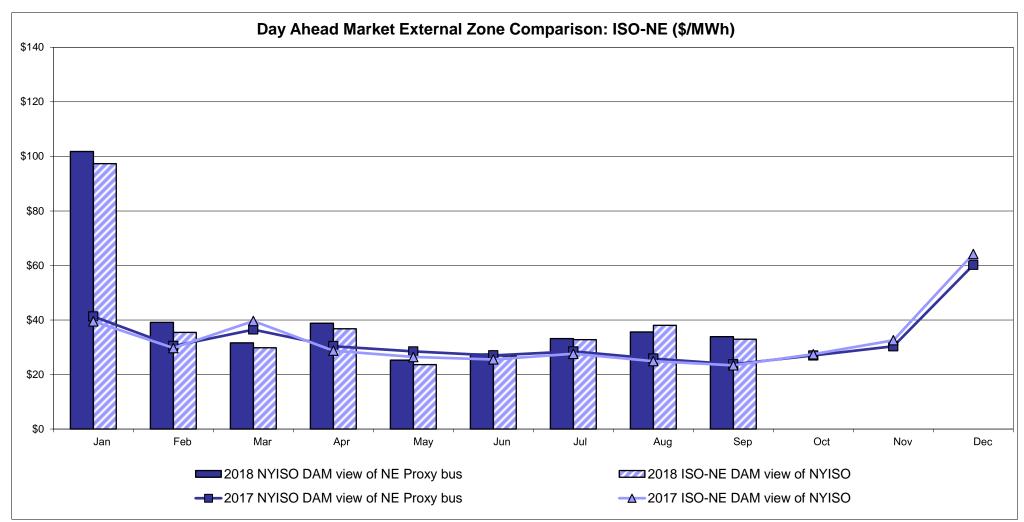


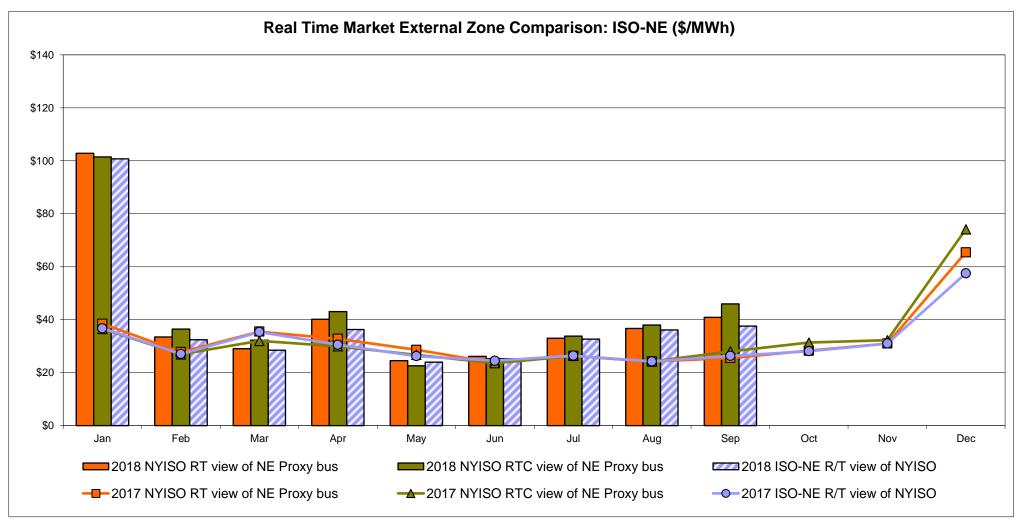




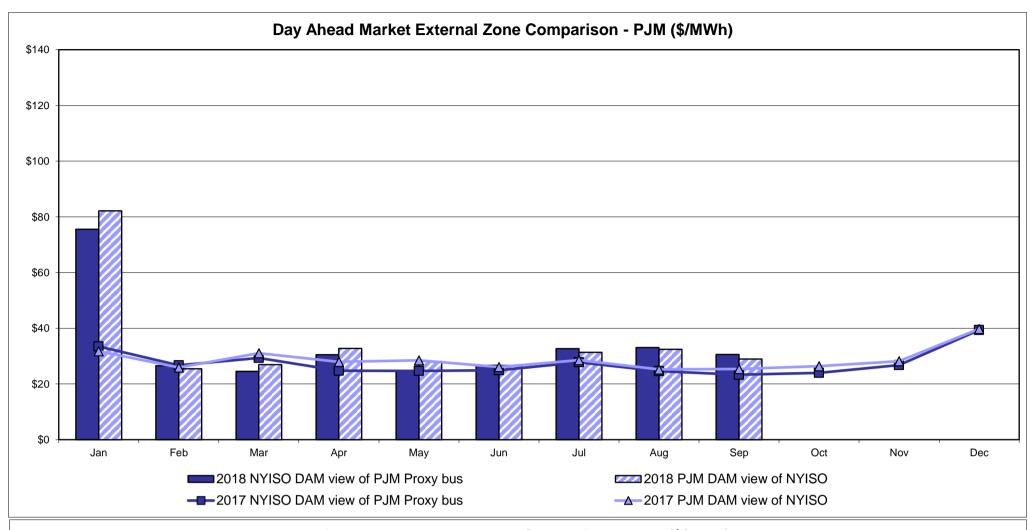


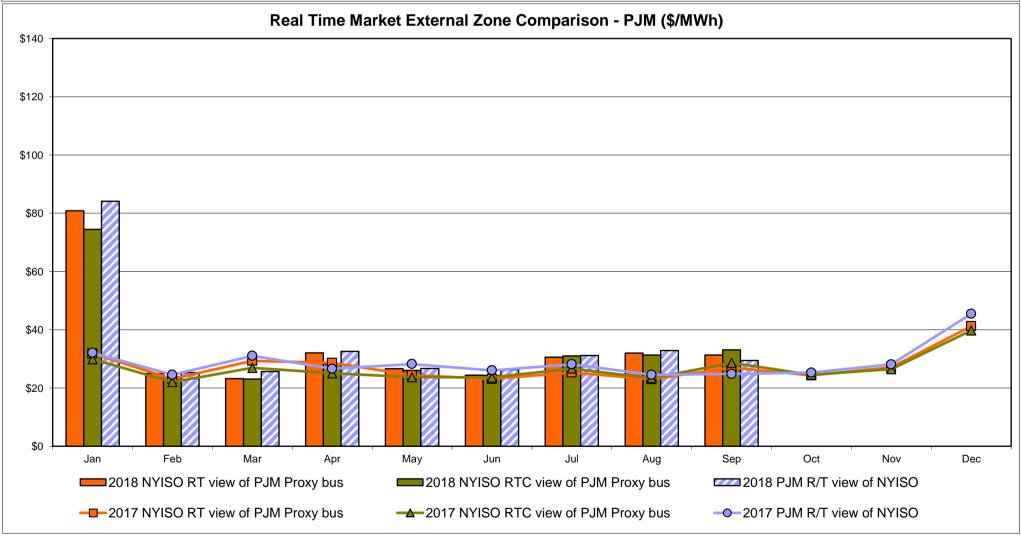
External Comparison ISO-New England



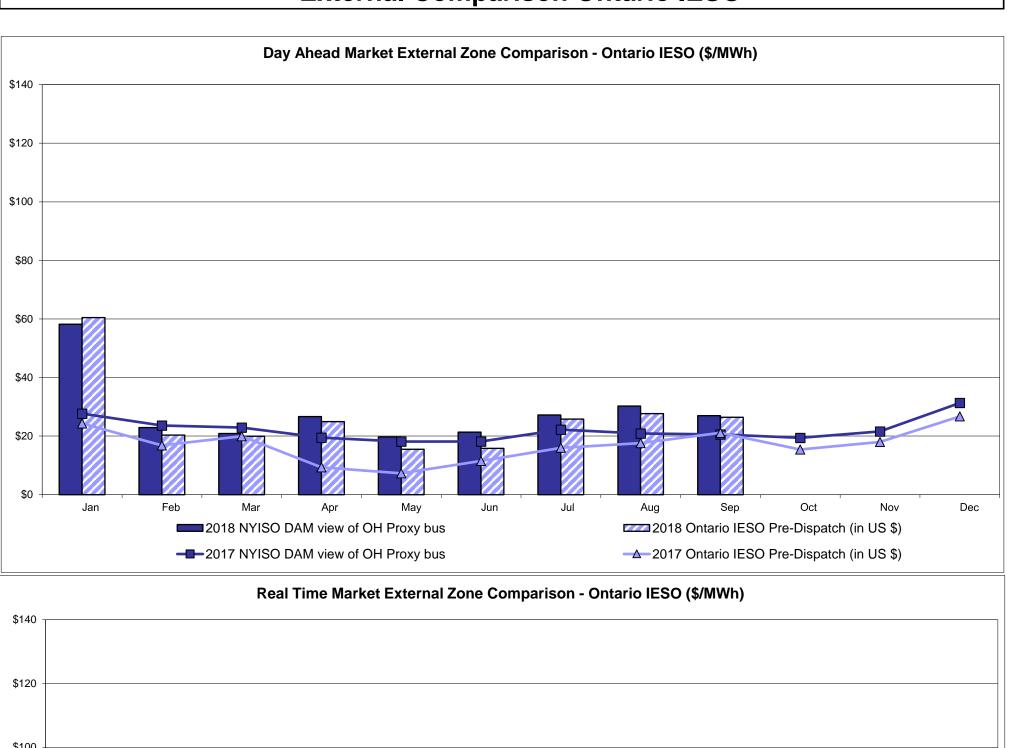


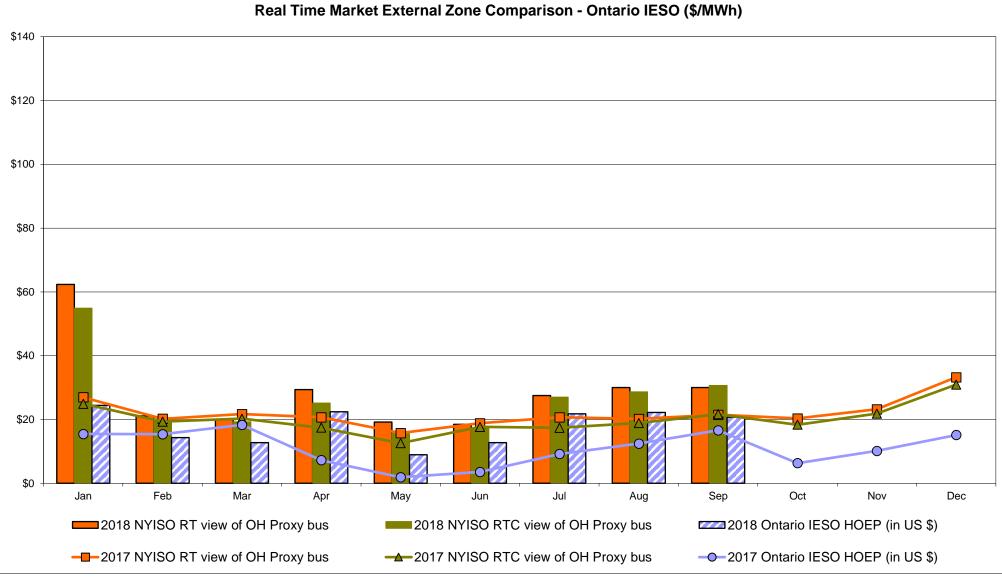
External Comparison PJM





External Comparison Ontario IESO

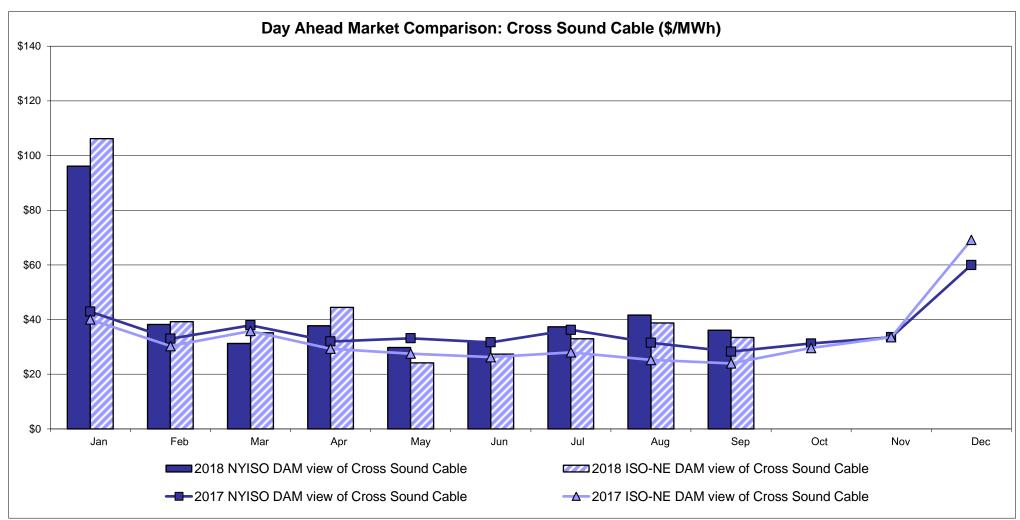


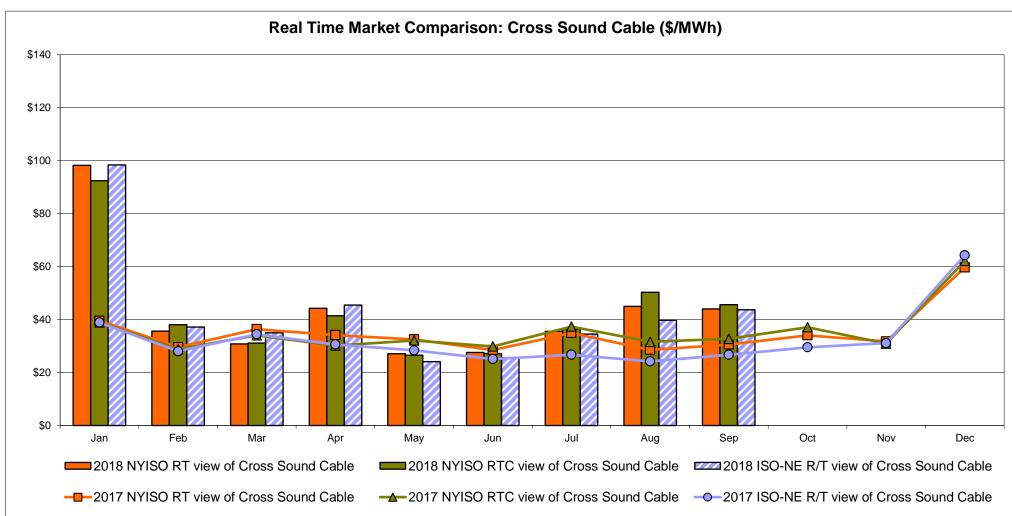


Notes: Exchange factor used for September 2018 was 0.767224182906245 to US

HOEP: Hourly Ontario Energy Price Pre-Dispatch: Projected Energy Price

External Controllable Line: Cross Sound Cable (New England)





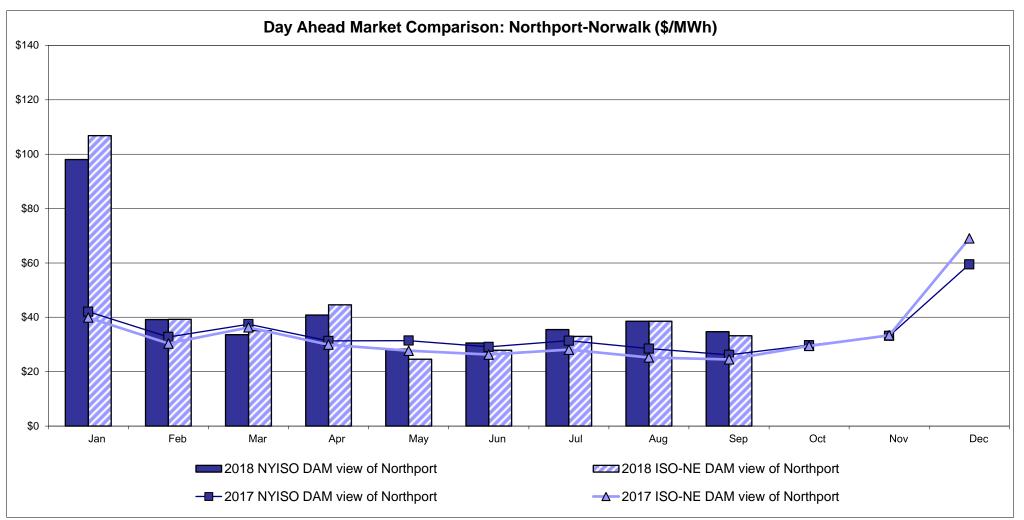
Note:

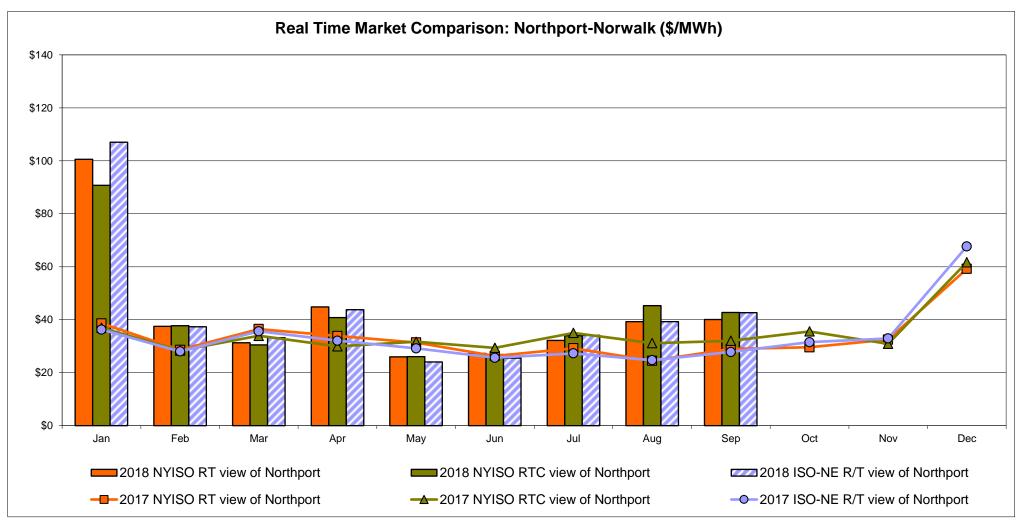
ISO-NE Forecast is an advisory posting @ 18:00 day before.

The DAM and R/T prices at the Shorham 13899 interface are used for ISO-NE.

The DAM and R/T prices at the CSC interface are used for NYISO.

External Controllable Line: Northport - Norwalk (New England)





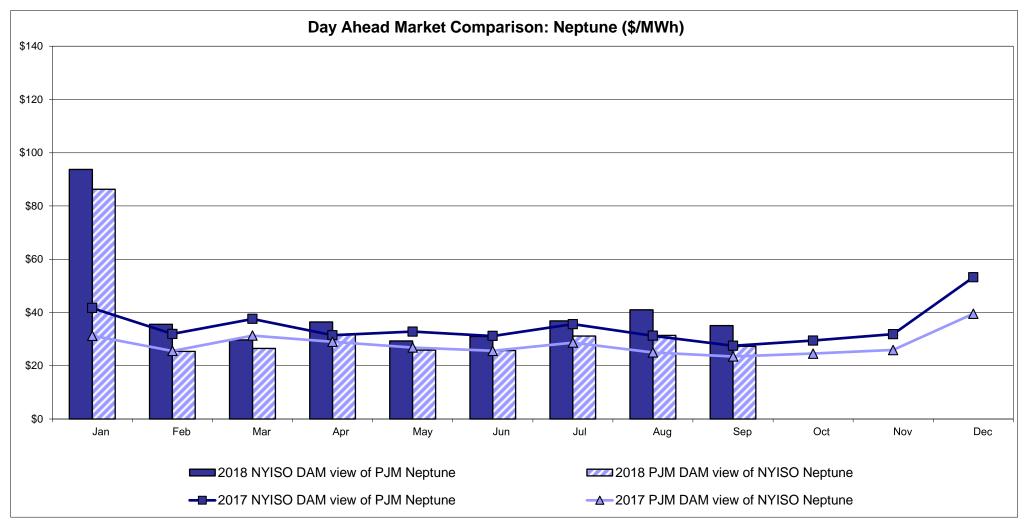
Note:

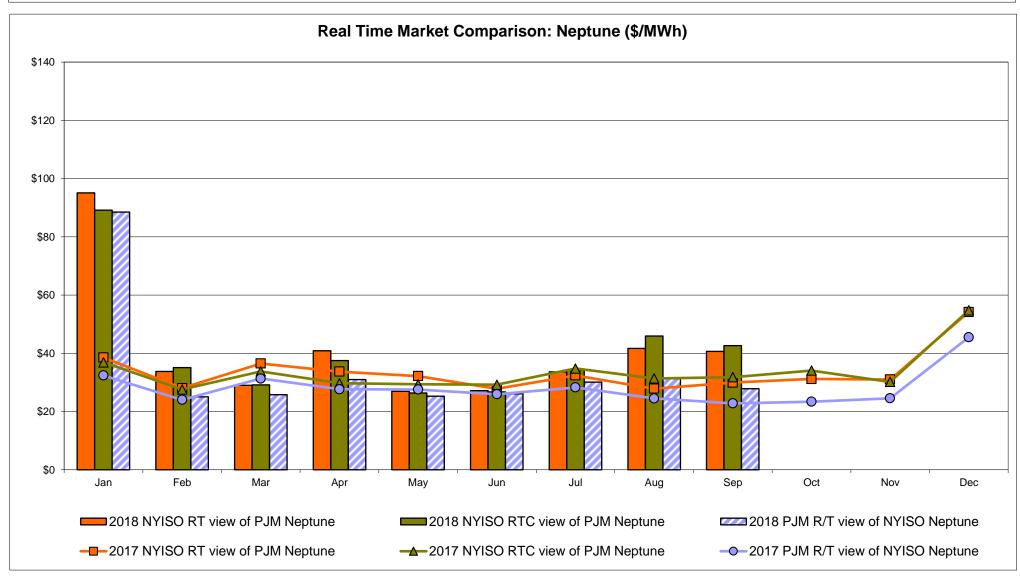
ISO-NE Forecast is an advisory posting @ 18:00 day before.

The DAM and R/T prices at the Northport 138 interface are used for ISO-NE.

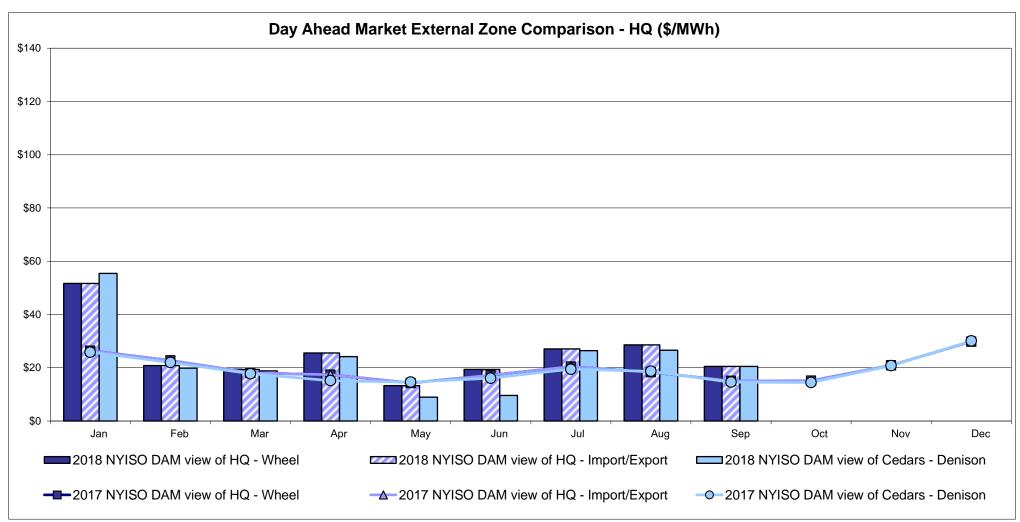
The DAM and R/T prices at the 1385 interface are used for NYISO.

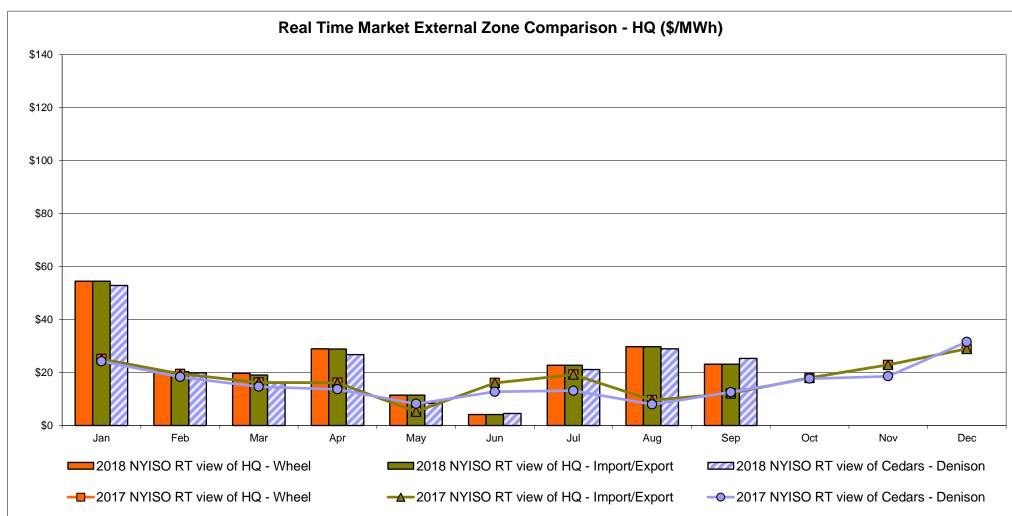
External Controllable Line: Neptune (PJM)





External Comparison Hydro-Quebec

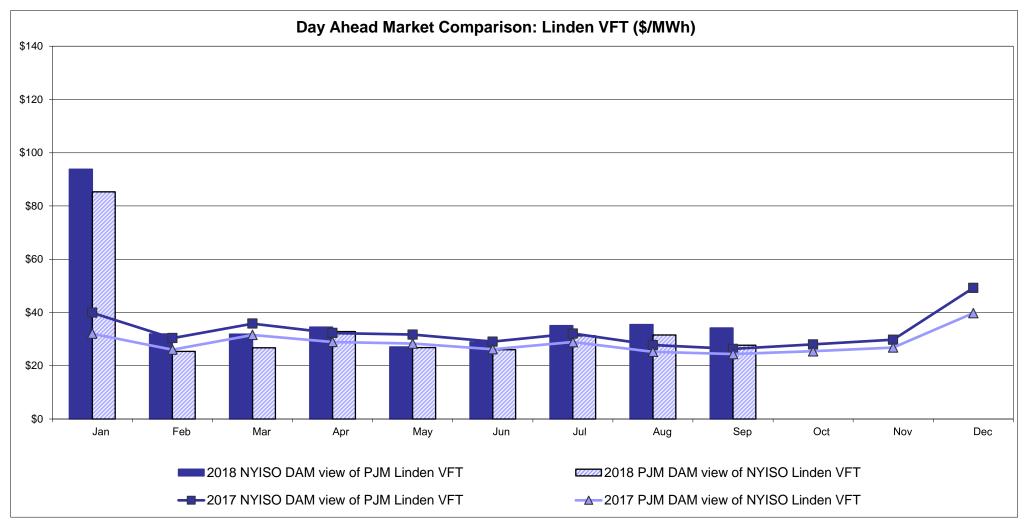


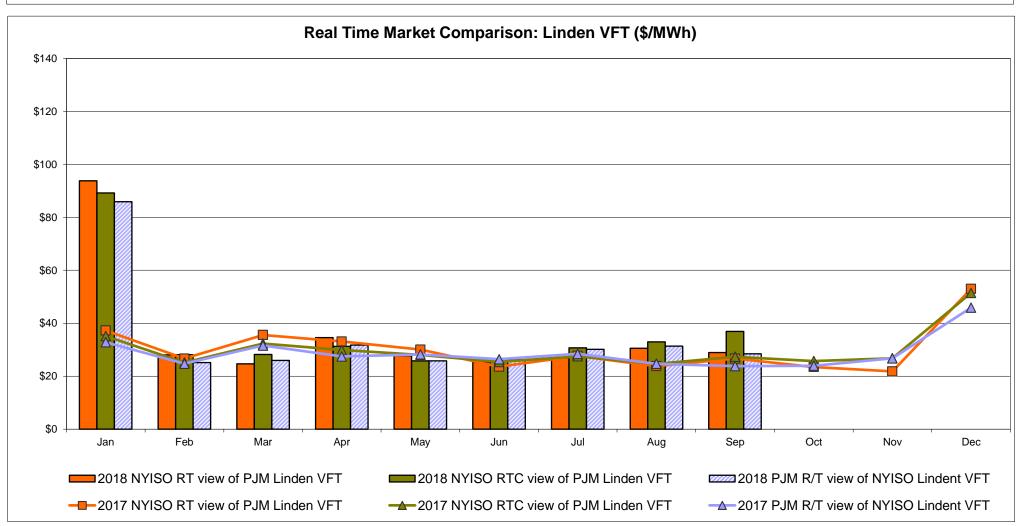


Note

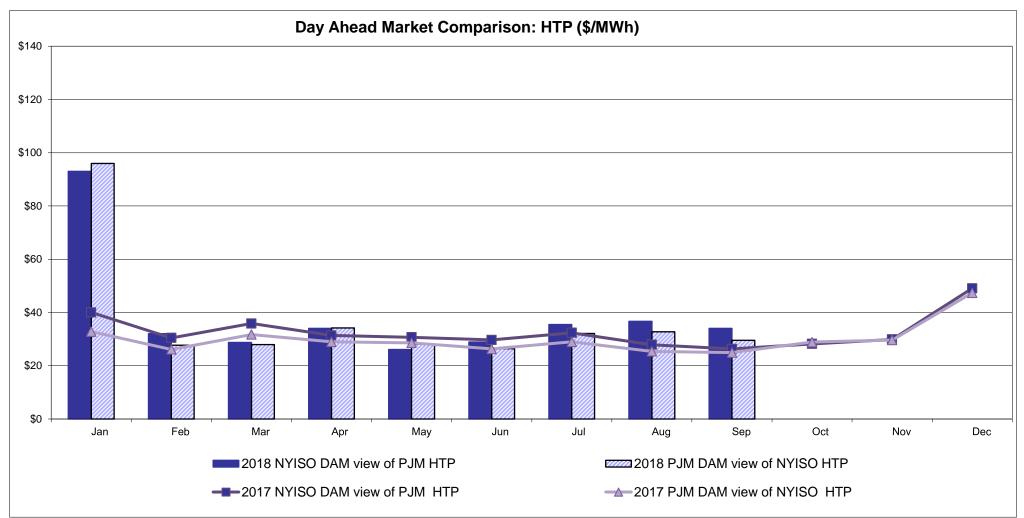
Hydro-Quebec Prices are unavailable.

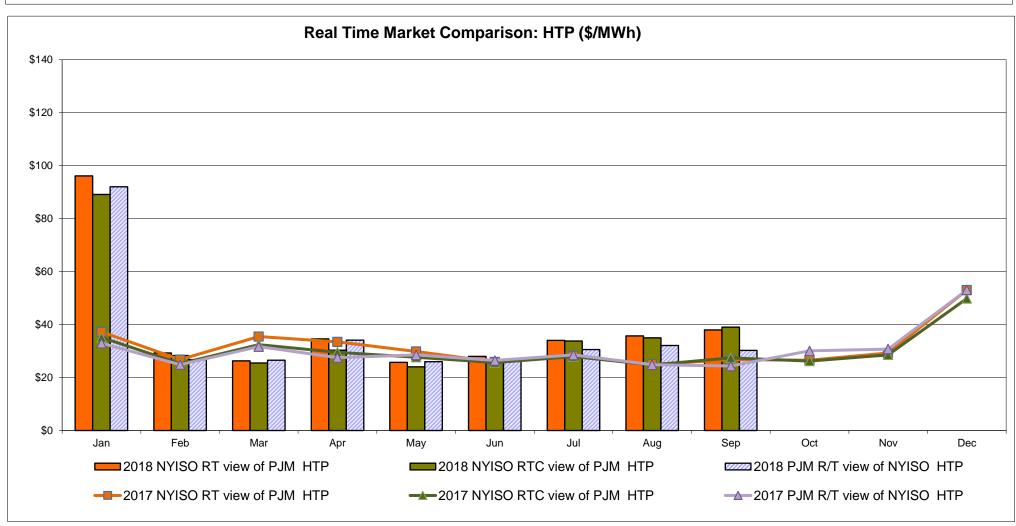
External Controllable Line: Linden VFT (PJM)





External Controllable Line: Hudson (PJM)

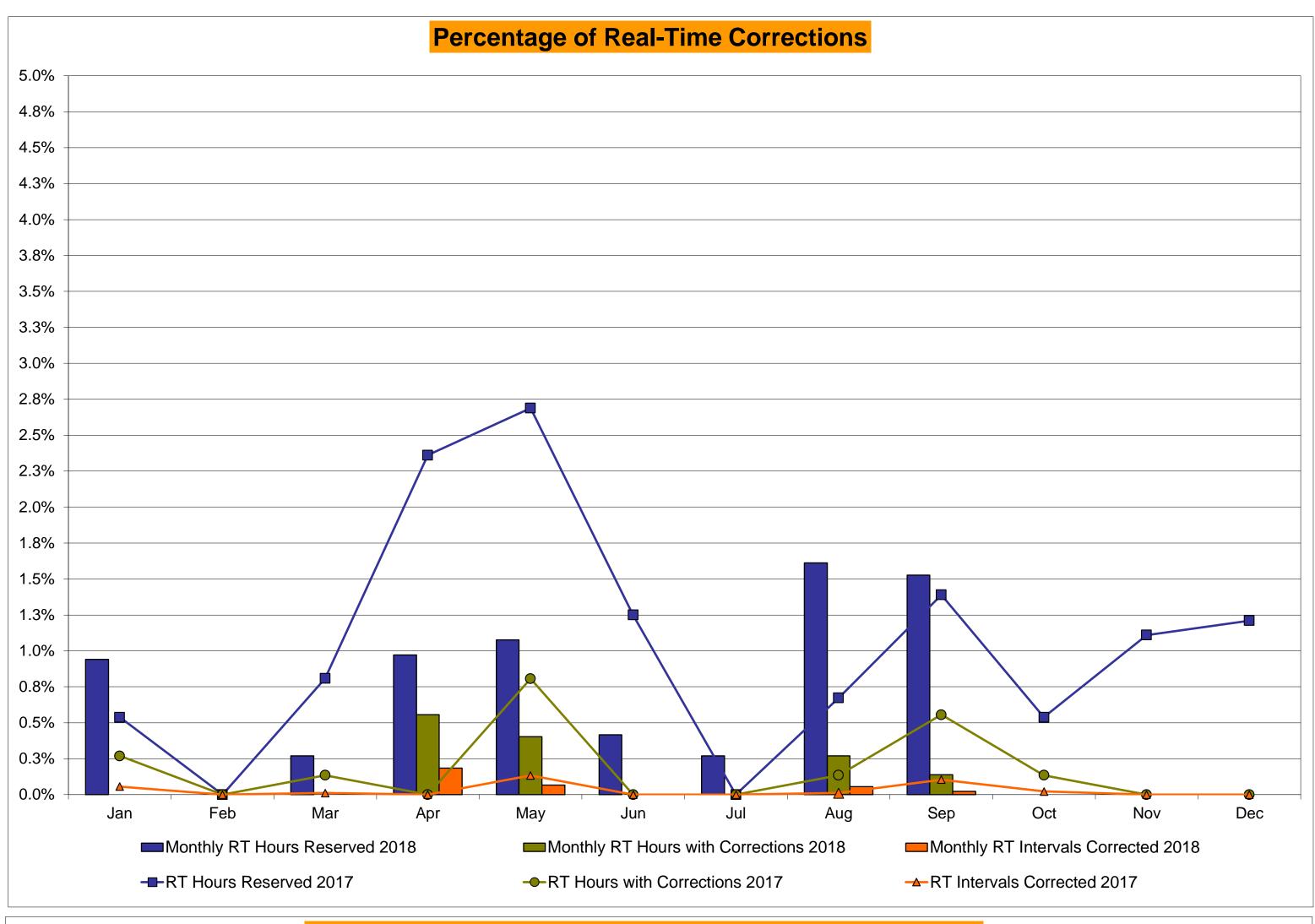


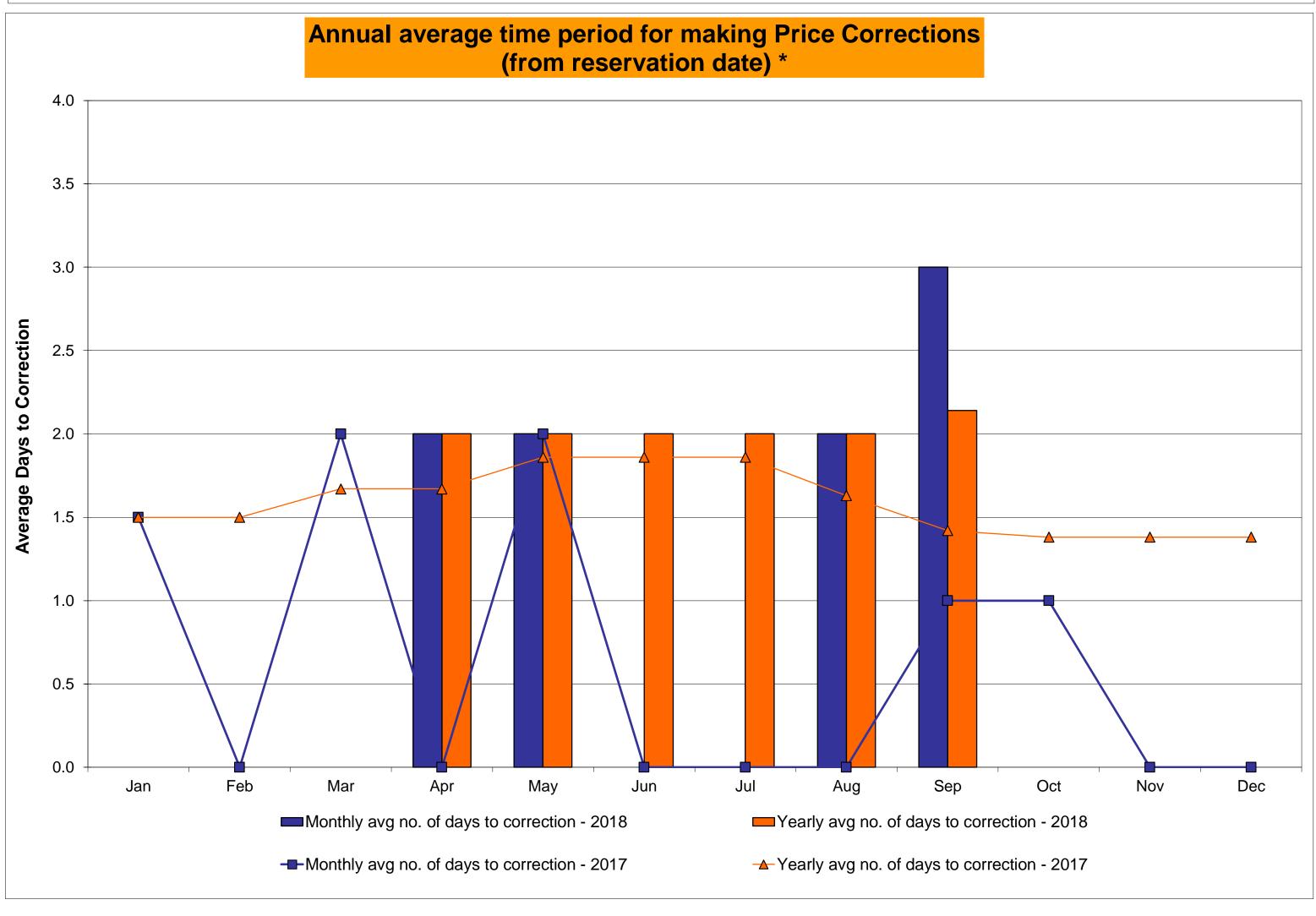


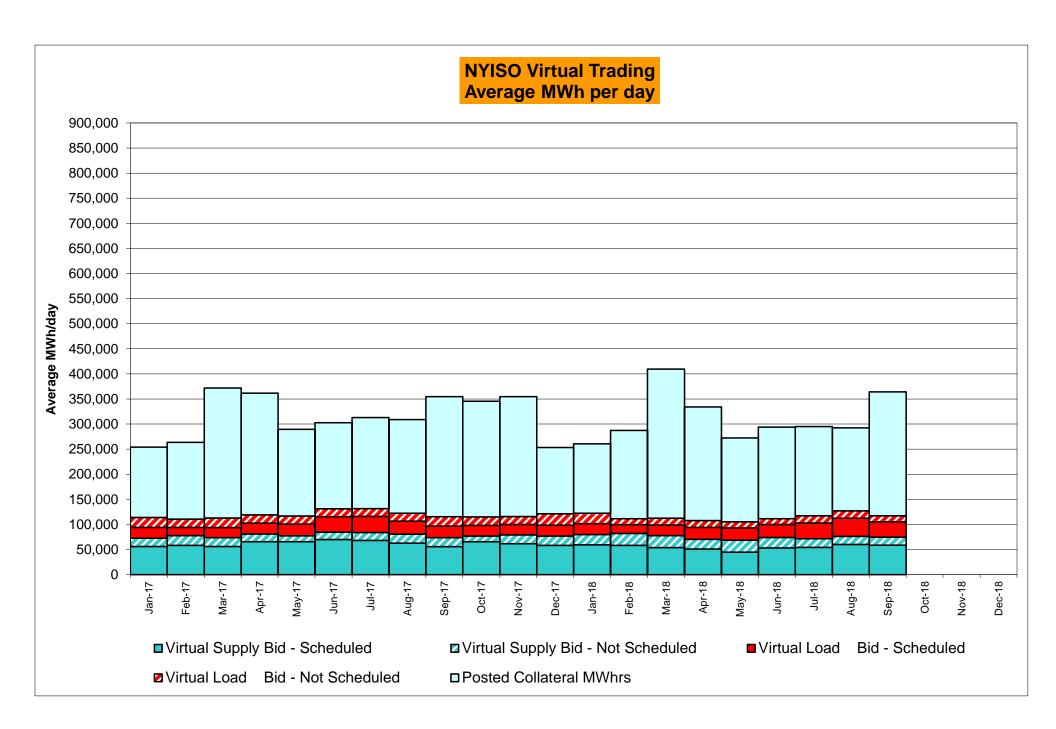
NYISO Real Time Price Correction Statistics

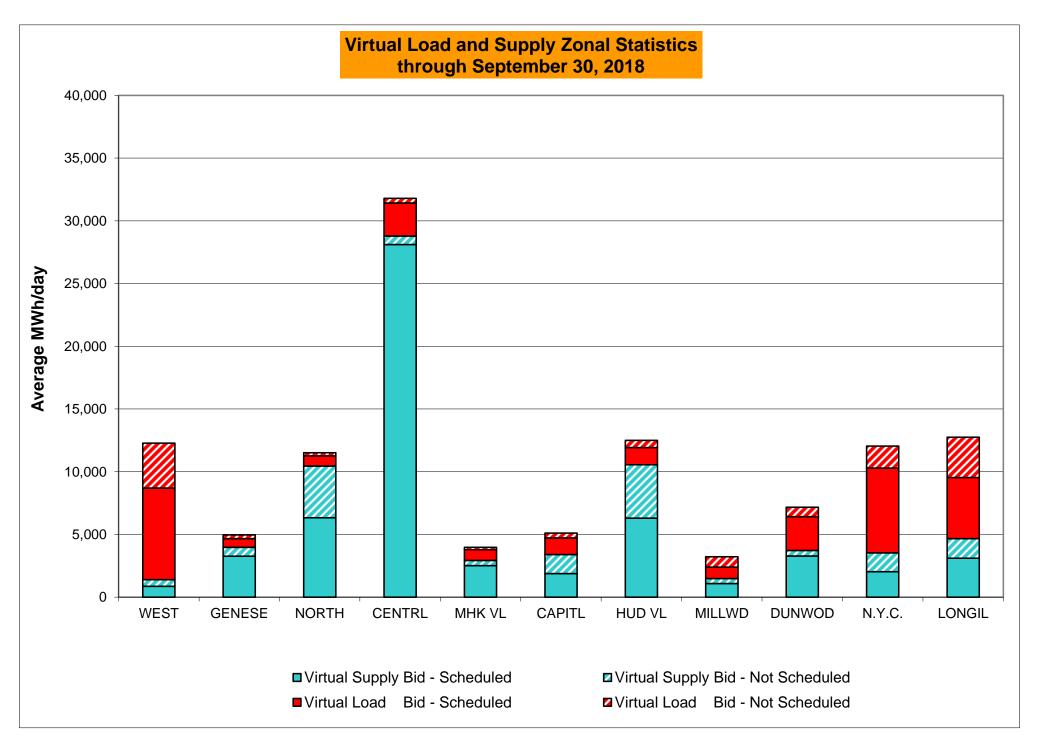
2018 Hour Corrections		<u>January</u>	<u>February</u>	<u>March</u>	<u>April</u>	<u>May</u>	<u>June</u>	<u>July</u>	<u>August</u>	<u>September</u>	October	November	<u>December</u>
Number of hours with corrections	in the month	0	0	0	4	3	0	0	2	1			
Number of hours	in the month	744	672	743	720	744	720	744	744	720			
% of hours with corrections	in the month	0.00%	0.00%	0.00%	0.56%	0.40%	0.00%	0.00%	0.27%	0.14%			
% of hours with corrections	year-to-date	0.00%	0.00%	0.00%	0.14%	0.19%	0.16%	0.14%	0.15%	0.15%			
Interval Corrections	year-to-date	0.0070	0.0070	0.0070	0.1470	0.1370	0.1070	0.1470	0.1370	0.1370			
Number of intervals corrected	in the month	0	0	0	16	6	0	0	5	2			
Number of intervals	in the month	9,021	8,112	9,002	8,717	9,033	8,723	9,021	9,071	8,723			
% of intervals corrected	in the month	0.00%	0.00%	0.00%	0.18%	0.07%	0.00%	0.00%	0.06%	0.02%			
% of intervals corrected	year-to-date	0.00%	0.00%	0.00%	0.05%	0.05%	0.04%	0.04%	0.04%	0.04%			
Hours Reserved		_	_	_	_	_	_	_					
Number of hours reserved	in the month	7	0	2	7	8	3	2	12	11			
Number of hours	in the month	744	672	743	720	744	720	744	744	720			
% of hours reserved	in the month	0.94%	0.00%	0.27%	0.97%	1.08%	0.42%	0.27%	1.61%	1.53%			
% of hours reserved	year-to-date	0.94%	0.49%	0.42%	0.56%	0.66%	0.62%	0.57%	0.70%	0.79%			
Days to Correction *													<u>.</u>
Avg. number of days to correction	in the month	0.00	0.00	0.00	2.00	2.00	0.00	0.00	2.00	3.00			
Avg. number of days to correction	year-to-date	0.00	0.00	0.00	2.00	2.00	2.00	2.00	2.00	2.14			
Days Without Corrections													
Days without corrections	in the month	31	28	31	28	28	30	31	30	29			
Days without corrections	year-to-date	31	59	90	118	146	176	207	237	266			
<u>2017</u>		<u>January</u>	<u>February</u>	March	<u>April</u>	<u>May</u>	<u>June</u>	<u>July</u>	August	September	October	November	December
2017 Hour Corrections		<u>January</u>	February	<u>March</u>	<u>April</u>	<u>May</u>	<u>June</u>	<u>July</u>	<u>August</u>	September	<u>October</u>	November	December
	in the month	<u>January</u> 2	<u>February</u> 0	March 1	<u>April</u> 0	<u>May</u> 6	<u>June</u> 0	<u>July</u> 0	August 1	September 4	October 1	November 0	<u>December</u> 0
Hour Corrections	in the month in the month			<u>March</u> 1 743		-			<u>August</u> 1 744	September 4 720	October 1 744		
Hour Corrections Number of hours with corrections		2	0	1	0	6	0	0	1	4	1	0	0
Hour Corrections Number of hours with corrections Number of hours	in the month	2 744 0.27%	0 672	1 743	0 720	6 744	0 720	0 744	1 744	4 720	1 744	0 721	0 744 0.00%
Hour Corrections Number of hours with corrections Number of hours % of hours with corrections	in the month in the month	 2 744	0 672 0.00%	1 743 0.13%	0 720 0.00%	6 744 0.81%	0 720 0.00%	0 744 0.00%	1 744 0.13%	4 720 0.56%	1 744 0.13%	0 721 0.00%	0 744
Hour Corrections Number of hours with corrections Number of hours % of hours with corrections % of hours with corrections	in the month in the month	2 744 0.27%	0 672 0.00%	1 743 0.13%	0 720 0.00%	6 744 0.81%	0 720 0.00%	0 744 0.00%	1 744 0.13%	4 720 0.56%	1 744 0.13%	0 721 0.00%	0 744 0.00%
Hour Corrections Number of hours with corrections Number of hours % of hours with corrections % of hours with corrections Interval Corrections	in the month in the month year-to-date	2 744 0.27% 0.27%	0 672 0.00% 0.14%	1 743 0.13%	0 720 0.00% 0.10%	6 744 0.81% 0.25%	0 720 0.00% 0.21%	0 744 0.00% 0.18%	1 744 0.13%	4 720 0.56% 0.21%	1 744 0.13% 0.21%	0 721 0.00% 0.19%	0 744 0.00%
Hour Corrections Number of hours with corrections Number of hours % of hours with corrections % of hours with corrections Interval Corrections Number of intervals corrected	in the month in the month year-to-date in the month	2 744 0.27% 0.27%	0 672 0.00% 0.14%	1 743 0.13% 0.14%	0 720 0.00% 0.10%	6 744 0.81% 0.25%	0 720 0.00% 0.21%	0 744 0.00% 0.18%	1 744 0.13% 0.17%	4 720 0.56% 0.21%	1 744 0.13% 0.21%	0 721 0.00% 0.19%	0 744 0.00% 0.17%
Hour Corrections Number of hours with corrections Number of hours % of hours with corrections % of hours with corrections Interval Corrections Number of intervals corrected Number of intervals % of intervals corrected	in the month in the month year-to-date in the month in the month in the month	2 744 0.27% 0.27% 5 8,983 0.06%	0 672 0.00% 0.14% 0 8,101 0.00%	1 743 0.13% 0.14% 1 9,026 0.01%	0 720 0.00% 0.10% 0 8,745 0.00%	6 744 0.81% 0.25% 12 9,004 0.13%	0 720 0.00% 0.21% 0 8,712 0.00%	0 744 0.00% 0.18% 0 8,968 0.00%	1 744 0.13% 0.17% 1 8,980 0.01%	4 720 0.56% 0.21% 9 8,701 0.10%	1 744 0.13% 0.21% 2 9,006 0.02%	0 721 0.00% 0.19% 0 8,712 0.00%	0 744 0.00% 0.17% 0 9,063 0.00%
Hour Corrections Number of hours with corrections Number of hours % of hours with corrections % of hours with corrections Interval Corrections Number of intervals corrected Number of intervals	in the month in the month year-to-date in the month in the month	2 744 0.27% 0.27% 5 8,983	0 672 0.00% 0.14% 0 8,101	1 743 0.13% 0.14% 1 9,026	0 720 0.00% 0.10% 0 8,745	6 744 0.81% 0.25% 12 9,004	0 720 0.00% 0.21% 0 8,712	0 744 0.00% 0.18% 0 8,968	1 744 0.13% 0.17% 1 8,980	4 720 0.56% 0.21% 9 8,701	1 744 0.13% 0.21% 2 9,006	0 721 0.00% 0.19% 0 8,712	0 744 0.00% 0.17% 0 9,063
Hour Corrections Number of hours with corrections Number of hours % of hours with corrections % of hours with corrections Interval Corrections Number of intervals corrected Number of intervals % of intervals corrected % of intervals corrected	in the month in the month year-to-date in the month in the month in the month	2 744 0.27% 0.27% 5 8,983 0.06%	0 672 0.00% 0.14% 0 8,101 0.00%	1 743 0.13% 0.14% 1 9,026 0.01% 0.02%	0 720 0.00% 0.10% 0 8,745 0.00%	6 744 0.81% 0.25% 12 9,004 0.13% 0.04%	0 720 0.00% 0.21% 0 8,712 0.00%	0 744 0.00% 0.18% 0 8,968 0.00% 0.03%	1 744 0.13% 0.17% 1 8,980 0.01% 0.03%	4 720 0.56% 0.21% 9 8,701 0.10%	1 744 0.13% 0.21% 2 9,006 0.02%	0 721 0.00% 0.19% 0 8,712 0.00% 0.03%	0 744 0.00% 0.17% 0 9,063 0.00%
Hour Corrections Number of hours with corrections Number of hours % of hours with corrections % of hours with corrections Interval Corrections Number of intervals corrected Number of intervals % of intervals corrected % of intervals corrected Hours Reserved	in the month in the month year-to-date in the month in the month in the month year-to-date	2 744 0.27% 0.27% 5 8,983 0.06% 0.06%	0 672 0.00% 0.14% 0 8,101 0.00% 0.03%	1 743 0.13% 0.14% 1 9,026 0.01%	0 720 0.00% 0.10% 0 8,745 0.00% 0.02%	6 744 0.81% 0.25% 12 9,004 0.13%	0 720 0.00% 0.21% 0 8,712 0.00% 0.03%	0 744 0.00% 0.18% 0 8,968 0.00%	1 744 0.13% 0.17% 1 8,980 0.01%	4 720 0.56% 0.21% 9 8,701 0.10% 0.04%	1 744 0.13% 0.21% 2 9,006 0.02%	0 721 0.00% 0.19% 0 8,712 0.00%	0 744 0.00% 0.17% 0 9,063 0.00%
Number of hours with corrections Number of hours % of hours with corrections % of hours with corrections Interval Corrections Number of intervals corrected Number of intervals % of intervals corrected % of intervals corrected Wors Reserved Number of hours reserved	in the month in the month year-to-date in the month in the month in the month year-to-date in the month	2 744 0.27% 0.27% 5 8,983 0.06% 0.06%	0 672 0.00% 0.14% 0 8,101 0.00% 0.03%	1 743 0.13% 0.14% 1 9,026 0.01% 0.02%	0 720 0.00% 0.10% 0 8,745 0.00% 0.02%	6 744 0.81% 0.25% 12 9,004 0.13% 0.04%	0 720 0.00% 0.21% 0 8,712 0.00% 0.03%	0 744 0.00% 0.18% 0 8,968 0.00% 0.03%	1 744 0.13% 0.17% 1 8,980 0.01% 0.03%	4 720 0.56% 0.21% 9 8,701 0.10% 0.04%	1 744 0.13% 0.21% 2 9,006 0.02% 0.03%	0 721 0.00% 0.19% 0 8,712 0.00% 0.03%	0 744 0.00% 0.17% 0 9,063 0.00% 0.03%
Hour Corrections Number of hours with corrections Number of hours % of hours with corrections % of hours with corrections Interval Corrections Number of intervals corrected Number of intervals % of intervals corrected % of intervals corrected Hours Reserved Number of hours reserved Number of hours % of hours reserved	in the month in the month year-to-date in the month in the month in the month year-to-date in the month	2 744 0.27% 0.27% 5 8,983 0.06% 0.06% 4 744 0.54%	0 672 0.00% 0.14% 0 8,101 0.00% 0.03% 0 672 0.00%	1 743 0.13% 0.14% 1 9,026 0.01% 0.02% 6 743 0.81%	0 720 0.00% 0.10% 0 8,745 0.00% 0.02% 17 720 2.36%	6 744 0.81% 0.25% 12 9,004 0.13% 0.04% 20 744 2.69%	0 720 0.00% 0.21% 0 8,712 0.00% 0.03% 9 720 1.25%	0 744 0.00% 0.18% 0 8,968 0.00% 0.03% 0 744 0.00%	1 744 0.13% 0.17% 1 8,980 0.01% 0.03% 5 744 0.67%	4 720 0.56% 0.21% 9 8,701 0.10% 0.04% 10 720 1.39%	1 744 0.13% 0.21% 2 9,006 0.02% 0.03% 4 744 0.54%	0 721 0.00% 0.19% 0 8,712 0.00% 0.03% 8 721 1.11%	0 744 0.00% 0.17% 0 9,063 0.00% 0.03% 9 744 1.21%
Hour Corrections Number of hours with corrections Number of hours % of hours with corrections % of hours with corrections Interval Corrections Number of intervals corrected Number of intervals % of intervals corrected % of intervals corrected Hours Reserved Number of hours reserved Number of hours % of hours reserved % of hours reserved	in the month in the month year-to-date in the month in the month in the month year-to-date in the month year-to-date	2 744 0.27% 0.27% 5 8,983 0.06% 0.06%	0 672 0.00% 0.14% 0 8,101 0.00% 0.03%	1 743 0.13% 0.14% 1 9,026 0.01% 0.02%	0 720 0.00% 0.10% 0 8,745 0.00% 0.02%	6 744 0.81% 0.25% 12 9,004 0.13% 0.04%	0 720 0.00% 0.21% 0 8,712 0.00% 0.03%	0 744 0.00% 0.18% 0 8,968 0.00% 0.03%	1 744 0.13% 0.17% 1 8,980 0.01% 0.03% 5 744	4 720 0.56% 0.21% 9 8,701 0.10% 0.04%	1 744 0.13% 0.21% 2 9,006 0.02% 0.03% 4 744	0 721 0.00% 0.19% 0 8,712 0.00% 0.03%	0 744 0.00% 0.17% 0 9,063 0.00% 0.03%
Hour Corrections Number of hours with corrections Number of hours % of hours with corrections % of hours with corrections Interval Corrections Number of intervals corrected Number of intervals % of intervals corrected % of intervals corrected Hours Reserved Number of hours reserved Number of hours % of hours reserved % of hours reserved Days to Correction *	in the month in the month year-to-date in the month in the month in the month year-to-date in the month year-to-date	2 744 0.27% 0.27% 5 8,983 0.06% 0.06% 4 744 0.54%	0 672 0.00% 0.14% 0 8,101 0.00% 0.03% 0 672 0.00% 0.28%	1 743 0.13% 0.14% 1 9,026 0.01% 0.02% 6 743 0.81% 0.46%	0 720 0.00% 0.10% 0 8,745 0.00% 0.02% 17 720 2.36% 0.94%	6 744 0.81% 0.25% 12 9,004 0.13% 0.04% 20 744 2.69% 1.30%	0 720 0.00% 0.21% 0 8,712 0.00% 0.03% 9 720 1.25% 1.29%	0 744 0.00% 0.18% 0 8,968 0.00% 0.03% 0 744 0.00% 1.10%	1 744 0.13% 0.17% 1 8,980 0.01% 0.03% 5 744 0.67% 1.05%	4 720 0.56% 0.21% 9 8,701 0.10% 0.04% 10 720 1.39% 1.08%	1 744 0.13% 0.21% 2 9,006 0.02% 0.03% 4 744 0.54% 1.03%	0 721 0.00% 0.19% 0 8,712 0.00% 0.03% 8 721 1.11% 1.04%	0 744 0.00% 0.17% 0 9,063 0.00% 0.03% 9 744 1.21% 1.05%
Hour Corrections Number of hours with corrections Number of hours % of hours with corrections % of hours with corrections Interval Corrections Number of intervals corrected Number of intervals % of intervals corrected % of intervals corrected Wo of intervals corrected Hours Reserved Number of hours reserved Number of hours % of hours reserved % of hours reserved More to Correction % of hours reserved Days to Correction Avg. number of days to correction	in the month in the month year-to-date in the month in the month in the month year-to-date in the month year-to-date in the month	2 744 0.27% 0.27% 5 8,983 0.06% 0.06% 4 744 0.54% 0.54%	0 672 0.00% 0.14% 0 8,101 0.00% 0.03% 0 672 0.00% 0.28%	1 743 0.13% 0.14% 1 9,026 0.01% 0.02% 6 743 0.81% 0.46% 2.00	0 720 0.00% 0.10% 0 8,745 0.00% 0.02% 17 720 2.36% 0.94%	6 744 0.81% 0.25% 12 9,004 0.13% 0.04% 20 744 2.69% 1.30%	0 720 0.00% 0.21% 0 8,712 0.00% 0.03% 9 720 1.25% 1.29%	0 744 0.00% 0.18% 0 8,968 0.00% 0.03% 0 744 0.00% 1.10%	1 744 0.13% 0.17% 1 8,980 0.01% 0.03% 5 744 0.67% 1.05%	4 720 0.56% 0.21% 9 8,701 0.10% 0.04% 10 720 1.39% 1.08%	1 744 0.13% 0.21% 2 9,006 0.02% 0.03% 4 744 0.54% 1.03%	0 721 0.00% 0.19% 0 8,712 0.00% 0.03% 8 721 1.11% 1.04%	0 744 0.00% 0.17% 0 9,063 0.00% 0.03% 9 744 1.21% 1.05%
Hour Corrections Number of hours with corrections Number of hours % of hours with corrections % of hours with corrections Interval Corrections Number of intervals corrected Number of intervals % of intervals corrected % of intervals corrected Hours Reserved Number of hours reserved Number of hours % of hours reserved % of hours reserved % of hours reserved Days to Correction Avg. number of days to correction Avg. number of days to correction	in the month in the month year-to-date in the month in the month in the month year-to-date in the month year-to-date	2 744 0.27% 0.27% 5 8,983 0.06% 0.06% 4 744 0.54%	0 672 0.00% 0.14% 0 8,101 0.00% 0.03% 0 672 0.00% 0.28%	1 743 0.13% 0.14% 1 9,026 0.01% 0.02% 6 743 0.81% 0.46%	0 720 0.00% 0.10% 0 8,745 0.00% 0.02% 17 720 2.36% 0.94%	6 744 0.81% 0.25% 12 9,004 0.13% 0.04% 20 744 2.69% 1.30%	0 720 0.00% 0.21% 0 8,712 0.00% 0.03% 9 720 1.25% 1.29%	0 744 0.00% 0.18% 0 8,968 0.00% 0.03% 0 744 0.00% 1.10%	1 744 0.13% 0.17% 1 8,980 0.01% 0.03% 5 744 0.67% 1.05%	4 720 0.56% 0.21% 9 8,701 0.10% 0.04% 10 720 1.39% 1.08%	1 744 0.13% 0.21% 2 9,006 0.02% 0.03% 4 744 0.54% 1.03%	0 721 0.00% 0.19% 0 8,712 0.00% 0.03% 8 721 1.11% 1.04%	0 744 0.00% 0.17% 0 9,063 0.00% 0.03% 9 744 1.21% 1.05%
Number of hours with corrections Number of hours % of hours with corrections % of hours with corrections Mumber of intervals corrected Number of intervals % of intervals corrected % of intervals corrected Mumber of hours reserved Number of hours reserved Number of hours % of hours reserved Number of days to correction Avg. number of days to correction Days Without Corrections	in the month in the month year-to-date in the month in the month in the month year-to-date in the month year-to-date in the month year-to-date	2 744 0.27% 0.27% 5 8,983 0.06% 0.06% 4 744 0.54% 0.54% 1.50 1.50	0 672 0.00% 0.14% 0 8,101 0.00% 0.03% 0 672 0.00% 0.28% 0.00 1.50	1 743 0.13% 0.14% 1 9,026 0.01% 0.02% 6 743 0.81% 0.46% 2.00 1.67	0 720 0.00% 0.10% 0 8,745 0.00% 0.02% 17 720 2.36% 0.94% 0.00 1.67	6 744 0.81% 0.25% 12 9,004 0.13% 0.04% 20 744 2.69% 1.30% 2.00 1.86	0 720 0.00% 0.21% 0 8,712 0.00% 0.03% 9 720 1.25% 1.29% 0.00 1.86	0 744 0.00% 0.18% 0 8,968 0.00% 0.03% 0 744 0.00% 1.10% 0.00 1.86	1 744 0.13% 0.17% 1 8,980 0.01% 0.03% 5 744 0.67% 1.05% 0.00 1.63	4 720 0.56% 0.21% 9 8,701 0.10% 0.04% 10 720 1.39% 1.08% 1.00 1.42	1 744 0.13% 0.21% 2 9,006 0.02% 0.03% 4 744 0.54% 1.03% 1.00 1.38	0 721 0.00% 0.19% 0 8,712 0.00% 0.03% 8 721 1.11% 1.04% 0.00 1.38	0 744 0.00% 0.17% 0 9,063 0.00% 0.03% 9 744 1.21% 1.05% 0.00 1.38
Hour Corrections Number of hours with corrections Number of hours % of hours with corrections % of hours with corrections Interval Corrections Number of intervals corrected Number of intervals % of intervals corrected % of intervals corrected Hours Reserved Number of hours reserved Number of hours % of hours reserved % of hours reserved % of hours reserved Days to Correction Avg. number of days to correction Avg. number of days to correction	in the month in the month year-to-date in the month in the month in the month year-to-date in the month year-to-date in the month	2 744 0.27% 0.27% 5 8,983 0.06% 0.06% 4 744 0.54% 0.54%	0 672 0.00% 0.14% 0 8,101 0.00% 0.03% 0 672 0.00% 0.28%	1 743 0.13% 0.14% 1 9,026 0.01% 0.02% 6 743 0.81% 0.46% 2.00	0 720 0.00% 0.10% 0 8,745 0.00% 0.02% 17 720 2.36% 0.94%	6 744 0.81% 0.25% 12 9,004 0.13% 0.04% 20 744 2.69% 1.30%	0 720 0.00% 0.21% 0 8,712 0.00% 0.03% 9 720 1.25% 1.29%	0 744 0.00% 0.18% 0 8,968 0.00% 0.03% 0 744 0.00% 1.10%	1 744 0.13% 0.17% 1 8,980 0.01% 0.03% 5 744 0.67% 1.05%	4 720 0.56% 0.21% 9 8,701 0.10% 0.04% 10 720 1.39% 1.08%	1 744 0.13% 0.21% 2 9,006 0.02% 0.03% 4 744 0.54% 1.03%	0 721 0.00% 0.19% 0 8,712 0.00% 0.03% 8 721 1.11% 1.04%	0 744 0.00% 0.17% 0 9,063 0.00% 0.03% 9 744 1.21% 1.05%

^{*}Calendar days from reservation date; for June 2018 forward, business days from market date







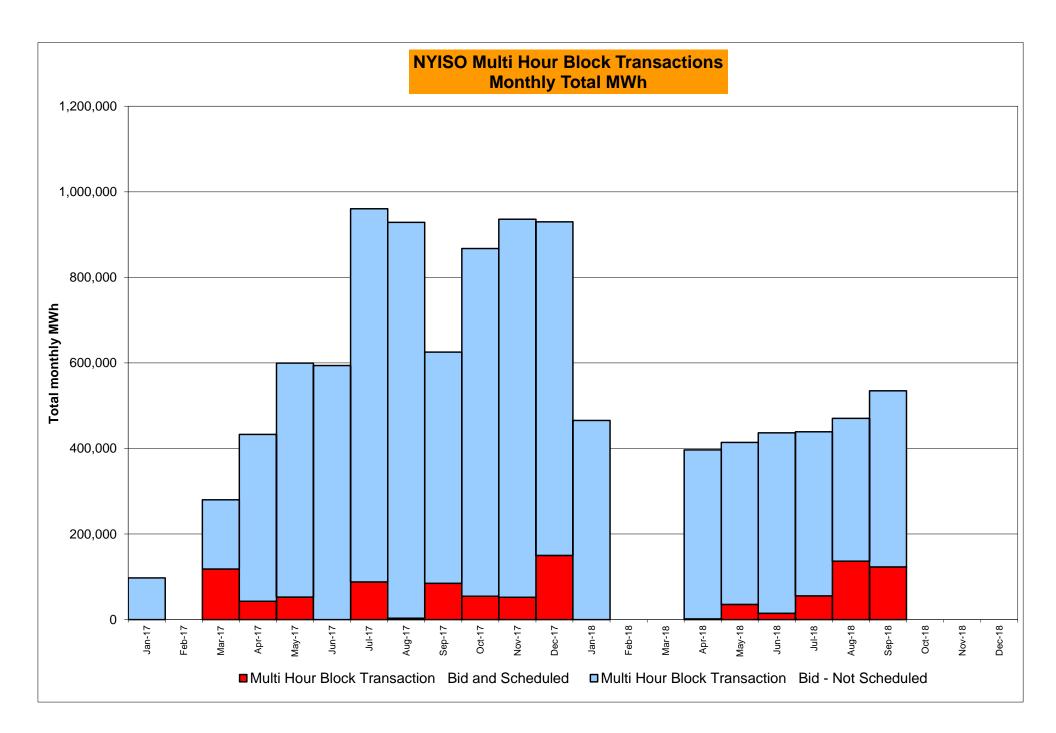


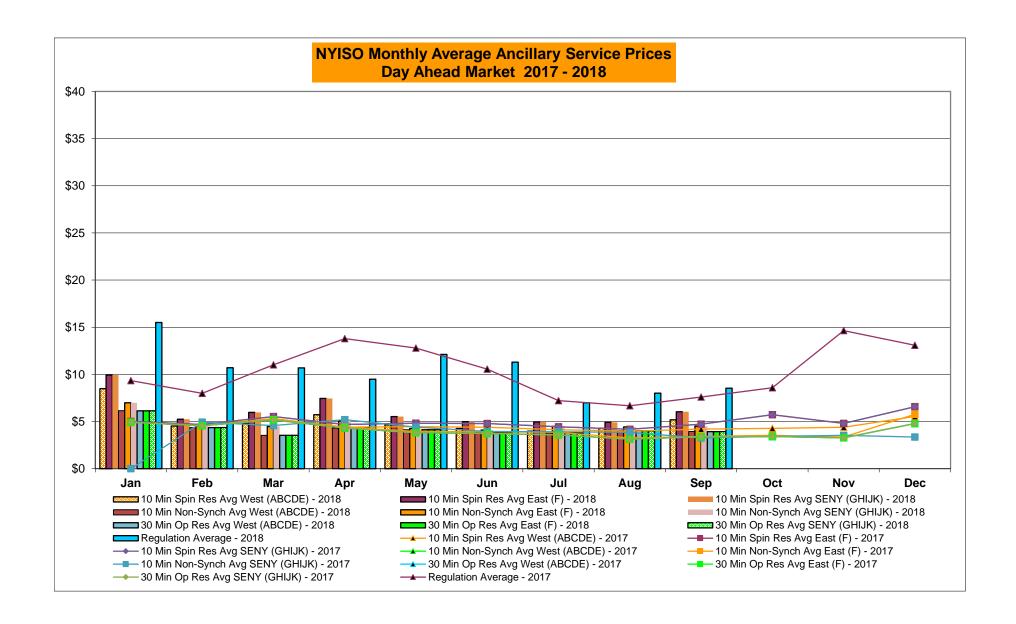
Virtual Load and Supply Zonal Statistics (Average MWh/day) - 2018 Virtual Load Bid Virtual Load Bid Virtual Load Bid **Virtual Supply Bid Virtual Supply Bid Virtual Supply Bid** Not Not Not Not Not Not Scheduled Date Scheduled Scheduled Scheduled Scheduled Date Scheduled Scheduled Scheduled Scheduled Date Scheduled Scheduled Scheduled Zone Zone Zone MHK VL DUNWOD **WEST** Jan-18 4,761 4,241 1,938 427 Jan-18 763 456 2,040 266 Jan-18 1,795 1,509 2,215 620 Feb-18 3,058 1,941 1,478 603 Feb-18 512 130 1,910 269 Feb-18 742 658 5,891 824 Mar-18 7,263 2,535 860 659 Mar-18 569 139 1,896 309 Mar-18 1,367 755 3.530 487 3,433 470 1,047 2,395 333 Apr-18 8,154 926 393 Apr-18 670 173 1,986 Apr-18 1,781 516 3,242 2,052 440 May-18 7,658 4,266 478 May-18 413 95 758 May-18 1,933 183 Jun-18 7,003 4,102 760 681 440 100 3,697 603 Jun-18 2,261 258 2,023 515 Jun-18 Jul-18 6.144 4,151 894 795 Jul-18 740 152 3,340 393 Jul-18 3,884 685 2,764 566 Aug-18 7,058 1,826 720 714 253 4,756 1,343 2,720 997 3,301 Aug-18 3,007 293 <u>Aug-18</u> Sep-18 7,300 3,587 869 527 Sep-18 863 185 2,513 411 Sep-18 2,694 742 3,280 448 Oct-18 Oct-18 Oct-18 Nov-18 Nov-18 Nov-18 Dec-18 Dec-18 Dec-18 GENESE 3,772 CAPITL N.Y.C. Jan-18 554 310 2,739 Jan-18 2,291 1,751 1,887 2,212 Jan-18 4,302 5,885 1,359 704 1.086 Feb-18 525 172 1.723 2.671 Feb-18 1.822 269 1,331 2.799 Feb-18 5.644 4,187 1.181 Mar-18 537 143 2,488 Mar-18 Mar-18 2,346 1,285 1,381 1,731 156 1,330 2,851 4,931 1,727 Apr-18 3,190 Apr-18 587 234 1,047 263 2,032 2,212 1,818 Apr-18 1,743 1,826 2,460 1,376 May-18 405 123 2,353 649 May-18 911 95 1,430 1,303 May-18 5,464 3,912 1,152 1,476 Jun-18 389 100 2,222 563 Jun-18 812 112 1,818 1,336 Jun-18 6,786 2,924 2,210 1.888 Jul-18 476 123 2,913 1,062 Jul-18 869 219 2,818 1,381 Jul-18 9,126 3,514 3,011 1,420 269 3,509 Aug-18 535 2,994 1,264 1,361 242 1,578 Aug-18 11,778 3,421 2,802 1,494 Aug-18 Sep-18 684 294 3,261 716 Sep-18 1,328 373 1,878 1,521 Sep-18 6,762 1,754 2,029 1,501 Oct-18 Oct-18 Oct-18 Nov-18 Nov-18 Nov-18 Dec-18 Dec-18 Dec-18 NORTH 8.259 HUD VL 1,562 5,029 LONGIL Jan-18 274 282 3,265 1.285 7.218 Jan-18 3,335 3.714 1.932 1.622 Jan-18 Feb-18 352 369 7,449 2,777 2,591 3,061 2,605 Feb-18 888 740 4,703 8,761 Feb-18 2,800 Mar-18 249 367 6,995 2,136 Mar-18 845 1,098 5,169 10,837 Mar-18 3,613 3,021 3,308 1,768 7,479 2,505 Apr-18 189 269 1,848 Apr-18 639 973 5,990 9,863 Apr-18 4,649 3,620 1,620 215 4,717 773 11,304 5,128 2,420 1,436 2,03 May-18 79 6,001 May-18 539 3,727 May-18 Jun-18 Jun-18 514 317 5,178 3,657 1,408 573 4,144 8,407 Jun-18 4,621 2,235 1,618 2,440 Jul-18 428 423 5,684 2,542 Jul-18 2,796 550 3,087 5,200 Jul-18 4,610 3,179 1,278 2,775 Aug-18 578 340 5,639 2,650 Aug-18 2.088 476 7,039 4.344 Aug-18 4,112 3,156 3,475 1,715 Sep-18 815 247 6,331 4,123 Sep-18 1,364 576 6,306 4,253 Sep-18 4,881 3,205 3,104 1,556 Oct-18 Oct-18 Oct-18 Nov-18 Nov-18 Nov-18 Dec-18 Dec-18 Dec-18 CENTRL Jan-18 983 434 28,975 647 MILLWD Jan-18 923 988 2,033 757 **NYISO** Jan-18 21,542 20,854 59,437 20,478 Feb-18 595 215 28,161 483 486 337 1,284 1,197 Feb-18 17,423 11,608 58,172 24,075 Feb-18 Mar-18 1,977 208 26,643 Mar-18 720 141 1,144 421 Mar-18 21,217 13,494 53,984 23,855 614 Apr-18 1,753 334 22,490 677 Apr-18 466 526 1.031 163 Apr-18 23,821 13.330 50.864 19.61 May-18 1,033 221 21,769 470 790 140 1,050 188 May-18 24,723 12,074 44,726 23,814 May-18 Jun-18 730 164 28,504 501 Jun-18 938 302 1,223 234 Jun-18 25,903 11,189 53,397 20,825 1,093 273 27,687 1,193 358 31,359 Jul-18 534 Jul-18 1,051 940 Jul-18 14,319 54,416 17,027 Aug-18 1,911 408 26,279 566 Aug-18 1,112 1,580 916 520 Aug-18 36,003 14,790 60,205 16,141 Sep-18 Sep-18 2,648 356 28,114 671 Sep-18 912 813 1,087 403 30,252 12,132 58,770 16,130 Oct-18 Oct-18 Oct-18 Nov-18 Nov-18 Nov-18

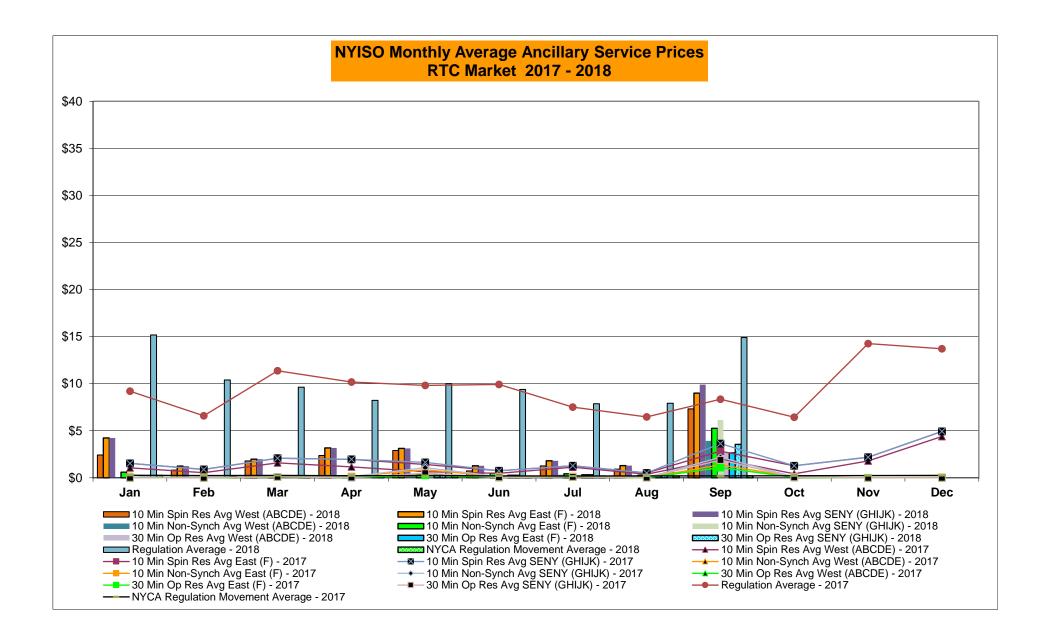
Dec-18

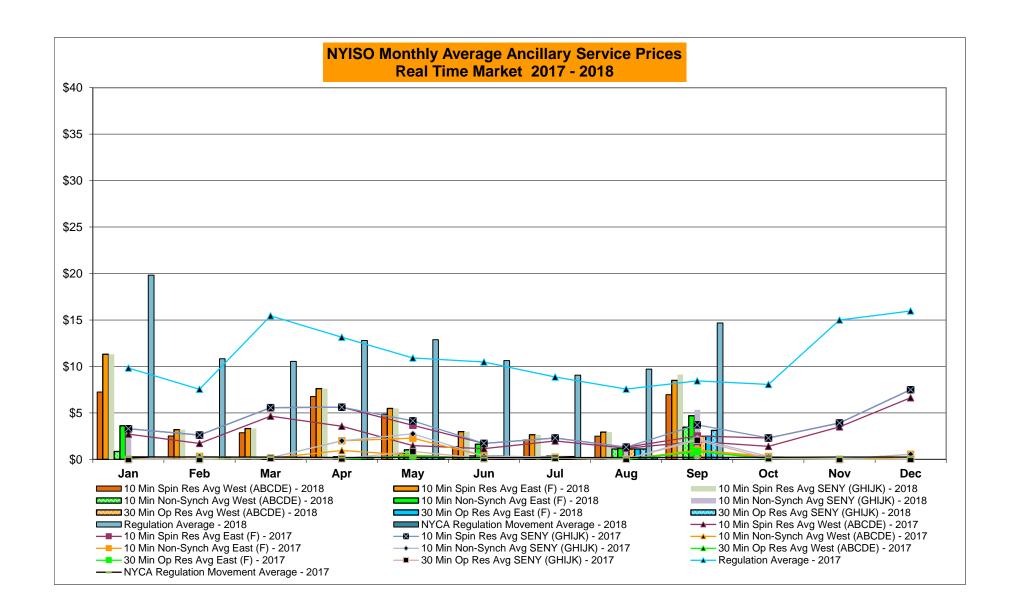
Dec-18

Dec-18





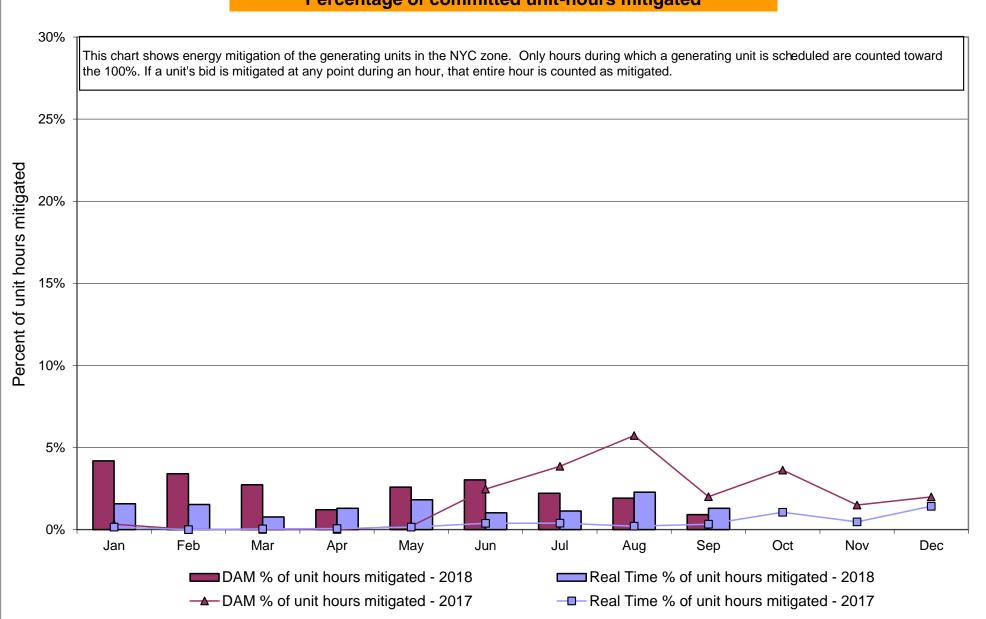


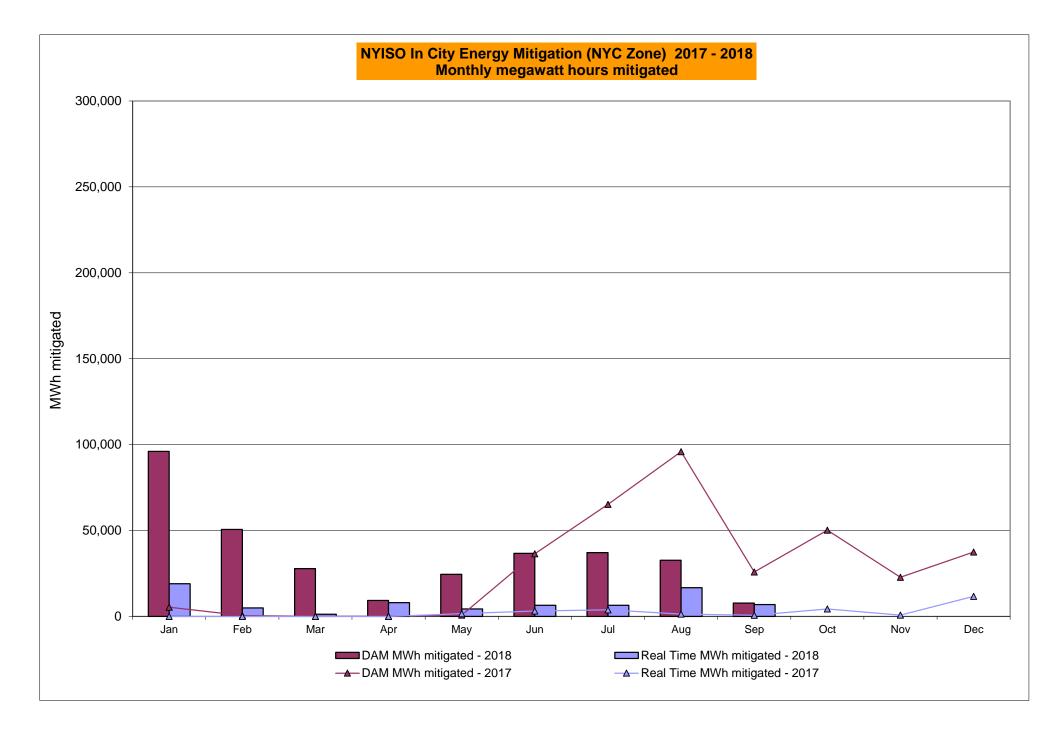


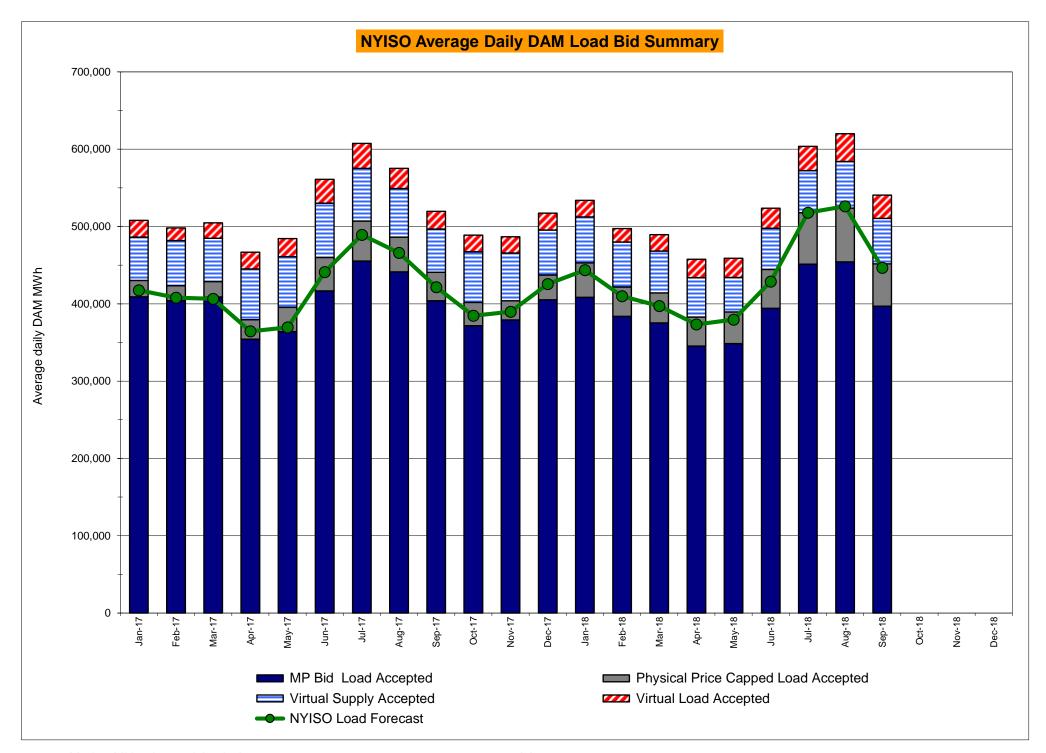
NYISO Markets Ancillary Services Statistics - Unweighted Price (\$/MWH)

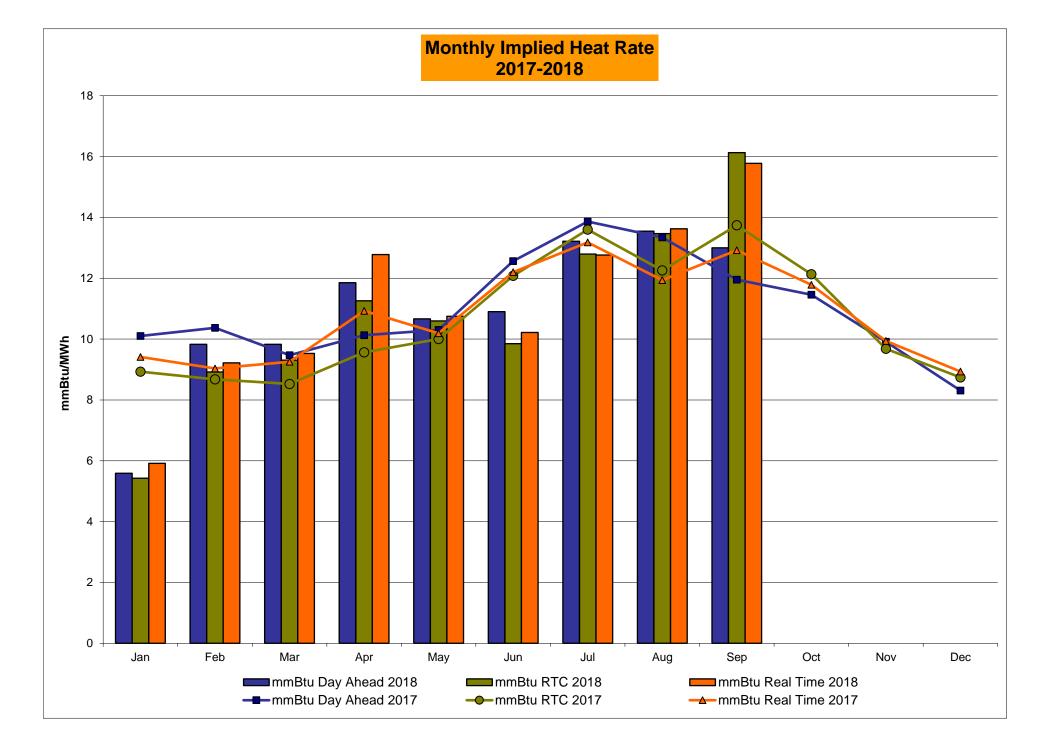
	<u>N 1130 IV</u>	iarkets A	nciliary S	services :	Statistic	s - Unwe	<u>igntea F</u>	<u> 71106 (\$/</u>	<u> </u>			
<u>2018</u>	<u>January</u>	<u>February</u>	March	<u>April</u>	<u>May</u>	<u>June</u>	<u>July</u>	<u>August</u>	September	October	November	<u>December</u>
Day Ahead Market		<u> </u>		<u></u>	<u> </u>	<u></u>	<u> </u>	<u>g</u>	<u></u>			
10 Min Spin SENY (GHIJK)	9.93	5.24	5.97	7.45	5.52	4.98	4.95	4.91	6.04			
10 Min Spin East (F)	9.93	5.24	5.97	7.45	5.52	4.98	4.95	4.91	6.04			
10 Min Spin West (ABCDE)	8.49	4.53	4.78	5.73	4.65	4.26	3.98	4.30	5.18			
10 Min Non Synch SENY (GHIJK)	6.99	4.54	4.48	5.05	4.26	4.09	4.49	4.43	4.51			
10 Min Non Synch East (F)	6.99	4.54	4.48	5.05	4.26	4.09	4.49	4.43	4.51			
10 Min Non Synch West (ABCDE)	6.15	4.36	3.54	4.31	4.13	3.85	3.80	4.03	3.95			
30 Min SENY (GHIJK)	6.14	4.36	3.54	4.31	4.13	3.85	3.79	4.02	3.94			
30 Min East (F)	6.14	4.36	3.54	4.31	4.13	3.85	3.79	4.02	3.94			
30 Min West (ABCDE)	6.14	4.36	3.54	4.31	4.13	3.85	3.79	4.02	3.94			
Regulation	15.51	10.70	10.68	9.49	12.11	11.30	6.99	8.00	8.54			
•	10.01	10.70	10.00	0.40	12.11	11.00	0.00	0.00	0.04			
RTC Market												
10 Min Spin SENY (GHIJK)	4.23	1.24	1.98	3.17	3.13	1.28	1.81	1.29	9.90			
10 Min Spin East (F)	4.23	1.24	1.98	3.17	3.13	1.28	1.81	1.29	9.00			
10 Min Spin West (ABCDE)	2.43	0.82	1.79	2.38	2.91	0.74	1.27	0.93	7.33			
10 Min Non Synch SENY (GHIJK)	0.59	0.03	0.01	0.22	0.42	0.49	0.42	0.27	6.14			
10 Min Non Synch East (F)	0.59	0.03	0.01	0.22	0.42	0.49	0.42	0.27	5.25			
10 Min Non Synch West (ABCDE)	0.08	0.02	0.00	0.00	0.33	0.27	0.33	0.25	3.92			
30 Min SENY (GHIJK)	0.08	0.02	0.00	0.00	0.32	0.27	0.33	0.25	3.55			
30 Min East (F)	0.08	0.02	0.00	0.00	0.32	0.27	0.33	0.25	2.65			
30 Min West (ABCDE)	0.08	0.02	0.00	0.00	0.32	0.27	0.33	0.25	2.65			
Regulation	15.17	10.40	9.63	8.22	10.01	9.39	7.87	7.92	14.90			
NYCA Regulation Movement	0.26	0.21	0.20	0.22	0.19	0.16	0.19	0.19	0.20			
Real Time Market												
	44.04	2.40	2.24	7.60	F 40	2.00	2.65	2.02	9.13			
10 Min Spin SENY (GHIJK)	11.31	3.19	3.31	7.62	5.48	2.98	2.65	2.93				
10 Min Spin East (F)	11.31	3.19	3.31	7.62	5.48	2.98	2.65	2.93	8.50			
10 Min Spin West (ABCDE)	7.24	2.52	2.86	6.77	4.86	1.37	2.10	2.50	6.96			
10 Min Non Synch SENY (GHIJK)	3.61	0.01	0.19	0.28	1.03	1.63	0.35	1.16	5.33			
10 Min Non Synch East (F)	3.61	0.01	0.19	0.28	1.03	1.63	0.35	1.16	4.70			
10 Min Non Synch West (ABCDE)	0.85	0.00	0.00	0.00	0.57	0.37	0.29	1.12	3.47			
30 Min SENY (GHIJK)	0.13	0.00	0.00	0.00	0.37	0.37	0.29	1.12	3.11			
30 Min East (F)	0.13	0.00	0.00	0.00	0.37	0.37	0.29	1.12	2.48			
30 Min West (ABCDE)	0.13	0.00	0.00	0.00	0.37	0.37	0.29	1.12	2.48			
Regulation	19.82	10.82	10.54	12.80	12.88	10.62	9.06	9.71	14.67			
NYCA Regulation Movement	0.24	0.21	0.20	0.21	0.17	0.15	0.18	0.18	0.20			
3		· ·	00	· · · ·								
•												
<u>2017</u>	<u>January</u>	<u>February</u>	<u>March</u>	<u>April</u>	<u>May</u>	<u>June</u>	<u>July</u>	August	September	<u>October</u>	November	<u>December</u>
2017 Day Ahead Market	<u>January</u>	<u>February</u>	<u>March</u>	<u>April</u>	<u>May</u>	<u>June</u>	<u>July</u>	<u>August</u>	<u>September</u>			
2017 Day Ahead Market 10 Min Spin SENY (GHIJK)	<u>January</u> 5.01	February 5.38	<u>March</u> 5.04	<u>April</u> 6.31	<u>May</u> 4.93	<u>June</u> 4.62	<u>July</u> 6.41	<u>August</u> 7.12	September 5.57	5.37	4.83	4.89
2017 Day Ahead Market 10 Min Spin SENY (GHIJK) 10 Min Spin East (F)	<u>January</u> 5.01 5.01	<u>February</u> 5.38 5.38	<u>March</u> 5.04 5.04	<u>April</u> 6.31 6.31	<u>May</u> 4.93 4.93	<u>June</u> 4.62 4.62	<u>July</u> 6.41 6.41	August 7.12 7.12	<u>September</u> 5.57 5.57	5.37 5.37	4.83 4.83	4.89 4.89
2017 Day Ahead Market 10 Min Spin SENY (GHIJK) 10 Min Spin East (F) 10 Min Spin West (ABCDE)	<u>January</u> 5.01 5.01 4.94	February 5.38 5.38 5.25	March 5.04 5.04 4.84	<u>April</u> 6.31 6.31 5.60	May 4.93 4.93 4.77	<u>June</u> 4.62 4.62 4.52	<u>July</u> 6.41 6.41 5.78	August 7.12 7.12 6.20	<u>September</u> 5.57 5.57 5.14	5.37 5.37 4.89	4.83 4.83 4.50	4.89 4.89 4.73
2017 Day Ahead Market 10 Min Spin SENY (GHIJK) 10 Min Spin East (F) 10 Min Spin West (ABCDE) 10 Min Non Synch SENY (GHIJK)	<u>January</u> 5.01 5.01 4.94 4.94	5.38 5.38 5.25 5.25	5.04 5.04 4.84 4.88	<u>April</u> 6.31 6.31 5.60 5.80	May 4.93 4.93 4.77 4.83	June 4.62 4.62 4.52 4.36	July 6.41 6.41 5.78 6.34	7.12 7.12 6.20 7.07	<u>September</u> 5.57 5.57 5.14 5.52	5.37 5.37 4.89 5.09	4.83 4.83 4.50 4.43	4.89 4.89 4.73 4.49
2017 Day Ahead Market 10 Min Spin SENY (GHIJK) 10 Min Spin East (F) 10 Min Spin West (ABCDE) 10 Min Non Synch SENY (GHIJK) 10 Min Non Synch East (F)	January 5.01 5.01 4.94 4.94 4.94	5.38 5.38 5.25 5.25 5.25	5.04 5.04 4.84 4.88 4.88	April 6.31 6.31 5.60 5.80 5.80	May 4.93 4.93 4.77 4.83 4.83	June 4.62 4.62 4.52 4.36 4.36	July 6.41 6.41 5.78 6.34 6.34	7.12 7.12 7.12 6.20 7.07 7.07	<u>September</u> 5.57 5.57 5.14 5.52 5.52	5.37 5.37 4.89 5.09 5.09	4.83 4.83 4.50 4.43 4.43	4.89 4.89 4.73 4.49 4.49
2017 Day Ahead Market 10 Min Spin SENY (GHIJK) 10 Min Spin East (F) 10 Min Spin West (ABCDE) 10 Min Non Synch SENY (GHIJK) 10 Min Non Synch East (F) 10 Min Non Synch West (ABCDE)	January 5.01 5.01 4.94 4.94 4.94 4.92	5.38 5.38 5.25 5.25 5.25 5.25 5.25	5.04 5.04 4.84 4.88 4.88 4.88	April 6.31 6.31 5.60 5.80 5.80 5.58	May 4.93 4.93 4.77 4.83 4.83 4.68	June 4.62 4.62 4.52 4.36 4.36 4.32	July 6.41 6.41 5.78 6.34 6.34 5.72	7.12 7.12 6.20 7.07 7.07 6.15	5.57 5.57 5.14 5.52 5.52 5.52 5.10	5.37 5.37 4.89 5.09 5.09 4.82	4.83 4.83 4.50 4.43 4.43 4.39	4.89 4.89 4.73 4.49 4.49 4.43
2017 Day Ahead Market 10 Min Spin SENY (GHIJK) 10 Min Spin East (F) 10 Min Spin West (ABCDE) 10 Min Non Synch SENY (GHIJK) 10 Min Non Synch East (F) 10 Min Non Synch West (ABCDE) 30 Min SENY (GHIJK)	January 5.01 5.01 4.94 4.94 4.94 4.92 4.92	5.38 5.38 5.25 5.25 5.25 5.25 5.20 5.20	5.04 5.04 4.84 4.88 4.88 4.84 4.84	April 6.31 6.31 5.60 5.80 5.80 5.58	May 4.93 4.93 4.77 4.83 4.83 4.68 4.67	June 4.62 4.62 4.52 4.36 4.36 4.32 4.32	July 6.41 6.41 5.78 6.34 6.34 5.72 5.70	7.12 7.12 6.20 7.07 7.07 6.15 6.15	5.57 5.57 5.14 5.52 5.52 5.10 5.10	5.37 5.37 4.89 5.09 5.09 4.82 4.82	4.83 4.83 4.50 4.43 4.43 4.39 4.39	4.89 4.89 4.73 4.49 4.43 4.43
2017 Day Ahead Market 10 Min Spin SENY (GHIJK) 10 Min Spin East (F) 10 Min Spin West (ABCDE) 10 Min Non Synch SENY (GHIJK) 10 Min Non Synch East (F) 10 Min Non Synch West (ABCDE) 30 Min SENY (GHIJK) 30 Min East (F)	January 5.01 5.01 4.94 4.94 4.92 4.92 4.92	5.38 5.38 5.25 5.25 5.25 5.20 5.20 5.20	5.04 5.04 4.84 4.88 4.88 4.84 4.84	April 6.31 6.31 5.60 5.80 5.58 5.58 5.58	May 4.93 4.93 4.77 4.83 4.83 4.68 4.67	June 4.62 4.62 4.52 4.36 4.36 4.32 4.32 4.32	July 6.41 6.41 5.78 6.34 6.34 5.72 5.70	7.12 7.12 6.20 7.07 7.07 6.15 6.15 6.15	5.57 5.57 5.14 5.52 5.52 5.10 5.10 5.10	5.37 5.37 4.89 5.09 5.09 4.82 4.82 4.82	4.83 4.83 4.50 4.43 4.43 4.39 4.39	4.89 4.89 4.73 4.49 4.43 4.43 4.43
2017 Day Ahead Market 10 Min Spin SENY (GHIJK) 10 Min Spin East (F) 10 Min Spin West (ABCDE) 10 Min Non Synch SENY (GHIJK) 10 Min Non Synch East (F) 10 Min Non Synch West (ABCDE) 30 Min SENY (GHIJK)	5.01 5.01 4.94 4.94 4.94 4.92 4.92 4.92 4.92	5.38 5.38 5.25 5.25 5.25 5.20 5.20 5.20 5.20	5.04 5.04 4.84 4.88 4.88 4.84 4.84 4.84	April 6.31 6.31 5.60 5.80 5.58 5.58 5.58 5.58	May 4.93 4.93 4.77 4.83 4.83 4.68 4.67 4.67	June 4.62 4.62 4.52 4.36 4.36 4.32 4.32 4.32 4.32	July 6.41 6.41 5.78 6.34 6.34 5.72 5.70 5.70	7.12 7.12 6.20 7.07 7.07 6.15 6.15 6.15 6.15	5.57 5.57 5.57 5.14 5.52 5.52 5.10 5.10 5.10	5.37 5.37 4.89 5.09 5.09 4.82 4.82 4.82 4.82	4.83 4.83 4.50 4.43 4.43 4.39 4.39 4.39 4.39	4.89 4.89 4.73 4.49 4.49 4.43 4.43 4.43
2017 Day Ahead Market 10 Min Spin SENY (GHIJK) 10 Min Spin East (F) 10 Min Spin West (ABCDE) 10 Min Non Synch SENY (GHIJK) 10 Min Non Synch East (F) 10 Min Non Synch West (ABCDE) 30 Min SENY (GHIJK) 30 Min East (F)	January 5.01 5.01 4.94 4.94 4.92 4.92 4.92	5.38 5.38 5.25 5.25 5.25 5.20 5.20 5.20	5.04 5.04 4.84 4.88 4.88 4.84 4.84	April 6.31 6.31 5.60 5.80 5.58 5.58 5.58	May 4.93 4.93 4.77 4.83 4.83 4.68 4.67	June 4.62 4.62 4.52 4.36 4.36 4.32 4.32 4.32	July 6.41 6.41 5.78 6.34 6.34 5.72 5.70	7.12 7.12 6.20 7.07 7.07 6.15 6.15 6.15	5.57 5.57 5.14 5.52 5.52 5.10 5.10 5.10	5.37 5.37 4.89 5.09 5.09 4.82 4.82 4.82	4.83 4.83 4.50 4.43 4.43 4.39 4.39	4.89 4.89 4.73 4.49 4.43 4.43 4.43
2017 Day Ahead Market 10 Min Spin SENY (GHIJK) 10 Min Spin East (F) 10 Min Spin West (ABCDE) 10 Min Non Synch SENY (GHIJK) 10 Min Non Synch East (F) 10 Min Non Synch West (ABCDE) 30 Min SENY (GHIJK) 30 Min East (F) 30 Min East (F) Regulation	5.01 5.01 4.94 4.94 4.94 4.92 4.92 4.92 4.92	5.38 5.38 5.25 5.25 5.25 5.20 5.20 5.20 5.20	5.04 5.04 4.84 4.88 4.88 4.84 4.84 4.84	April 6.31 6.31 5.60 5.80 5.58 5.58 5.58 5.58	May 4.93 4.93 4.77 4.83 4.83 4.68 4.67 4.67	June 4.62 4.62 4.52 4.36 4.36 4.32 4.32 4.32 4.32	July 6.41 6.41 5.78 6.34 6.34 5.72 5.70 5.70	7.12 7.12 6.20 7.07 7.07 6.15 6.15 6.15 6.15	5.57 5.57 5.57 5.14 5.52 5.52 5.10 5.10 5.10	5.37 5.37 4.89 5.09 5.09 4.82 4.82 4.82 4.82	4.83 4.83 4.50 4.43 4.43 4.39 4.39 4.39 4.39	4.89 4.89 4.73 4.49 4.49 4.43 4.43 4.43
2017 Day Ahead Market 10 Min Spin SENY (GHIJK) 10 Min Spin East (F) 10 Min Spin West (ABCDE) 10 Min Non Synch SENY (GHIJK) 10 Min Non Synch East (F) 10 Min Non Synch West (ABCDE) 30 Min SENY (GHIJK) 30 Min SENY (GHIJK) 30 Min East (F) 30 Min West (ABCDE) Regulation RTC Market	5.01 5.01 4.94 4.94 4.92 4.92 4.92 4.92 4.92 9.34	5.38 5.38 5.25 5.25 5.25 5.20 5.20 5.20 5.20 8.19	5.04 5.04 4.84 4.88 4.88 4.84 4.84 4.84 8.05	April 6.31 6.31 5.60 5.80 5.58 5.58 5.58 5.58 7.93	May 4.93 4.93 4.77 4.83 4.83 4.68 4.67 4.67 6.11	June 4.62 4.62 4.52 4.36 4.36 4.32 4.32 4.32 4.32 7.00	July 6.41 6.41 5.78 6.34 6.34 5.72 5.70 5.70 8.19	7.12 7.12 6.20 7.07 7.07 6.15 6.15 6.15 8.61	5.57 5.57 5.14 5.52 5.52 5.10 5.10 5.10 7.00	5.37 5.37 4.89 5.09 5.09 4.82 4.82 4.82 4.82 8.57	4.83 4.83 4.50 4.43 4.39 4.39 4.39 4.39 7.77	4.89 4.89 4.73 4.49 4.49 4.43 4.43 4.43 13.80
2017 Day Ahead Market 10 Min Spin SENY (GHIJK) 10 Min Spin East (F) 10 Min Spin West (ABCDE) 10 Min Non Synch SENY (GHIJK) 10 Min Non Synch East (F) 10 Min Non Synch West (ABCDE) 30 Min SENY (GHIJK) 30 Min East (F) 30 Min West (ABCDE) Regulation RTC Market 10 Min Spin SENY (GHIJK)	5.01 5.01 4.94 4.94 4.92 4.92 4.92 4.92 9.34	5.38 5.38 5.25 5.25 5.25 5.20 5.20 5.20 5.20 8.19	5.04 5.04 4.84 4.88 4.88 4.84 4.84 4.84 8.05	April 6.31 6.31 5.60 5.80 5.58 5.58 5.58 7.93	May 4.93 4.93 4.77 4.83 4.83 4.68 4.67 4.67 6.11	June 4.62 4.62 4.52 4.36 4.36 4.32 4.32 4.32 7.00	July 6.41 6.41 5.78 6.34 6.34 5.72 5.70 5.70 5.70 8.19	7.12 7.12 6.20 7.07 7.07 6.15 6.15 6.15 8.61 7.26	5.57 5.57 5.57 5.14 5.52 5.52 5.10 5.10 5.10 7.00	5.37 5.37 4.89 5.09 5.09 4.82 4.82 4.82 4.82 8.57	4.83 4.83 4.50 4.43 4.43 4.39 4.39 4.39 7.77	4.89 4.89 4.73 4.49 4.43 4.43 4.43 4.43 13.80
2017 Day Ahead Market 10 Min Spin SENY (GHIJK) 10 Min Spin East (F) 10 Min Spin West (ABCDE) 10 Min Non Synch SENY (GHIJK) 10 Min Non Synch East (F) 10 Min Non Synch West (ABCDE) 30 Min SENY (GHIJK) 30 Min East (F) 30 Min West (ABCDE) Regulation RTC Market 10 Min Spin SENY (GHIJK) 10 Min Spin East (F)	January 5.01 5.01 4.94 4.94 4.92 4.92 4.92 4.92 9.34 1.53 1.53	5.38 5.38 5.25 5.25 5.25 5.20 5.20 5.20 5.20 8.19	5.04 5.04 4.84 4.88 4.88 4.84 4.84 4.84 8.05	April 6.31 6.31 5.60 5.80 5.58 5.58 5.58 7.93	May 4.93 4.93 4.77 4.83 4.83 4.68 4.67 4.67 4.67 6.11	June 4.62 4.62 4.52 4.36 4.36 4.32 4.32 4.32 7.00 0.49 0.46	July 6.41 6.41 5.78 6.34 6.34 5.72 5.70 5.70 5.70 8.19	7.12 7.12 6.20 7.07 7.07 6.15 6.15 6.15 8.61 7.26 6.88	5.57 5.57 5.57 5.14 5.52 5.52 5.10 5.10 5.10 7.00	5.37 5.37 4.89 5.09 5.09 4.82 4.82 4.82 4.82 8.57	4.83 4.83 4.50 4.43 4.43 4.39 4.39 4.39 7.77	4.89 4.89 4.73 4.49 4.43 4.43 4.43 13.80
Day Ahead Market 10 Min Spin SENY (GHIJK) 10 Min Spin East (F) 10 Min Spin West (ABCDE) 10 Min Non Synch SENY (GHIJK) 10 Min Non Synch East (F) 10 Min Non Synch West (ABCDE) 30 Min SENY (GHIJK) 30 Min East (F) 30 Min West (ABCDE) Regulation RTC Market 10 Min Spin SENY (GHIJK) 10 Min Spin East (F) 10 Min Spin West (ABCDE)	5.01 5.01 4.94 4.94 4.92 4.92 4.92 4.92 4.92 9.34	5.38 5.38 5.25 5.25 5.25 5.20 5.20 5.20 5.20 8.19	5.04 5.04 4.84 4.88 4.84 4.84 4.84 4.84 8.05	April 6.31 6.31 5.60 5.80 5.58 5.58 5.58 7.93 1.81 1.81 0.95	May 4.93 4.93 4.77 4.83 4.83 4.68 4.67 4.67 4.67 6.11 0.43 0.43 0.23	June 4.62 4.62 4.52 4.36 4.36 4.32 4.32 4.32 7.00 0.49 0.46 0.24	July 6.41 6.41 5.78 6.34 6.34 5.72 5.70 5.70 5.70 2.79 2.77 1.72	7.12 7.12 6.20 7.07 7.07 6.15 6.15 6.15 6.15 7.26 6.88 4.80	5.57 5.57 5.14 5.52 5.52 5.10 5.10 5.10 7.00	5.37 5.37 4.89 5.09 5.09 4.82 4.82 4.82 4.82 9.57	4.83 4.83 4.50 4.43 4.43 4.39 4.39 4.39 7.77	4.89 4.89 4.73 4.49 4.43 4.43 4.43 13.80 1.92 1.92 1.14
Day Ahead Market 10 Min Spin SENY (GHIJK) 10 Min Spin East (F) 10 Min Spin West (ABCDE) 10 Min Non Synch SENY (GHIJK) 10 Min Non Synch East (F) 10 Min Non Synch West (ABCDE) 30 Min SENY (GHIJK) 30 Min East (F) 30 Min West (ABCDE) Regulation RTC Market 10 Min Spin SENY (GHIJK) 10 Min Spin East (F) 10 Min Spin West (ABCDE) 10 Min Spin West (ABCDE)	5.01 5.01 4.94 4.94 4.92 4.92 4.92 4.92 9.34 1.53 1.53 1.06 0.06	5.38 5.38 5.25 5.25 5.25 5.20 5.20 5.20 5.20 8.19 0.59 0.59 0.26 0.00	5.04 5.04 4.84 4.88 4.88 4.84 4.84 4.84 8.05 0.71 0.71 0.08 0.17	April 6.31 6.31 5.60 5.80 5.58 5.58 5.58 5.58 7.93 1.81 1.81 0.95 0.14	May 4.93 4.93 4.77 4.83 4.83 4.68 4.67 4.67 4.67 6.11 0.43 0.43 0.23 0.05	June 4.62 4.62 4.52 4.36 4.36 4.32 4.32 4.32 7.00 0.49 0.46 0.24 0.05	July 6.41 6.41 5.78 6.34 6.34 5.72 5.70 5.70 5.70 8.19 2.79 2.77 1.72 1.89	7.12 7.12 6.20 7.07 7.07 6.15 6.15 6.15 8.61 7.26 6.88 4.80 6.06	5.57 5.57 5.57 5.14 5.52 5.52 5.10 5.10 5.10 7.00 0.61 0.61 0.30 0.21	5.37 5.37 4.89 5.09 5.09 4.82 4.82 4.82 4.82 9.57	4.83 4.83 4.50 4.43 4.43 4.39 4.39 4.39 7.77	4.89 4.89 4.73 4.49 4.43 4.43 4.43 13.80 1.92 1.92 1.14 0.00
Day Ahead Market 10 Min Spin SENY (GHIJK) 10 Min Spin East (F) 10 Min Spin West (ABCDE) 10 Min Non Synch SENY (GHIJK) 10 Min Non Synch East (F) 10 Min Non Synch West (ABCDE) 30 Min SENY (GHIJK) 30 Min East (F) 30 Min West (ABCDE) Regulation RTC Market 10 Min Spin SENY (GHIJK) 10 Min Spin East (F) 10 Min Spin West (ABCDE) 10 Min Spin West (ABCDE) 10 Min Spin West (ABCDE) 10 Min Non Synch SENY (GHIJK) 10 Min Non Synch SENY (GHIJK)	5.01 5.01 4.94 4.94 4.92 4.92 4.92 4.92 9.34 1.53 1.53 1.06 0.06 0.06	5.38 5.38 5.25 5.25 5.25 5.20 5.20 5.20 5.20 8.19 0.59 0.59 0.26 0.00 0.00	5.04 5.04 4.84 4.88 4.88 4.84 4.84 4.84 8.05 0.71 0.71 0.08 0.17 0.17	April 6.31 6.31 5.60 5.80 5.80 5.58 5.58 5.58 7.93 1.81 1.81 0.95 0.14 0.14	May 4.93 4.93 4.77 4.83 4.83 4.68 4.67 4.67 6.11 0.43 0.43 0.23 0.05 0.05	June 4.62 4.62 4.52 4.36 4.36 4.32 4.32 4.32 7.00 0.49 0.46 0.24 0.05 0.02	July 6.41 6.41 5.78 6.34 6.34 5.72 5.70 5.70 5.70 8.19 2.79 2.77 1.72 1.89 1.87	7.12 7.12 6.20 7.07 7.07 6.15 6.15 6.15 8.61 7.26 6.88 4.80 6.06 5.67	5.57 5.57 5.57 5.14 5.52 5.52 5.10 5.10 5.10 7.00 0.61 0.61 0.30 0.21	5.37 5.37 4.89 5.09 5.09 4.82 4.82 4.82 4.82 8.57 0.99 0.99 0.29 0.09	4.83 4.83 4.50 4.43 4.43 4.39 4.39 4.39 7.77 1.05 1.05 0.82 0.00 0.00	4.89 4.89 4.73 4.49 4.43 4.43 4.43 13.80 1.92 1.92 1.14 0.00 0.00
2017 Day Ahead Market 10 Min Spin SENY (GHIJK) 10 Min Spin East (F) 10 Min Spin West (ABCDE) 10 Min Non Synch SENY (GHIJK) 10 Min Non Synch East (F) 10 Min Non Synch West (ABCDE) 30 Min SENY (GHIJK) 30 Min East (F) 30 Min West (ABCDE) Regulation RTC Market 10 Min Spin SENY (GHIJK) 10 Min Spin East (F) 10 Min Spin West (ABCDE) 10 Min Spin West (ABCDE) 10 Min Non Synch SENY (GHIJK) 10 Min Non Synch SENY (GHIJK)	5.01 5.01 4.94 4.94 4.94 4.92 4.92 4.92 4.92 9.34 1.53 1.53 1.06 0.06 0.06 0.00	5.38 5.38 5.25 5.25 5.25 5.20 5.20 5.20 5.20 8.19 0.59 0.59 0.59 0.26 0.00 0.00 0.00	5.04 5.04 4.84 4.88 4.88 4.84 4.84 4.84 8.05 0.71 0.71 0.08 0.17 0.17 0.00	April 6.31 6.31 5.60 5.80 5.80 5.58 5.58 5.58 7.93 1.81 1.81 0.95 0.14 0.14	May 4.93 4.93 4.77 4.83 4.83 4.68 4.67 4.67 6.11 0.43 0.43 0.23 0.05 0.05 0.04	June 4.62 4.62 4.52 4.36 4.36 4.32 4.32 4.32 7.00 0.49 0.46 0.24 0.05 0.02 0.02	July 6.41 6.41 5.78 6.34 6.34 5.72 5.70 5.70 5.70 8.19 2.79 2.77 1.72 1.89 1.87 1.18	7.12 7.12 6.20 7.07 7.07 6.15 6.15 6.15 8.61 7.26 6.88 4.80 6.06 5.67 3.80	5.57 5.57 5.57 5.14 5.52 5.52 5.10 5.10 5.10 7.00 0.61 0.61 0.30 0.21 0.21 0.16	5.37 5.37 4.89 5.09 5.09 4.82 4.82 4.82 4.82 8.57 0.99 0.99 0.29 0.09 0.09	4.83 4.83 4.50 4.43 4.43 4.39 4.39 4.39 7.77 1.05 1.05 0.82 0.00 0.00	4.89 4.89 4.73 4.49 4.43 4.43 4.43 13.80 1.92 1.92 1.14 0.00 0.00 0.00
2017 Day Ahead Market 10 Min Spin SENY (GHIJK) 10 Min Spin East (F) 10 Min Spin West (ABCDE) 10 Min Non Synch SENY (GHIJK) 10 Min Non Synch East (F) 10 Min Non Synch West (ABCDE) 30 Min SENY (GHIJK) 30 Min East (F) 30 Min West (ABCDE) Regulation RTC Market 10 Min Spin SENY (GHIJK) 10 Min Spin East (F) 10 Min Spin West (ABCDE) 10 Min Spin West (ABCDE) 10 Min Non Synch SENY (GHIJK) 10 Min Non Synch SENY (GHIJK) 10 Min Non Synch West (ABCDE) 30 Min SENY (GHIJK)	5.01 5.01 4.94 4.94 4.94 4.92 4.92 4.92 4.92 9.34 1.53 1.53 1.06 0.06 0.06 0.00 0.00	5.38 5.38 5.25 5.25 5.25 5.20 5.20 5.20 5.20 8.19 0.59 0.59 0.26 0.00 0.00 0.00 0.00	5.04 5.04 4.84 4.88 4.88 4.84 4.84 4.84 8.05 0.71 0.71 0.08 0.17 0.17 0.00 0.00	April 6.31 6.31 5.60 5.80 5.80 5.58 5.58 5.58 7.93 1.81 1.81 0.95 0.14 0.14 0.14	May 4.93 4.93 4.77 4.83 4.83 4.68 4.67 4.67 6.11 0.43 0.43 0.23 0.05 0.05 0.04 0.04	June 4.62 4.62 4.52 4.36 4.36 4.32 4.32 4.32 7.00 0.49 0.46 0.24 0.05 0.02 0.02 0.04	July 6.41 6.41 5.78 6.34 6.34 5.72 5.70 5.70 5.70 8.19 2.79 2.77 1.72 1.89 1.87 1.18 0.94	7.12 7.12 6.20 7.07 7.07 6.15 6.15 6.15 8.61 7.26 6.88 4.80 6.06 5.67 3.80 3.65	5.57 5.57 5.57 5.14 5.52 5.52 5.10 5.10 5.10 7.00 0.61 0.61 0.30 0.21 0.21 0.16 0.15	5.37 5.37 4.89 5.09 5.09 4.82 4.82 4.82 4.82 9.57 0.99 0.99 0.29 0.09 0.09 0.08	4.83 4.83 4.50 4.43 4.43 4.39 4.39 4.39 7.77 1.05 1.05 0.82 0.00 0.00 0.00	4.89 4.89 4.73 4.49 4.43 4.43 4.43 13.80 1.92 1.92 1.14 0.00 0.00 0.00 0.00
Day Ahead Market 10 Min Spin SENY (GHIJK) 10 Min Spin East (F) 10 Min Spin West (ABCDE) 10 Min Non Synch SENY (GHIJK) 10 Min Non Synch East (F) 10 Min Non Synch West (ABCDE) 30 Min SENY (GHIJK) 30 Min East (F) 30 Min West (ABCDE) Regulation RTC Market 10 Min Spin SENY (GHIJK) 10 Min Spin East (F) 10 Min Spin West (ABCDE) 10 Min Spin West (ABCDE) 10 Min Non Synch SENY (GHIJK) 10 Min Non Synch SENY (GHIJK) 10 Min Non Synch East (F) 10 Min Non Synch West (ABCDE) 30 Min SENY (GHIJK) 30 Min SENY (GHIJK)	5.01 5.01 4.94 4.94 4.92 4.92 4.92 4.92 9.34 1.53 1.53 1.06 0.06 0.06 0.00 0.00	5.38 5.38 5.25 5.25 5.25 5.20 5.20 5.20 5.20 8.19 0.59 0.59 0.26 0.00 0.00 0.00 0.00 0.00	5.04 5.04 4.84 4.88 4.88 4.84 4.84 4.84 8.05 0.71 0.71 0.08 0.17 0.07 0.00 0.00	April 6.31 6.31 5.60 5.80 5.58 5.58 5.58 5.58 7.93 1.81 1.81 0.95 0.14 0.14 0.14 0.14 0.14	May 4.93 4.93 4.77 4.83 4.83 4.68 4.67 4.67 4.67 6.11 0.43 0.43 0.23 0.05 0.05 0.04 0.04 0.04	June 4.62 4.62 4.52 4.36 4.36 4.32 4.32 4.32 7.00 0.49 0.46 0.24 0.05 0.02 0.02 0.04 0.02	July 6.41 6.41 5.78 6.34 6.34 5.72 5.70 5.70 5.70 8.19 2.79 2.77 1.72 1.89 1.87 1.18 0.94 0.93	7.12 7.12 6.20 7.07 7.07 6.15 6.15 6.15 8.61 7.26 6.88 4.80 6.06 5.67 3.80 3.65 3.27	5.57 5.57 5.57 5.14 5.52 5.52 5.10 5.10 5.10 7.00 0.61 0.61 0.30 0.21 0.21 0.16 0.15	5.37 5.37 4.89 5.09 5.09 4.82 4.82 4.82 4.82 8.57 0.99 0.99 0.29 0.09 0.09 0.08	4.83 4.83 4.50 4.43 4.43 4.39 4.39 4.39 7.77 1.05 1.05 0.82 0.00 0.00 0.00 0.00	4.89 4.89 4.73 4.49 4.43 4.43 4.43 13.80 1.92 1.92 1.14 0.00 0.00 0.00 0.00 0.00
Day Ahead Market 10 Min Spin SENY (GHIJK) 10 Min Spin East (F) 10 Min Spin West (ABCDE) 10 Min Non Synch SENY (GHIJK) 10 Min Non Synch East (F) 10 Min Non Synch West (ABCDE) 30 Min SENY (GHIJK) 30 Min East (F) 30 Min West (ABCDE) Regulation RTC Market 10 Min Spin SENY (GHIJK) 10 Min Spin East (F) 10 Min Spin West (ABCDE) 10 Min Spin West (ABCDE) 10 Min Non Synch SENY (GHIJK) 10 Min Non Synch SENY (GHIJK) 10 Min Non Synch West (ABCDE) 30 Min SENY (GHIJK) 30 Min SENY (GHIJK) 30 Min East (F) 30 Min SENY (GHIJK)	5.01 5.01 4.94 4.94 4.92 4.92 4.92 4.92 9.34 1.53 1.53 1.06 0.06 0.06 0.00 0.00 0.00	5.38 5.38 5.25 5.25 5.25 5.20 5.20 5.20 5.20 8.19 0.59 0.59 0.26 0.00 0.00 0.00 0.00 0.00 0.00	5.04 5.04 4.84 4.88 4.88 4.84 4.84 4.84 8.05 0.71 0.71 0.08 0.17 0.17 0.00 0.00 0.00	April 6.31 6.31 5.60 5.80 5.80 5.58 5.58 5.58 7.93 1.81 1.81 0.95 0.14 0.14 0.14 0.14 0.14 0.14 0.14	May 4.93 4.93 4.77 4.83 4.83 4.68 4.67 4.67 4.67 6.11 0.43 0.43 0.23 0.05 0.05 0.04 0.04 0.04 0.04	June 4.62 4.62 4.52 4.36 4.36 4.32 4.32 4.32 7.00 0.49 0.46 0.24 0.05 0.02 0.02 0.04 0.02 0.02 0.02	July 6.41 6.41 5.78 6.34 6.34 5.72 5.70 5.70 5.70 8.19 2.79 2.77 1.72 1.89 1.87 1.18 0.94 0.93 0.93	7.12 7.12 6.20 7.07 7.07 6.15 6.15 6.15 8.61 7.26 6.88 4.80 6.06 5.67 3.80 3.65 3.27 3.27	5.57 5.57 5.57 5.14 5.52 5.52 5.10 5.10 5.10 7.00 0.61 0.61 0.30 0.21 0.21 0.15 0.15	5.37 5.37 4.89 5.09 5.09 4.82 4.82 4.82 4.82 8.57 0.99 0.99 0.29 0.09 0.09 0.08 0.08	4.83 4.83 4.50 4.43 4.43 4.39 4.39 4.39 7.77 1.05 1.05 0.82 0.00 0.00 0.00 0.00 0.00	4.89 4.89 4.73 4.49 4.43 4.43 4.43 13.80 1.92 1.92 1.14 0.00 0.00 0.00 0.00 0.00 0.00
Day Ahead Market 10 Min Spin SENY (GHIJK) 10 Min Spin East (F) 10 Min Spin West (ABCDE) 10 Min Non Synch SENY (GHIJK) 10 Min Non Synch East (F) 10 Min Non Synch West (ABCDE) 30 Min SENY (GHIJK) 30 Min East (F) 30 Min West (ABCDE) Regulation RTC Market 10 Min Spin SENY (GHIJK) 10 Min Spin East (F) 10 Min Spin West (ABCDE) 10 Min Spin West (ABCDE) 10 Min Non Synch SENY (GHIJK) 10 Min Non Synch SENY (GHIJK) 30 Min Non Synch West (ABCDE) 30 Min SENY (GHIJK) 30 Min SENY (GHIJK) 30 Min SENY (GHIJK)	5.01 5.01 4.94 4.94 4.92 4.92 4.92 4.92 9.34 1.53 1.53 1.06 0.06 0.06 0.00 0.00 0.00 0.00 9.21	5.38 5.38 5.25 5.25 5.25 5.20 5.20 5.20 5.20 8.19 0.59 0.59 0.26 0.00 0.00 0.00 0.00 0.00 0.00 0.00	5.04 5.04 4.84 4.88 4.88 4.84 4.84 4.84 8.05 0.71 0.71 0.08 0.17 0.17 0.00 0.00 0.00 0.00 7.15	April 6.31 6.31 5.60 5.80 5.80 5.58 5.58 5.58 7.93 1.81 1.81 0.95 0.14 0.14 0.14 0.14 0.14 0.14 0.14 0.14	May 4.93 4.93 4.77 4.83 4.83 4.68 4.67 4.67 6.11 0.43 0.43 0.23 0.05 0.05 0.04 0.04 0.04 0.04 5.43	June 4.62 4.62 4.52 4.36 4.36 4.32 4.32 4.32 7.00 0.49 0.46 0.24 0.05 0.02 0.02 0.02 0.04 0.02 0.02 0.02 0.02	July 6.41 6.41 5.78 6.34 6.34 5.72 5.70 5.70 5.70 8.19 2.79 2.77 1.72 1.89 1.87 1.18 0.94 0.93 0.93 7.51	7.12 7.12 7.12 6.20 7.07 7.07 6.15 6.15 6.15 8.61 7.26 6.88 4.80 6.06 5.67 3.80 3.65 3.27 3.27 10.25	5.57 5.57 5.57 5.14 5.52 5.52 5.10 5.10 5.10 7.00 0.61 0.61 0.30 0.21 0.21 0.16 0.15 0.15 0.15	5.37 5.37 4.89 5.09 5.09 4.82 4.82 4.82 4.82 8.57 0.99 0.99 0.29 0.09 0.09 0.08 0.08 0.08 0.08 6.86	4.83 4.83 4.50 4.43 4.43 4.39 4.39 4.39 7.77 1.05 1.05 0.82 0.00 0.00 0.00 0.00 0.00 0.00 7.00	4.89 4.89 4.73 4.49 4.43 4.43 4.43 13.80 1.92 1.92 1.14 0.00 0.00 0.00 0.00 0.00 0.00 0.00
Day Ahead Market 10 Min Spin SENY (GHIJK) 10 Min Spin East (F) 10 Min Spin West (ABCDE) 10 Min Non Synch SENY (GHIJK) 10 Min Non Synch East (F) 10 Min Non Synch West (ABCDE) 30 Min SENY (GHIJK) 30 Min East (F) 30 Min West (ABCDE) Regulation RTC Market 10 Min Spin SENY (GHIJK) 10 Min Spin East (F) 10 Min Spin West (ABCDE) 10 Min Non Synch SENY (GHIJK) 10 Min Non Synch East (F) 10 Min Non Synch West (ABCDE) 30 Min SENY (GHIJK) 30 Min SENY (GHIJK) 30 Min SENY (GHIJK) 30 Min SENY (GHIJK) Regulation NYCA Regulation Movement	5.01 5.01 4.94 4.94 4.92 4.92 4.92 4.92 9.34 1.53 1.53 1.06 0.06 0.06 0.00 0.00 0.00	5.38 5.38 5.25 5.25 5.25 5.20 5.20 5.20 5.20 8.19 0.59 0.59 0.26 0.00 0.00 0.00 0.00 0.00 0.00	5.04 5.04 4.84 4.88 4.88 4.84 4.84 4.84 8.05 0.71 0.71 0.08 0.17 0.17 0.00 0.00 0.00	April 6.31 6.31 5.60 5.80 5.80 5.58 5.58 5.58 7.93 1.81 1.81 0.95 0.14 0.14 0.14 0.14 0.14 0.14 0.14	May 4.93 4.93 4.77 4.83 4.83 4.68 4.67 4.67 4.67 6.11 0.43 0.43 0.23 0.05 0.05 0.04 0.04 0.04 0.04	June 4.62 4.62 4.52 4.36 4.36 4.32 4.32 4.32 7.00 0.49 0.46 0.24 0.05 0.02 0.02 0.04 0.02 0.02 0.02	July 6.41 6.41 5.78 6.34 6.34 5.72 5.70 5.70 5.70 8.19 2.79 2.77 1.72 1.89 1.87 1.18 0.94 0.93 0.93	7.12 7.12 6.20 7.07 7.07 6.15 6.15 6.15 8.61 7.26 6.88 4.80 6.06 5.67 3.80 3.65 3.27 3.27	5.57 5.57 5.57 5.14 5.52 5.52 5.10 5.10 5.10 7.00 0.61 0.61 0.30 0.21 0.21 0.15 0.15	5.37 5.37 4.89 5.09 5.09 4.82 4.82 4.82 4.82 8.57 0.99 0.99 0.29 0.09 0.09 0.08 0.08	4.83 4.83 4.50 4.43 4.43 4.39 4.39 4.39 7.77 1.05 1.05 0.82 0.00 0.00 0.00 0.00 0.00	4.89 4.89 4.73 4.49 4.43 4.43 4.43 13.80 1.92 1.92 1.14 0.00 0.00 0.00 0.00 0.00 0.00
Day Ahead Market 10 Min Spin SENY (GHIJK) 10 Min Spin East (F) 10 Min Spin West (ABCDE) 10 Min Non Synch SENY (GHIJK) 10 Min Non Synch East (F) 10 Min Non Synch West (ABCDE) 30 Min SENY (GHIJK) 30 Min East (F) 30 Min West (ABCDE) Regulation RTC Market 10 Min Spin SENY (GHIJK) 10 Min Spin West (ABCDE) 10 Min Spin West (ABCDE) 10 Min Non Synch SENY (GHIJK) 10 Min Non Synch SENY (GHIJK) 10 Min Non Synch West (ABCDE) 30 Min Non Synch West (ABCDE) 30 Min SENY (GHIJK) 30 Min SENY (GHIJK) 30 Min SENY (GHIJK) Regulation NYCA Regulation Movement	5.01 5.01 4.94 4.94 4.92 4.92 4.92 4.92 9.34 1.53 1.53 1.06 0.06 0.06 0.00 0.00 0.00 0.00 9.21 0.27	5.38 5.38 5.25 5.25 5.25 5.20 5.20 5.20 5.20 8.19 0.59 0.59 0.26 0.00 0.00 0.00 0.00 0.00 0.00 0.00	5.04 5.04 4.84 4.88 4.88 4.84 4.84 4.84 8.05 0.71 0.71 0.08 0.17 0.17 0.00 0.00 0.00 0.00 7.15 0.20	April 6.31 6.31 5.60 5.80 5.58 5.58 5.58 7.93 1.81 1.81 0.95 0.14 0.14 0.14 0.14 0.14 0.14 0.14 0.14	May 4.93 4.93 4.77 4.83 4.68 4.67 4.67 4.67 6.11 0.43 0.43 0.23 0.05 0.05 0.04 0.04 0.04 5.43 0.25	June 4.62 4.62 4.52 4.36 4.36 4.32 4.32 4.32 7.00 0.49 0.46 0.24 0.05 0.02 0.02 0.02 0.04 0.02 0.02 0.02 0.02	July 6.41 6.41 5.78 6.34 6.34 5.72 5.70 5.70 5.70 8.19 2.79 2.77 1.72 1.89 1.87 1.18 0.94 0.93 0.93 7.51 0.23	7.12 7.12 6.20 7.07 7.07 6.15 6.15 6.15 8.61 7.26 6.88 4.80 6.06 5.67 3.80 3.65 3.27 3.27 10.25 0.24	5.57 5.57 5.57 5.14 5.52 5.52 5.10 5.10 5.10 7.00 0.61 0.30 0.21 0.21 0.16 0.15 0.15 5.52 0.24	5.37 5.37 4.89 5.09 5.09 4.82 4.82 4.82 4.82 8.57 0.99 0.99 0.29 0.09 0.09 0.08 0.08 0.08 0.08 6.86 0.26	4.83 4.83 4.50 4.43 4.43 4.39 4.39 4.39 7.77 1.05 1.05 0.82 0.00 0.00 0.00 0.00 0.00 0.00 7.00 0.24	4.89 4.89 4.73 4.49 4.43 4.43 4.43 13.80 1.92 1.92 1.14 0.00 0.00 0.00 0.00 0.00 0.00 0.00
Day Ahead Market 10 Min Spin SENY (GHIJK) 10 Min Spin East (F) 10 Min Spin West (ABCDE) 10 Min Non Synch SENY (GHIJK) 10 Min Non Synch East (F) 10 Min Non Synch West (ABCDE) 30 Min SENY (GHIJK) 30 Min East (F) 30 Min West (ABCDE) Regulation RTC Market 10 Min Spin SENY (GHIJK) 10 Min Spin East (F) 10 Min Spin West (ABCDE) 10 Min Spin West (ABCDE) 10 Min Non Synch SENY (GHIJK) 10 Min Non Synch SENY (GHIJK) 30 Min Non Synch West (ABCDE) 30 Min SENY (GHIJK) 30 Min SENY (GHIJK) 30 Min East (F) 30 Min West (ABCDE) Regulation NYCA Regulation Movement Real Time Market 10 Min Spin SENY (GHIJK)	5.01 5.01 4.94 4.94 4.92 4.92 4.92 4.92 9.34 1.53 1.53 1.06 0.06 0.06 0.00 0.00 0.00 0.00 9.21 0.27	5.38 5.38 5.25 5.25 5.25 5.20 5.20 5.20 5.20 8.19 0.59 0.59 0.26 0.00 0.00 0.00 0.00 0.00 0.00 0.00	5.04 5.04 4.84 4.88 4.88 4.84 4.84 4.84 8.05 0.71 0.71 0.08 0.17 0.17 0.00 0.00 0.00 0.00 7.15 0.20	April 6.31 6.31 5.60 5.80 5.80 5.58 5.58 5.58 7.93 1.81 1.81 0.95 0.14 0.14 0.14 0.14 0.14 0.14 0.14 0.14	May 4.93 4.93 4.77 4.83 4.68 4.67 4.67 6.11 0.43 0.43 0.23 0.05 0.05 0.04 0.04 0.04 0.04 5.43 0.25	June 4.62 4.62 4.52 4.36 4.36 4.32 4.32 4.32 7.00 0.49 0.46 0.24 0.05 0.02 0.02 0.02 0.04 0.02 0.02 0.02 0.02	July 6.41 6.41 5.78 6.34 6.34 5.72 5.70 5.70 5.70 8.19 2.79 2.77 1.72 1.89 1.87 1.18 0.94 0.93 0.93 7.51 0.23	7.12 7.12 6.20 7.07 7.07 6.15 6.15 6.15 8.61 7.26 6.88 4.80 6.06 5.67 3.80 3.65 3.27 3.27 10.25 0.24	5.57 5.57 5.57 5.14 5.52 5.52 5.10 5.10 5.10 7.00 0.61 0.61 0.30 0.21 0.21 0.15 0.15 0.15 5.52 0.24	5.37 5.37 4.89 5.09 5.09 4.82 4.82 4.82 4.82 8.57 0.99 0.99 0.29 0.09 0.09 0.08 0.08 0.08 0.08 0.08 6.86 0.26	4.83 4.83 4.50 4.43 4.43 4.39 4.39 4.39 7.77 1.05 1.05 0.82 0.00 0.00 0.00 0.00 0.00 0.00 0.00	4.89 4.89 4.73 4.49 4.43 4.43 4.43 13.80 1.92 1.92 1.14 0.00 0.00 0.00 0.00 0.00 0.00 0.00
Day Ahead Market 10 Min Spin SENY (GHIJK) 10 Min Spin East (F) 10 Min Spin West (ABCDE) 10 Min Non Synch SENY (GHIJK) 10 Min Non Synch East (F) 10 Min Non Synch West (ABCDE) 30 Min SENY (GHIJK) 30 Min East (F) 30 Min West (ABCDE) Regulation RTC Market 10 Min Spin SENY (GHIJK) 10 Min Spin West (ABCDE) 10 Min Spin West (ABCDE) 10 Min Non Synch SENY (GHIJK) 10 Min Non Synch SENY (GHIJK) 10 Min Non Synch West (ABCDE) 30 Min Non Synch West (ABCDE) 30 Min SENY (GHIJK) 30 Min East (F) 30 Min East (F) 30 Min West (ABCDE) Regulation NYCA Regulation Movement Real Time Market 10 Min Spin SENY (GHIJK) 10 Min Spin SENY (GHIJK)	5.01 5.01 4.94 4.94 4.92 4.92 4.92 4.92 9.34 1.53 1.53 1.06 0.06 0.06 0.00 0.00 0.00 0.00 9.21 0.27	5.38 5.38 5.25 5.25 5.25 5.20 5.20 5.20 5.20 8.19 0.59 0.59 0.26 0.00 0.00 0.00 0.00 0.00 0.00 0.00	5.04 5.04 4.84 4.88 4.88 4.84 4.84 4.84 8.05 0.71 0.71 0.08 0.17 0.17 0.00 0.00 0.00 0.00 7.15 0.20	April 6.31 6.31 5.60 5.80 5.80 5.58 5.58 5.58 7.93 1.81 1.81 0.95 0.14 0.14 0.14 0.14 0.14 0.14 0.14 0.14	May 4.93 4.93 4.77 4.83 4.68 4.67 4.67 4.67 6.11 0.43 0.43 0.23 0.05 0.05 0.04 0.04 0.04 5.43 0.25	June 4.62 4.62 4.52 4.36 4.36 4.32 4.32 4.32 7.00 0.49 0.46 0.24 0.05 0.02 0.02 0.02 0.04 0.02 0.02 0.02 0.04 0.02 0.02	July 6.41 6.41 5.78 6.34 6.34 5.72 5.70 5.70 5.70 8.19 2.79 2.77 1.72 1.89 1.87 1.18 0.94 0.93 0.93 7.51 0.23 4.73 4.72	7.12 7.12 6.20 7.07 7.07 6.15 6.15 6.15 8.61 7.26 6.88 4.80 6.06 5.67 3.80 3.65 3.27 3.27 10.25 0.24 8.04 7.68	5.57 5.57 5.57 5.14 5.52 5.52 5.10 5.10 5.10 7.00 0.61 0.30 0.21 0.21 0.16 0.15 0.15 5.52 0.24	5.37 5.37 4.89 5.09 5.09 4.82 4.82 4.82 4.82 8.57 0.99 0.99 0.29 0.09 0.09 0.08 0.08 0.08 0.08 6.86 0.26	4.83 4.83 4.50 4.43 4.43 4.39 4.39 4.39 7.77 1.05 1.05 0.82 0.00 0.00 0.00 0.00 0.00 0.00 0.00	4.89 4.89 4.73 4.49 4.43 4.43 4.43 13.80 1.92 1.92 1.14 0.00 0.00 0.00 0.00 0.00 0.00 0.00
Day Ahead Market 10 Min Spin SENY (GHIJK) 10 Min Spin East (F) 10 Min Spin West (ABCDE) 10 Min Non Synch SENY (GHIJK) 10 Min Non Synch East (F) 10 Min Non Synch West (ABCDE) 30 Min SENY (GHIJK) 30 Min East (F) 30 Min West (ABCDE) Regulation RTC Market 10 Min Spin SENY (GHIJK) 10 Min Spin East (F) 10 Min Spin West (ABCDE) 10 Min Spin West (ABCDE) 10 Min Non Synch SENY (GHIJK) 10 Min Non Synch SENY (GHIJK) 30 Min Non Synch West (ABCDE) 30 Min SENY (GHIJK) 30 Min SENY (GHIJK) 30 Min East (F) 30 Min West (ABCDE) Regulation NYCA Regulation Movement Real Time Market 10 Min Spin SENY (GHIJK)	5.01 5.01 4.94 4.94 4.92 4.92 4.92 4.92 9.34 1.53 1.53 1.06 0.06 0.06 0.00 0.00 0.00 0.00 9.21 0.27	5.38 5.38 5.25 5.25 5.25 5.20 5.20 5.20 5.20 8.19 0.59 0.26 0.00 0.00 0.00 0.00 0.00 0.00 0.00	5.04 5.04 4.84 4.88 4.88 4.84 4.84 4.84 8.05 0.71 0.71 0.08 0.17 0.17 0.00 0.00 0.00 0.00 7.15 0.20	April 6.31 6.31 5.60 5.80 5.80 5.58 5.58 5.58 7.93 1.81 1.81 0.95 0.14 0.14 0.14 0.14 0.14 0.14 0.14 0.14	May 4.93 4.93 4.77 4.83 4.68 4.67 4.67 6.11 0.43 0.43 0.23 0.05 0.05 0.04 0.04 0.04 0.04 5.43 0.25	June 4.62 4.62 4.52 4.36 4.36 4.32 4.32 4.32 7.00 0.49 0.46 0.24 0.05 0.02 0.02 0.02 0.04 0.02 0.02 0.02 0.02	July 6.41 6.41 5.78 6.34 6.34 5.72 5.70 5.70 5.70 8.19 2.79 2.77 1.72 1.89 1.87 1.18 0.94 0.93 0.93 7.51 0.23 4.73 4.72 2.51	7.12 7.12 6.20 7.07 7.07 6.15 6.15 6.15 8.61 7.26 6.88 4.80 6.06 5.67 3.80 3.65 3.27 3.27 10.25 0.24 8.04 7.68 4.72	5.57 5.57 5.57 5.14 5.52 5.52 5.10 5.10 5.10 7.00 0.61 0.61 0.30 0.21 0.21 0.15 0.15 0.15 5.52 0.24	5.37 5.37 4.89 5.09 5.09 4.82 4.82 4.82 4.82 8.57 0.99 0.99 0.29 0.09 0.08 0.08 0.08 0.08 0.08 6.86 0.26	4.83 4.83 4.50 4.43 4.43 4.39 4.39 4.39 7.77 1.05 1.05 0.82 0.00 0.00 0.00 0.00 0.00 0.00 0.00	4.89 4.89 4.73 4.49 4.43 4.43 4.43 13.80 1.92 1.92 1.14 0.00 0.00 0.00 0.00 0.00 0.00 0.00
Day Ahead Market 10 Min Spin SENY (GHIJK) 10 Min Spin East (F) 10 Min Spin West (ABCDE) 10 Min Non Synch SENY (GHIJK) 10 Min Non Synch East (F) 10 Min Non Synch West (ABCDE) 30 Min SENY (GHIJK) 30 Min East (F) 30 Min West (ABCDE) Regulation RTC Market 10 Min Spin SENY (GHIJK) 10 Min Spin West (ABCDE) 10 Min Spin West (ABCDE) 10 Min Non Synch SENY (GHIJK) 10 Min Non Synch SENY (GHIJK) 10 Min Non Synch West (ABCDE) 30 Min Non Synch West (ABCDE) 30 Min SENY (GHIJK) 30 Min East (F) 30 Min East (F) 30 Min West (ABCDE) Regulation NYCA Regulation Movement Real Time Market 10 Min Spin SENY (GHIJK) 10 Min Spin SENY (GHIJK)	5.01 5.01 4.94 4.94 4.94 4.92 4.92 4.92 4.92 9.34 1.53 1.53 1.06 0.06 0.06 0.00 0.00 0.00 0.00 0.00	5.38 5.38 5.25 5.25 5.25 5.20 5.20 5.20 5.20 8.19 0.59 0.59 0.26 0.00 0.00 0.00 0.00 0.00 0.00 0.00	5.04 5.04 4.84 4.88 4.88 4.84 4.84 4.84 8.05 0.71 0.71 0.08 0.17 0.17 0.00 0.00 0.00 0.00 7.15 0.20	April 6.31 6.31 5.60 5.80 5.80 5.58 5.58 5.58 7.93 1.81 1.81 0.95 0.14 0.14 0.14 0.14 0.14 0.14 0.14 0.14	May 4.93 4.93 4.77 4.83 4.83 4.68 4.67 4.67 6.11 0.43 0.43 0.23 0.05 0.05 0.04 0.04 0.04 0.04 0.04 5.43 0.25	June 4.62 4.62 4.52 4.36 4.36 4.32 4.32 4.32 7.00 0.49 0.46 0.24 0.05 0.02 0.02 0.02 0.04 0.02 0.02 0.02 0.04 0.02 0.02	July 6.41 6.41 5.78 6.34 6.34 5.72 5.70 5.70 5.70 8.19 2.79 2.77 1.72 1.89 1.87 1.18 0.94 0.93 0.93 7.51 0.23 4.73 4.72	7.12 7.12 6.20 7.07 7.07 6.15 6.15 6.15 8.61 7.26 6.88 4.80 6.06 5.67 3.80 3.65 3.27 3.27 10.25 0.24 8.04 7.68	5.57 5.57 5.57 5.14 5.52 5.52 5.10 5.10 5.10 7.00 0.61 0.61 0.30 0.21 0.21 0.16 0.15 0.15 5.52 0.24	5.37 5.37 4.89 5.09 5.09 4.82 4.82 4.82 4.82 8.57 0.99 0.99 0.29 0.09 0.08 0.08 0.08 0.08 0.08 0.08 6.86 0.26	4.83 4.83 4.50 4.43 4.43 4.39 4.39 4.39 7.77 1.05 1.05 0.82 0.00 0.00 0.00 0.00 0.00 0.00 0.00	4.89 4.89 4.73 4.49 4.43 4.43 4.43 13.80 1.92 1.92 1.14 0.00 0.00 0.00 0.00 0.00 0.00 0.00
Day Ahead Market 10 Min Spin SENY (GHIJK) 10 Min Spin East (F) 10 Min Spin West (ABCDE) 10 Min Non Synch SENY (GHIJK) 10 Min Non Synch East (F) 10 Min Non Synch West (ABCDE) 30 Min SENY (GHIJK) 30 Min East (F) 30 Min West (ABCDE) Regulation RTC Market 10 Min Spin SENY (GHIJK) 10 Min Spin West (ABCDE) 10 Min Non Synch SENY (GHIJK) 10 Min Non Synch SENY (GHIJK) 10 Min Non Synch West (ABCDE) 30 Min Non Synch West (ABCDE) 30 Min SENY (GHIJK) 30 Min East (F) 30 Min SENY (GHIJK) 30 Min West (ABCDE) Regulation NYCA Regulation Movement Real Time Market 10 Min Spin SENY (GHIJK) 10 Min Spin SENY (GHIJK) 10 Min Spin SENY (GHIJK)	5.01 5.01 4.94 4.94 4.94 4.92 4.92 4.92 4.92 9.34 1.53 1.53 1.06 0.06 0.06 0.00 0.00 0.00 0.00 0.00	5.38 5.38 5.25 5.25 5.25 5.20 5.20 5.20 5.20 8.19 0.59 0.26 0.00 0.00 0.00 0.00 0.00 0.00 0.00	5.04 5.04 4.84 4.88 4.88 4.84 4.84 4.84 8.05 0.71 0.71 0.08 0.17 0.17 0.00 0.00 0.00 0.00 7.15 0.20 1.73 1.73 0.48	April 6.31 6.31 5.60 5.80 5.80 5.58 5.58 5.58 7.93 1.81 1.81 0.95 0.14 0.14 0.14 0.14 0.14 0.14 0.14 0.14	May 4.93 4.93 4.77 4.83 4.83 4.68 4.67 4.67 4.67 6.11 0.43 0.43 0.23 0.05 0.05 0.04 0.04 0.04 0.04 5.43 0.25 1.19 1.19 0.79	June 4.62 4.62 4.52 4.36 4.36 4.32 4.32 4.32 4.32 7.00 0.49 0.46 0.24 0.05 0.02 0.02 0.02 0.04 0.02 0.02 0.02 1.43 1.40 1.00	July 6.41 6.41 5.78 6.34 6.34 5.72 5.70 5.70 5.70 8.19 2.79 2.77 1.72 1.89 1.87 1.18 0.94 0.93 0.93 7.51 0.23 4.73 4.72 2.51	7.12 7.12 6.20 7.07 7.07 6.15 6.15 6.15 8.61 7.26 6.88 4.80 6.06 5.67 3.80 3.65 3.27 3.27 10.25 0.24 8.04 7.68 4.72	5.57 5.57 5.57 5.14 5.52 5.52 5.10 5.10 5.10 7.00 0.61 0.61 0.30 0.21 0.21 0.16 0.15 0.15 0.15 5.52 0.24	5.37 5.37 4.89 5.09 5.09 4.82 4.82 4.82 4.82 8.57 0.99 0.99 0.29 0.09 0.08 0.08 0.08 0.08 0.08 6.86 0.26	4.83 4.83 4.50 4.43 4.43 4.39 4.39 4.39 7.77 1.05 1.05 0.82 0.00 0.00 0.00 0.00 0.00 0.00 0.00	4.89 4.89 4.73 4.49 4.43 4.43 4.43 13.80 1.92 1.92 1.14 0.00 0.00 0.00 0.00 0.00 0.00 0.00
Day Ahead Market 10 Min Spin SENY (GHIJK) 10 Min Spin East (F) 10 Min Spin West (ABCDE) 10 Min Non Synch SENY (GHIJK) 10 Min Non Synch East (F) 10 Min Non Synch West (ABCDE) 30 Min SENY (GHIJK) 30 Min East (F) 30 Min West (ABCDE) Regulation RTC Market 10 Min Spin SENY (GHIJK) 10 Min Spin West (ABCDE) 10 Min Spin West (ABCDE) 10 Min Non Synch SENY (GHIJK) 10 Min Non Synch SENY (GHIJK) 10 Min Non Synch West (ABCDE) 30 Min SENY (GHIJK) 30 Min East (F) 30 Min SENY (GHIJK) 30 Min East (F) 30 Min West (ABCDE) Regulation NYCA Regulation Movement Real Time Market 10 Min Spin SENY (GHIJK)	5.01 5.01 4.94 4.94 4.94 4.92 4.92 4.92 4.92 9.34 1.53 1.53 1.06 0.06 0.06 0.00 0.00 0.00 0.00 0.00	5.38 5.38 5.25 5.25 5.25 5.20 5.20 5.20 5.20 8.19 0.59 0.59 0.26 0.00 0.00 0.00 0.00 0.00 0.00 0.00	5.04 5.04 4.84 4.88 4.88 4.84 4.84 4.84 8.05 0.71 0.71 0.08 0.17 0.17 0.00 0.00 0.00 0.00 7.15 0.20 1.73 1.73 0.48 0.22	April 6.31 6.31 5.60 5.80 5.80 5.58 5.58 5.58 7.93 1.81 1.81 0.95 0.14 0.14 0.14 0.14 0.14 0.14 0.14 0.14	May 4.93 4.93 4.77 4.83 4.83 4.68 4.67 4.67 4.67 6.11 0.43 0.43 0.23 0.05 0.05 0.04 0.04 0.04 0.04 5.43 0.25 1.19 1.19 0.79 0.06	June 4.62 4.62 4.52 4.36 4.36 4.32 4.32 4.32 4.32 7.00 0.49 0.46 0.24 0.05 0.02 0.02 0.02 0.04 0.02 0.02 0.02 1.43 1.40 1.00 0.15	July 6.41 6.41 5.78 6.34 6.34 5.72 5.70 5.70 5.70 8.19 2.79 2.77 1.72 1.89 1.87 1.18 0.94 0.93 0.93 7.51 0.23 4.73 4.72 2.51 3.49	7.12 7.12 6.20 7.07 7.07 6.15 6.15 6.15 8.61 7.26 6.88 4.80 6.06 5.67 3.80 3.65 3.27 3.27 10.25 0.24 8.04 7.68 4.72 6.70	5.57 5.57 5.57 5.14 5.52 5.52 5.10 5.10 5.10 7.00 0.61 0.30 0.21 0.21 0.16 0.15 0.15 5.52 0.24	5.37 5.37 4.89 5.09 5.09 4.82 4.82 4.82 4.82 8.57 0.99 0.99 0.29 0.09 0.09 0.08 0.08 0.08 0.08 0.08 1.96 1.96 1.16 0.18	4.83 4.83 4.50 4.43 4.43 4.39 4.39 4.39 7.77 1.05 1.05 0.82 0.00 0.00 0.00 0.00 0.00 0.00 0.00	4.89 4.89 4.73 4.49 4.43 4.43 4.43 4.43 13.80 1.92 1.92 1.14 0.00 0.00 0.00 0.00 0.00 0.00 0.00
Day Ahead Market 10 Min Spin SENY (GHIJK) 10 Min Spin East (F) 10 Min Spin West (ABCDE) 10 Min Non Synch SENY (GHIJK) 10 Min Non Synch East (F) 10 Min Non Synch West (ABCDE) 30 Min SENY (GHIJK) 30 Min East (F) 30 Min West (ABCDE) Regulation RTC Market 10 Min Spin SENY (GHIJK) 10 Min Spin East (F) 10 Min Spin West (ABCDE) 10 Min Non Synch SENY (GHIJK) 10 Min Non Synch East (F) 10 Min Non Synch West (ABCDE) 30 Min SENY (GHIJK) 30 Min East (F) 30 Min SENY (GHIJK) 30 Min West (ABCDE) Regulation NYCA Regulation Movement Real Time Market 10 Min Spin SENY (GHIJK) 10 Min Spin West (ABCDE) 10 Min Non Synch SENY (GHIJK) 10 Min Non Synch SENY (GHIJK)	5.01 5.01 4.94 4.94 4.94 4.92 4.92 4.92 4.92 9.34 1.53 1.53 1.06 0.06 0.06 0.00 0.00 0.00 0.00 0.00	5.38 5.38 5.25 5.25 5.25 5.20 5.20 5.20 5.20 8.19 0.59 0.59 0.26 0.00 0.00 0.00 0.00 0.00 0.00 0.00	5.04 5.04 4.84 4.88 4.88 4.84 4.84 4.84 8.05 0.71 0.71 0.08 0.17 0.17 0.00 0.00 0.00 0.00 7.15 0.20 1.73 1.73 0.48 0.22 0.22	April 6.31 6.31 5.60 5.80 5.80 5.58 5.58 5.58 7.93 1.81 1.81 0.95 0.14 0.14 0.14 0.14 0.14 0.14 0.14 0.14	May 4.93 4.93 4.77 4.83 4.83 4.68 4.67 4.67 6.11 0.43 0.43 0.23 0.05 0.05 0.04 0.04 0.04 0.04 5.43 0.25 1.19 1.19 0.79 0.06 0.06	June 4.62 4.62 4.52 4.36 4.36 4.32 4.32 4.32 4.32 7.00 0.49 0.46 0.24 0.05 0.02 0.02 0.02 0.04 0.02 0.02 0.02 1.43 1.40 1.00 0.15 0.11	July 6.41 6.41 5.78 6.34 6.34 5.72 5.70 5.70 5.70 8.19 2.79 2.77 1.72 1.89 1.87 1.18 0.94 0.93 0.93 7.51 0.23 4.73 4.72 2.51 3.49 3.48	7.12 7.12 6.20 7.07 7.07 6.15 6.15 6.15 8.61 7.26 6.88 4.80 6.06 5.67 3.80 3.65 3.27 3.27 10.25 0.24 8.04 7.68 4.72 6.70 6.34	5.57 5.57 5.57 5.14 5.52 5.52 5.10 5.10 5.10 7.00 0.61 0.61 0.30 0.21 0.21 0.16 0.15 0.15 0.15 5.52 0.24	5.37 5.37 4.89 5.09 5.09 4.82 4.82 4.82 4.82 8.57 0.99 0.99 0.29 0.09 0.09 0.08 0.08 0.08 0.08 0.08 6.86 0.26	4.83 4.83 4.50 4.43 4.43 4.39 4.39 4.39 7.77 1.05 1.05 0.82 0.00 0.00 0.00 0.00 0.00 0.00 0.00	4.89 4.89 4.73 4.49 4.43 4.43 4.43 4.43 13.80 1.92 1.92 1.14 0.00 0.00 0.00 0.00 0.00 0.00 0.00
Day Ahead Market 10 Min Spin SENY (GHIJK) 10 Min Spin East (F) 10 Min Spin West (ABCDE) 10 Min Non Synch SENY (GHIJK) 10 Min Non Synch East (F) 10 Min Non Synch West (ABCDE) 30 Min SENY (GHIJK) 30 Min East (F) 30 Min West (ABCDE) Regulation RTC Market 10 Min Spin SENY (GHIJK) 10 Min Spin East (F) 10 Min Spin West (ABCDE) 10 Min Non Synch SENY (GHIJK) 10 Min Non Synch East (F) 10 Min Non Synch West (ABCDE) 30 Min SENY (GHIJK) 30 Min East (F) 30 Min SENY (GHIJK) 30 Min East (F) 30 Min West (ABCDE) Regulation NYCA Regulation Movement Real Time Market 10 Min Spin SENY (GHIJK) 10 Min Spin West (ABCDE) 10 Min Non Synch SENY (GHIJK) 10 Min Non Synch SENY (GHIJK) 10 Min Non Synch SENY (GHIJK)	5.01 5.01 4.94 4.94 4.94 4.92 4.92 4.92 4.92 9.34 1.53 1.53 1.06 0.06 0.06 0.00 0.00 0.00 0.00 0.00	5.38 5.38 5.25 5.25 5.25 5.20 5.20 5.20 5.20 8.19 0.59 0.59 0.26 0.00 0.00 0.00 0.00 0.00 0.00 0.00	5.04 5.04 4.84 4.88 4.88 4.84 4.84 4.84 8.05 0.71 0.71 0.08 0.17 0.17 0.00 0.00 0.00 0.00 7.15 0.20 1.73 1.73 0.48 0.22 0.22 0.00	April 6.31 6.31 5.60 5.80 5.80 5.58 5.58 5.58 7.93 1.81 1.81 0.95 0.14 0.14 0.14 0.14 0.14 0.14 0.14 0.14	May 4.93 4.93 4.77 4.83 4.83 4.68 4.67 4.67 6.11 0.43 0.43 0.23 0.05 0.05 0.04 0.04 0.04 0.04 5.43 0.25 1.19 1.19 0.79 0.06 0.06 0.03	June 4.62 4.62 4.52 4.36 4.36 4.32 4.32 4.32 4.32 7.00 0.49 0.46 0.24 0.05 0.02 0.02 0.02 0.02 0.04 0.02 0.02 1.43 1.40 1.00 0.15 0.11 0.04	July 6.41 6.41 5.78 6.34 6.34 5.72 5.70 5.70 5.70 8.19 2.79 2.77 1.72 1.89 1.87 1.18 0.94 0.93 0.93 7.51 0.23 4.73 4.72 2.51 3.49 3.48 1.65	7.12 7.12 6.20 7.07 7.07 6.15 6.15 6.15 8.61 7.26 6.88 4.80 6.06 5.67 3.80 3.65 3.27 3.27 10.25 0.24 8.04 7.68 4.72 6.70 6.34 3.56	5.57 5.57 5.57 5.14 5.52 5.52 5.10 5.10 5.10 7.00 0.61 0.61 0.30 0.21 0.21 0.15 0.15 0.15 0.15 5.52 0.24	5.37 5.37 4.89 5.09 5.09 4.82 4.82 4.82 4.82 8.57 0.99 0.99 0.09 0.09 0.08 0.08 0.08 0.08	4.83 4.83 4.50 4.43 4.43 4.39 4.39 4.39 7.77 1.05 1.05 0.82 0.00 0.00 0.00 0.00 0.00 0.00 0.00	4.89 4.89 4.73 4.49 4.43 4.43 4.43 13.80 1.92 1.92 1.14 0.00 0.00 0.00 0.00 0.00 0.00 0.00
Day Ahead Market 10 Min Spin SENY (GHIJK) 10 Min Spin East (F) 10 Min Spin West (ABCDE) 10 Min Non Synch SENY (GHIJK) 10 Min Non Synch East (F) 10 Min Non Synch West (ABCDE) 30 Min SENY (GHIJK) 30 Min East (F) 30 Min West (ABCDE) Regulation RTC Market 10 Min Spin SENY (GHIJK) 10 Min Spin SENY (GHIJK) 10 Min Spin West (ABCDE) 10 Min Non Synch SENY (GHIJK) 10 Min Non Synch East (F) 10 Min Non Synch West (ABCDE) 30 Min SENY (GHIJK) 30 Min East (F) 30 Min SENY (GHIJK) 30 Min East (F) 30 Min West (ABCDE) Regulation NYCA Regulation Movement Real Time Market 10 Min Spin SENY (GHIJK) 10 Min Spin SENY (GHIJK) 10 Min Spin SENY (GHIJK) 10 Min Spin West (ABCDE) 10 Min Non Synch SENY (GHIJK) 10 Min Non Synch West (ABCDE) 30 Min SENY (GHIJK)	5.01 5.01 4.94 4.94 4.94 4.92 4.92 4.92 4.92 9.34 1.53 1.53 1.06 0.06 0.06 0.00 0.00 0.00 0.00 0.00	5.38 5.38 5.25 5.25 5.25 5.20 5.20 5.20 5.20 5.20	5.04 5.04 4.84 4.88 4.88 4.84 4.84 4.84 8.05 0.71 0.71 0.08 0.17 0.17 0.00 0.00 0.00 0.00 7.15 0.20 1.73 1.73 0.48 0.22 0.22 0.00 0.00 0.00	April 6.31 6.31 5.60 5.80 5.80 5.58 5.58 5.58 5.58 7.93 1.81 1.81 0.95 0.14 0.14 0.14 0.14 0.14 0.14 0.14 0.14	May 4.93 4.93 4.77 4.83 4.83 4.68 4.67 4.67 6.11 0.43 0.43 0.23 0.05 0.05 0.04 0.04 0.04 0.04 0.04 5.43 0.25 1.19 1.19 0.79 0.06 0.06 0.03 0.03	June 4.62 4.62 4.52 4.36 4.36 4.32 4.32 4.32 4.32 7.00 0.49 0.46 0.24 0.05 0.02 0.02 0.02 0.04 0.02 0.02 0.02 0.03 1.43 1.40 1.00 0.15 0.11 0.04 0.07	July 6.41 6.41 5.78 6.34 6.34 5.72 5.70 5.70 5.70 8.19 2.79 2.77 1.72 1.89 1.87 1.18 0.94 0.93 0.93 7.51 0.23 4.73 4.72 2.51 3.49 3.48 1.65 0.98	7.12 7.12 6.20 7.07 7.07 6.15 6.15 6.15 8.61 7.26 6.88 4.80 6.06 5.67 3.80 3.65 3.27 3.27 10.25 0.24 8.04 7.68 4.72 6.70 6.34 3.56 3.48	5.57 5.57 5.57 5.14 5.52 5.52 5.10 5.10 5.10 7.00 0.61 0.61 0.30 0.21 0.21 0.16 0.15 0.15 5.52 0.24 1.59 1.59 0.90 0.59 0.21 0.21	5.37 5.37 4.89 5.09 5.09 4.82 4.82 4.82 4.82 8.57 0.99 0.99 0.09 0.09 0.08 0.08 0.08 0.08	4.83 4.83 4.50 4.43 4.43 4.39 4.39 4.39 7.77 1.05 1.05 0.82 0.00 0.00 0.00 0.00 0.00 0.00 0.00	4.89 4.89 4.73 4.49 4.43 4.43 4.43 13.80 1.92 1.92 1.14 0.00 0.00 0.00 0.00 0.00 0.00 0.00
Day Ahead Market 10 Min Spin SENY (GHIJK) 10 Min Spin West (ABCDE) 10 Min Non Synch SENY (GHIJK) 10 Min Non Synch SENY (GHIJK) 10 Min Non Synch East (F) 10 Min Non Synch West (ABCDE) 30 Min SENY (GHIJK) 30 Min East (F) 30 Min West (ABCDE) Regulation RTC Market 10 Min Spin SENY (GHIJK) 10 Min Spin SENY (GHIJK) 10 Min Spin West (ABCDE) 10 Min Non Synch SENY (GHIJK) 10 Min Non Synch East (F) 10 Min Non Synch West (ABCDE) 30 Min SENY (GHIJK) 30 Min East (F) 30 Min West (ABCDE) Regulation NYCA Regulation Movement Real Time Market 10 Min Spin SENY (GHIJK) 10 Min Spin East (F) 10 Min Spin East (F) 10 Min Spin West (ABCDE) 10 Min Non Synch SENY (GHIJK) 10 Min Non Synch SENY (GHIJK) 10 Min Non Synch West (ABCDE) 30 Min SENY (GHIJK) 30 Min SENY (GHIJK)	5.01 5.01 4.94 4.94 4.94 4.92 4.92 4.92 4.92 9.34 1.53 1.53 1.06 0.06 0.06 0.00 0.00 0.00 0.00 0.00	5.38 5.38 5.25 5.25 5.25 5.20 5.20 5.20 5.20 8.19 0.59 0.59 0.26 0.00 0.00 0.00 0.00 0.00 0.00 0.00	5.04 5.04 4.84 4.88 4.88 4.84 4.84 4.84 8.05 0.71 0.71 0.08 0.17 0.17 0.00 0.00 0.00 0.00 7.15 0.20 1.73 1.73 1.73 0.48 0.22 0.22 0.00 0.00 0.00 0.00 0.00 0.0	April 6.31 6.31 5.60 5.80 5.80 5.58 5.58 5.58 7.93 1.81 1.81 0.95 0.14 0.14 0.14 0.14 0.14 0.14 0.14 0.14	May 4.93 4.93 4.77 4.83 4.83 4.68 4.67 4.67 6.11 0.43 0.43 0.23 0.05 0.05 0.04 0.04 0.04 0.04 5.43 0.25 1.19 1.19 0.79 0.06 0.06 0.03 0.03 0.03	June 4.62 4.62 4.52 4.36 4.36 4.32 4.32 4.32 4.32 7.00 0.49 0.46 0.24 0.05 0.02 0.02 0.02 0.04 0.02 0.02 0.02 1.43 1.40 1.00 0.15 0.11 0.04 0.07 0.04	July 6.41 6.41 5.78 6.34 6.34 5.72 5.70 5.70 5.70 8.19 2.79 2.77 1.72 1.89 1.87 1.18 0.94 0.93 0.93 7.51 0.23 4.73 4.72 2.51 3.49 3.48 1.65 0.98 0.97	7.12 7.12 6.20 7.07 7.07 6.15 6.15 6.15 8.61 7.26 6.88 4.80 6.06 5.67 3.80 3.65 3.27 3.27 10.25 0.24 8.04 7.68 4.72 6.70 6.34 3.56 3.48 3.12	5.57 5.57 5.57 5.14 5.52 5.52 5.10 5.10 5.10 7.00 0.61 0.30 0.21 0.21 0.15 0.15 5.52 0.24 1.59 1.59 0.90 0.59 0.21 0.21 0.21	5.37 5.37 4.89 5.09 5.09 4.82 4.82 4.82 4.82 8.57 0.99 0.99 0.29 0.09 0.08 0.08 0.08 0.08 0.08 0.26 1.96 1.16 0.18 0.11 0.11	4.83 4.83 4.50 4.43 4.43 4.39 4.39 4.39 7.77 1.05 1.05 0.82 0.00 0.00 0.00 0.00 0.00 0.00 0.00	4.89 4.89 4.73 4.49 4.43 4.43 4.43 4.43 13.80 1.92 1.92 1.14 0.00 0.00 0.00 0.00 0.00 0.00 0.00
Day Ahead Market 10 Min Spin SENY (GHIJK) 10 Min Spin East (F) 10 Min Spin West (ABCDE) 10 Min Non Synch SENY (GHIJK) 10 Min Non Synch East (F) 10 Min Non Synch West (ABCDE) 30 Min SENY (GHIJK) 30 Min East (F) 30 Min West (ABCDE) Regulation RTC Market 10 Min Spin SENY (GHIJK) 10 Min Spin SENY (GHIJK) 10 Min Spin West (ABCDE) 10 Min Non Synch SENY (GHIJK) 10 Min Non Synch Beast (F) 10 Min Non Synch West (ABCDE) 30 Min SENY (GHIJK) 30 Min SENY (GHIJK) 30 Min West (ABCDE) Regulation NYCA Regulation Movement Real Time Market 10 Min Spin SENY (GHIJK) 10 Min Spin East (F) 10 Min Spin East (F) 10 Min Spin SENY (GHIJK) 10 Min Spin East (F) 10 Min Spin West (ABCDE) 10 Min Non Synch SENY (GHIJK) 10 Min Non Synch SENY (GHIJK) 10 Min Non Synch West (ABCDE) 10 Min Non Synch West (ABCDE) 30 Min SENY (GHIJK) 30 Min SENY (GHIJK) 30 Min SENY (GHIJK)	5.01 5.01 4.94 4.94 4.94 4.92 4.92 4.92 4.92 9.34 1.53 1.53 1.06 0.06 0.06 0.00 0.00 0.00 0.00 0.00	5.38 5.38 5.25 5.25 5.25 5.20 5.20 5.20 5.20 8.19 0.59 0.59 0.26 0.00 0.00 0.00 0.00 0.00 0.00 0.00	5.04 5.04 4.84 4.88 4.88 4.84 4.84 4.84 8.05 0.71 0.71 0.08 0.17 0.17 0.00 0.00 0.00 0.00 7.15 0.20 1.73 1.73 0.48 0.22 0.22 0.00 0.00 0.00 0.00 0.00 0.0	April 6.31 6.31 5.60 5.80 5.80 5.58 5.58 5.58 7.93 1.81 1.81 0.95 0.14 0.14 0.14 0.14 0.14 0.14 0.14 0.14	May 4.93 4.93 4.77 4.83 4.83 4.68 4.67 4.67 6.11 0.43 0.43 0.23 0.05 0.05 0.04 0.04 0.04 0.04 5.43 0.25 1.19 1.19 0.79 0.06 0.06 0.03 0.03 0.03 0.03	June 4.62 4.62 4.52 4.36 4.36 4.32 4.32 4.32 4.32 7.00 0.49 0.46 0.24 0.05 0.02 0.02 0.02 0.02 0.02 0.02 0.02	July 6.41 6.41 5.78 6.34 6.34 5.72 5.70 5.70 5.70 8.19 2.79 2.77 1.72 1.89 1.87 1.18 0.94 0.93 0.93 7.51 0.23 4.73 4.72 2.51 3.49 3.48 1.65 0.98 0.97 0.97	7.12 7.12 6.20 7.07 7.07 6.15 6.15 6.15 8.61 7.26 6.88 4.80 6.06 5.67 3.80 3.65 3.27 3.27 10.25 0.24 8.04 7.68 4.72 6.70 6.34 3.56 3.48 3.12 3.12	5.57 5.57 5.57 5.14 5.52 5.52 5.10 5.10 5.10 7.00 0.61 0.61 0.30 0.21 0.21 0.16 0.15 0.15 5.52 0.24 1.59 1.59 0.90 0.59 0.21 0.21 0.21 0.21 0.21 0.21	5.37 5.37 4.89 5.09 5.09 4.82 4.82 4.82 4.82 4.82 8.57 0.99 0.99 0.09 0.09 0.08 0.08 0.08 0.08 0.08 1.96 1.96 1.16 0.18 0.11 0.11 0.11	4.83 4.83 4.50 4.43 4.43 4.39 4.39 4.39 7.77 1.05 1.05 0.82 0.00 0.00 0.00 0.00 0.00 0.00 0.00	4.89 4.89 4.73 4.49 4.43 4.43 4.43 4.43 13.80 1.92 1.92 1.14 0.00 0.00 0.00 0.00 0.00 0.00 0.00

NYISO In City Energy Mitigation - AMP (NYC Zone) 2017 - 2018 Percentage of committed unit-hours mitigated

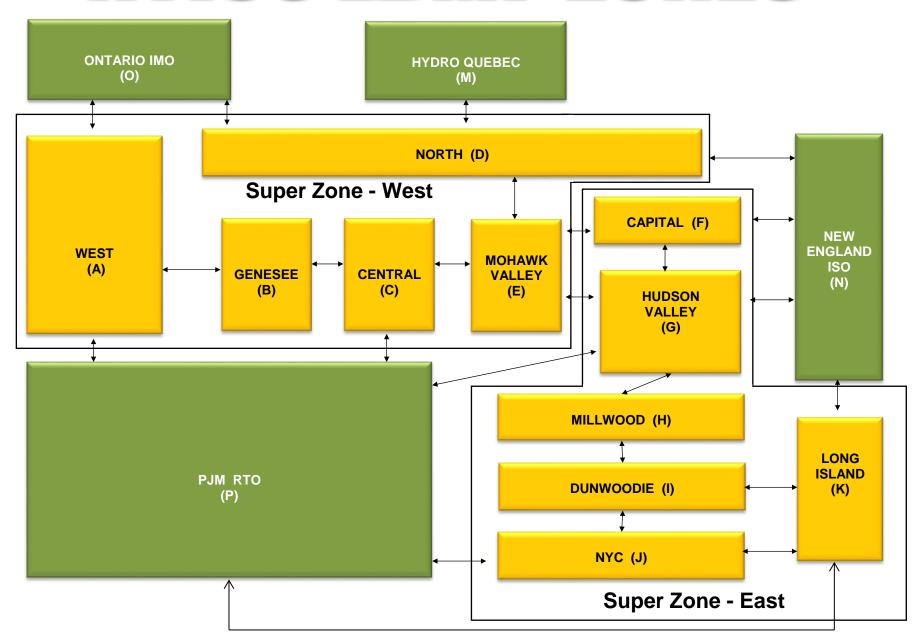








NYISO LBMP ZONES



Market Mitigation and Analysis Prepared: 10/5/2018 2:53 PM

Billing Codes for Chart C

Chart - C Category Name	Billing Code	Billing Category Name
Bid Production Cost Guarantee Balancing	81203	Balancing NYISO Bid Production Cost Guarantee - Internal Units
Bid Production Cost Guarantee Balancing	81204	Balancing NYISO Bid Production Cost Guarantee - External Units
Bid Production Cost Guarantee Balancing	81205	Balancing NYISO Bid Production Cost Guarantee Expenditure due to Curtailed Imports
Bid Production Cost Guarantee Balancing	81208	Balancing NYISO Bid Production Cost Guarantee - Internal Units
Bid Production Cost Guarantee Balancing	81209	Balancing NYISO Bid Production Cost Guarantee - External Units
Bid Production Cost Guarantee Balancing	81213	Balancing NYISO Bid Production Cost Guarantee Expenditure due to Curtailed Imports
Bid Production Cost Guarantee DAM	81201	DAM NYISO Bid Production Cost Guarantee - Internal Units
Bid Production Cost Guarantee DAM	84001	EDRP/SCR Demand Response - Local
Bid Production Cost Guarantee DAM	84101	EDRP/SCR Demand Response - NYISO Wide
Bid Production Cost Guarantee DAM	81401	DAM Price Responsive Load Program
Bid Production Cost Guarantee DAM	81202	DAM NYISO Bid Production Cost Guarantee - External Units
Bid Production Cost Guarantee DAM	81206	DAM NYISO Bid Production Cost Guarantee - Internal Units
Bid Production Cost Guarantee DAM	81207	DAM NYISO Bid Production Cost Guarantee - External Units
Bid Production Cost Guarantee DAM Virtual	81501	DAM Virtual Bid Production Cost Guarantee
DAM Contract Balancing	81315	DAM Contract Balancing
DAM Contract Balancing	81317	DAM Contract Balancing
Local Reliability Balancing	81002	Balancing Local Reliability Bid Production Cost Guarantee
Local Reliability Balancing	83901	Margin Restoration (MOB) Revenue
Local Reliability DAM	81001	DAM Local Reliability Bid Production Cost Guarantee
NYISO Cost of Operations	80901	NYISO Cost Of Operations
NYISO Cost of Operations	80902	NYISO Cost Of Operations
NYISO Cost of Operations	83501	NYISO Cost Of Operations
NYISO Cost of Operations	83502	NYISO Cost Of Operations
Residuals Balancing	81302	Balancing Market Energy Residual
Residuals Balancing	81304	Balancing Market Loss Residual
Residuals Balancing	81305	Balancing Market Congestion Balancing
Residuals Balancing	81306	Emergency Energy Purchases
Residuals Balancing	81307	Emergency Energy Sales
Residuals Balancing	81309	Balancing Market Energy Residual
Residuals Balancing	81311	Balancing Market Loss Residual
Residuals Balancing	81312	Balancing Market Congestion Balancing
Residuals Balancing	81313	Emergency Energy Purchases
Residuals Balancing	81314	Emergency Energy Sales
Residuals DAM	81301	Day Ahead Market Energy Residual
Residuals DAM	81303	Day Ahead Market Loss Residual
Residuals DAM	81308	Day Ahead Market Energy Residual
Residuals DAM	81310	Day Ahead Market Loss Residual

Market Mitigation and Analysis Prepared: 10/5/2018 2:53 PM

The Mission of the New York Independent System Operator is to:

- Serve the public interest and
- Provide benefit to stakeholders by
 - Maintaining and enhancing regional reliability
 - Operating open, fair and competitive wholesale electricity markets
 - Planning the power system for the future
 - Providing factual information to policy makers, stakeholders and investors in the power system



www.nyiso.com

